# **Public Document Pack**



# **Audit and Governance Committee**

Date: Monday, 13 January 2025

**Time:** 6.30 pm

Venue: Council Chamber, County Hall, Dorchester, DT1 1XJ

Members (Quorum: 3)

Gary Suttle (Chair), Spencer Flower (Vice-Chair), Belinda Bawden, Matt Bell, Neil Eysenck, Jill Haynes, Alex Fuhrmann, Andrew Parry and Andy Todd

**Co-opted Members**: R Ong and S Roach.

Chief Executive: Matt Prosser, County Hall, Dorchester, Dorset DT1 1XJ

For more information about this agenda please contact Democratic Services Meeting Contact john.miles@dorsetcouncil.gov.uk

Members of the public are welcome to attend this meeting, apart from any items listed in the exempt part of this agenda.

For easy access to all the council's committee agendas and minutes download the free public app called Modern.Gov for use on any iPad, Android, and Windows tablet. Once downloaded select Dorset Council.

# **Agenda**

Item Pages

# 1. APOLOGIES

To receive any apologies for absence.

# 2. MINUTES

To confirm the minutes of the meeting held on 9th December 2024.

# 3. DECLARATIONS OF INTEREST

To disclose any pecuniary, other registrable or non-registrable interest as set out in the adopted Code of Conduct. In making their decision councillors are asked to state the agenda item, the nature of the interest and any action they propose to take as part of their declaration.

If required, further advice should be sought from the Monitoring Officer in advance of the meeting.

# 4. PUBLIC PARTICIPATION

Representatives of town or parish councils and members of the public who live, work, or represent an organisation within the Dorset Council area are welcome to submit either 1 question or 1 statement for each meeting. You are welcome to attend the meeting in person or via MS Teams to read out your question and to receive the response. If you submit a statement for the committee this will be circulated to all members of the committee in advance of the meeting as a supplement to the agenda and appended to the minutes for the formal record but will not be read out at the meeting. The first 8 questions and the first 8 statements received from members of the public or organisations for each meeting will be accepted on a first come first served basis in accordance with the deadline set out below.

All submissions must be emailed in full to john.miles@dorsetcouncil.gov.uk by 8.30 am on 8<sup>th</sup> January 2025.

When submitting your question or statement please note that:

- You can submit 1 question or 1 statement.
- A question may include a short pre-amble to set the context.
- It must be a single question and any sub-divided questions will not be permitted.
- Each question will consist of no more than 450 words, and you will be given up to 3 minutes to present your question.
- When submitting a question please indicate who the question is for (e.g., the name of the committee or Portfolio Holder)
- Include your name, address, and contact details. Only your name will be published but we may need your other details to contact you about your question or statement in advance of the meeting.
- Questions and statements received in line with the council's rules for public participation will be published as a supplement to the agenda.
- All questions, statements and responses will be published in full within the minutes of the meeting.

# 5. MINUTES OF THE AUDIT & GOVERNANCE SUB-COMMITTEE

To note the minutes of the Audit & Governance Hearing Subcommittee (if any meetings have been held).

No Meetings Held.

# 6. RISK MANAGEMENT UPDATE

To receive a report by Chris Swain, Risk Reporting Officer.

5 - 16

7.	SEPTEMBER (PERIOD 6) FINANCIAL MANAGEMENT REPORT 2024/25	17 - 142
	To receive a report by Sean Cremer, Corporate Director Finance and Commercial.	
8.	INFORMATION GOVERNANCE - UPDATE	143 - 154
	To receive a report by Marc Eyre, Service Manager for Assurance.	154
9.	CORPORATE COMPLAINTS AND MANAGING CUSTOMER BEHAVIOUR	155 - 180
	To receive a report by Marc Eyre, Service Manager for Assurance.	
10.	UPDATE ON OUR FUTURE COUNCIL WORK	
	To receive an update by Aidan Dunn, Executive Director Corporate Development.	
11.	REPORT OF INTERNAL AUDIT ACTIVITY - PROGRESS REPORT 2024/25 - JANUARY 2025	181 - 196
	To receive a report by Angie Hooper, SWAP.	
12.	WORK PROGRAMME	197 -
	To consider the work programme for the Committee.	198
13.	URGENT ITEMS	
	To consider any items of business which the Chairman has had prior notification and considers to be urgent pursuant to section 100B (4) b) of the Local Government Act 1972. The reason for the urgency shall be recorded in the minutes.	
14.	Exempt Business	199 - 202
	To move the exclusion of the press and the public for the following item in view of the likely disclosure of exempt information within the meaning of paragraph 3 of schedule 12 A to the Local Government Act 1972 (as amended).	202
	The public and the press will be asked to leave the meeting whilst the item of business is considered.	

Appendix B – Estates Income and Debt Management Follow Up.



# Public Document Pack Agenda Item 2



# **AUDIT AND GOVERNANCE COMMITTEE**

# MINUTES OF MEETING HELD ON MONDAY 9 DECEMBER 2024

Present: Cllrs Gary Suttle (Chair), Spencer Flower (Vice-Chair), Matt Bell,

Neil Eysenck, Andrew Parry and Andy Todd.

Co-opted Member: R Ong and S Roach

Also Present: Cllrs Clifford, Biggs, Bartlett and Ireland

# Officers present (for all or part of the meeting):

Susan Dallison (Democratic Services Team Leader), Aidan Dunn (Executive Director - Corporate Development S151), Richard Ironside (Senior Accountant), Heather Lappin (Head of Strategic Finance), Jonathan Mair (Director of Legal and Democratic and Monitoring Officer), John Miles (Democratic Services Officer), Sally White (Assistant Director SWAP), David Wilkes (Service Manager for Treasury and Investments) and Grace Evans (Head of Legal Services and Deputy Monitoring Officer), Ian Howse (Deloitte)

# Officers present remotely (for all or part of the meeting):

Sean Cremer (Corporate Director for Finance and Commercial) and Angela Hooper (Principal Auditor SWAP)

# 45. Apologies

Apologies for absence were received from Cllrs Belinda Bawden, Alex Furhmann, and Jill Haynes.

### 46. Minutes

The minutes of the meeting held on 23<sup>rd</sup> September 2024 were confirmed and signed.

# 47. Declarations of Interest

No declarations of disclosable pecuniary interests were made at the meeting.

# 48. **Public Participation**

No Public Participation.

# 49. Minutes of the Audit & Governance Sub-committee

No Meetings Held.

# 50. Treasury Management Mid-Year Review 2024/25

Cllr Clifford introduced the report by explaining that this was a half term report, and it was interesting to see some of the balancing act that went on in treasury management. He informed that interest rates had been falling but not as fast as predicted which had positive and negative impacts for Dorset Council. A reduced interest rate helped fund the Council's Capital Program but at the same time it meant lower returns on cash investments.

The Service Manager Treasury and Investments introduced the report. Treasury management activity had been heavily impacted by the wider world. The biggest external factors were interest rates. Inflation had come back towards the Bank of England's target this financial year and subsequently there had been cuts to the base rate but not as many cuts as were anticipated this time last year. The bank rate is very important for treasury activities because the returns that the Council receives on its cash balances tend to follow this closely. Shorter term borrowing rates were closely linked to the bank rate as well. The interest rates on longer term borrowing were not as closely linked to the bank rate but were more closely aligned to the interest rates that central government could borrow at which had also held up higher than expected.

He covered Section 4 of the report, the local context- Table 1 Balance Sheet Summary and gave an explanation to the numbers and how these interlinked with each other. The Capital Financing Requirement (CFR) was expected to increase from just under £390 million at the beginning of the year to £450 million by the end of the financial year. An increase of £60 million which was £30 million more than the expected increase when the budget was agreed in February 2024 due to slippage in the delivery of the Capital Program being more than predicted when the budget was agreed. External borrowing was forecast to be £325 million at year end compared to £225 million at the beginning of the year, an increase of £100 million over the year. When the budget was agreed external borrowing was expected to be £313 million at year end, therefore officers were now forecasting an increase of £12 million since the budget was agreed. It was expected that there would be less reserves by the end of the financial year than the Council had at the start of the financial year which meant there were less 'balance sheet resources' available to offset external borrowing with internal borrowing. He went through Section 6 of the report- Treasury Performance. There was improvement in the figures as for local authority's cash flows were quite heavily weighted to the first 6-9 months of the year which meant the Council had benefitted from higher than expected returns on its investment balances.

In response to questions about the Capital Program and slippage, the Executive Director Corporate Development explained that progress against the Capital Program was reported on a quarterly basis to Cabinet and monitored monthly by officers.

Noted.

# 51. Councillor Code of Conduct and Complaint Process

Cllr Flower introduced the report, and Councillors had last adopted a councillor complaint process on 15<sup>th</sup> April 2021. He explained that back in July 2024 the Committee decided to review the new draft process for dealing with complaints against Councillors. A task and finish group had been set up to look into the detail and the work went really well. A number of good comments were made by colleagues across the chamber which the Deputy Monitoring Officer had taken into account. Cllr Flower referenced the track changes on Pg 37 of the report that showed all the changes that had been incorporated since the July 2024 draft version.

# **Recommendation to Full Council**

The Committee recommend that Council adopt the new Councillor Complaint Process.

# Reason for Decision

To support councillors in maintaining high standards of conduct and to ensure a proportionate and clear approach to the assessment and hearing of complaints against councillors.

# 52. Update on Our Future Council Work

The Executive Director Corporate Development recapped the Our Future Council Work for the Committee. He explained that the Our Future Council Work looked at how to run the Council more cost effectively whilst improving the services for our residents. Cabinet two weeks ago received an outlined business case, and a full business case was being developed. The principle of the full business case was going to an Overview and Scrutiny Committee on the 9<sup>th</sup> January 2025. Which would form a part of the pre-budget deliberations at Place and Resources Scrutiny Committee on the 17<sup>th</sup> January 2025 and formerly going to Cabinet as a full business case on 28<sup>th</sup> January 2025.

# 53. Work Programme

No comments were made.

# 54. Urgent items

The following items of business were considered by the Chairman as urgent pursuant to section 100B (4) b) of the Local Government Act 1972. The item was considered to be urgent because (the backstop introduced by the Accounts and Audit (amendment) Regulations 2024 meant that the business needed to be completed by 13 December 2024, and this limited the time available to issue papers for the meeting).

# 55. ISA 260 2021/22 - Dorset Council and Dorset Pension Fund

The Executive Director Corporate Development introduced the report and set the scene. He explained that accounts were published and audited to ensure the transparency and accountability for public money and how it was spent on public services and to build up public confidence. In recent years there had been a growing back log of unaudited accounts. For example, for the financial year 2022/23 just 1% of Councils and national bodies published their audited accounts on time. The Government had got together with key local audit partners to tackle the backlog and set statutory backlog dates of 13<sup>th</sup> December for the publication of audited accounts for financial years 2022/23. There had also been Further backstops for the 2023-24 accounts which were later in the year. The Government plan was for auditors to focus on more updated accounts and to clear the backlog and bring the Committee up to date.

lan Howse informed that the 2021/22 accounts both for the Council and the Pension Fund, would be issued with an unmodified opinion. The 2022/23 accounts of both the council and pension fund would be disclaimed due to insufficient time due to the backstop date. Those opinions would say that Deloitte were unable to give an opinion due to the lack of time to complete. In terms of the 21/22 audit, the audit plan set out the significant risks which were completeness and accuracy of the accrued expenditure and the capitalisation of infrastructure assets under construction. There were complex assumptions made around property valuations and the accounting around those property valuations. Finally, the valuation of the pension scheme liability. Some misstatements had been identified in terms of capitalisation but nothing material and some misstatements over accruals. There were some issues coming out of the audit that stood uncorrected, and he requested that the committee asked management to correct auditing standards. These were not material and if not corrected these would not impact on the opinion of the 2021/22 accounts. There was a significant adjustment in relation to Colefox school which was an academy school. There was one disclosure misstatement.

Proposed by Cllr Suttle, seconded by Cllr Flower.

# **Decision:**

- 1. The Committee noted the content of the Auditor's ISA260 Reports
- **1.1Dorset Council 2021/22**
- 1.2 Dorset Pension Fund 2021/22
- 2. The Committee agreed the content of the letters of management representation, and to delegate authority to the s151 Chief Financial Officer (in consultation with the Chair of the Audit and Governance Committee or the Chair of the Pension Fund Committee as appropriate) subject to any further changes as required by external auditors Deloitte LLP.
- 1.1Dorset Council 2021/22

### 1.2 Dorset Pension Fund 2021/22

3. The Committee agreed the audited financial statements for the period ending 31 March 2022 for Dorset Council (including Dorset Pension Fund accounts), and to delegate authority to the s151 Chief Financial Officer (in consultation with the Chair of the Audit and Governance Committee or the Chair of the Pension Fund Committee as appropriate) to approve the accounts subject to any further changes as required by external auditors Deloitte LLP.

# Reason for Decision

As part of the national backstop stop deadline of the 13th of December 2024 for the completion of the 2021/22 audit, the committee are asked to approve the recommendations which provide an unmodified opinion on the financial statements for 2021/22.

# 56. ISA 260 2022/23 - Dorset Council and Dorset Pension Fund

lan Howse introduced the report. There were no significant issues in relation to the draft accounts to be published alongside the disclaimer opinion. There were no issues identified regarding value for money and no weaknesses in arrangements, however work was still ongoing and would be reported to the next Committee. Nothing material had come about for the Pension Fund and there were a number of disclosure points brought forward from 21/22.

Proposed by Cllr Suttle, seconded by Cllr Flower.

### **Decision:**

- 1. The Committee noted the content of the Auditor's ISA260 reports:
- 1.1 Dorset Council 2022/23
- 1.2 Dorset Pension Fund 2022/23
- 2. The Committee noted the content of the Auditor's opinions:
- 2.1 Dorset Council 2022/23
- 2.2 Dorset Pension Fund 2022/23 (financial statements)
- 2.3 Dorset Pension Fund 2022/23 (consistency with Pension Fund Annual Report)
- 3. The Committee agreed the content of the letters of management representation, and delegate authority to the s151 Chief Financial Officer (in consultation with the Chair of the Audit and Governance Committee or the Chair of the Pension Fund Committee as appropriate) subject to any further changes as required by external auditors Deloitte LLP.
- 1.1 Dorset Council 2022/23
- 1.2 Dorset Pension Fund 2022/23

4. The Committee agreed the financial statements for the year ending 31 March 2023 for both Dorset Council (including Dorset Pension Fund accounts), and delegate authority to the s151 Chief Financial Officer (in consultation with the Chair of the Audit and Governance Committee or the Chair of the Pension Fund Committee as appropriate) to approve the accounts subject to any further changes as required by external auditors Deloitte LLP.

# Reason for Decision

As part of the national backstop stop deadline of the 13th of December 2024 for the completion of the 2022/23 audit, the committee are asked to approve the recommendations which provide a disclaimer of opinion on the financial statements for 2022/23.

# 57. Exempt Business

There was no exempt business.

<b>Duration of meeting</b> : 6.30 - 7.38 pm	
Chairman	

# Audit and Governance Committee 13 January 2025 Risk Management Update

# For Review and Consultation

# **Cabinet Member and Portfolio:**

Cllr N Ireland, Leader of the Council, Climate, Performance and Safeguarding

# **Executive Director:**

A Dunn, Executive Director, Corporate Development

Report Author: Chris Swain

Job Title: Risk Management & Reporting Officer

Tel: 01305 228691

Email: chris.swain@dorsetcouncil.gov.uk

Report Status: Public

Brief Summary: The continual development and promotion of risk management is integral to strong performance, business continuity, compliance and delivering strong outcomes for the residents of Dorset. Strong risk management with a clear understanding and governance of strategic and operational risks will ensure that Dorset Council remains well placed to demonstrate that objective and informed decisions are being taken. The senior leadership team (SLT) owns strategic risk management, with an agreed risk management framework and policy statement both of which set out the council's commitment. The focus of this report is to provide an overview of the highest-level risks identified within the corporate risk register, as well as provide an overview of the processes and work that has been implemented to drive enhancements in risk management since Audit and Governance Committee on the 23 September 2024.

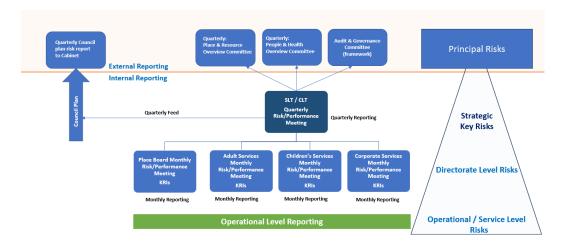
**Recommendation**: The Audit and Governance Committee note the key risks identified in the risk registers, with escalation to scrutiny committees where appropriate.

**Reason for Recommendation**: To ensure that the council's risk management methodologies remain current, proportionate, and effective in enabling informed decisions based on identified risks to be made.

# 1. Report

- 1.1 Both the People and Health Scrutiny Committee and Place and Resources Scrutiny Committee consider the detail of individual risks. The role of Audit and Governance Committee is to satisfy itself over the adequacy of the risk management framework.
- 1.2 Dorset Council's "Principal Risks" have been confirmed, following approval of the new Council Plan and can be viewed via the following link: https://www.dorsetcouncil.gov.uk/w/strategic-risk-management

This set of Principal Risks will form the top tier of classification for all other risks to filter underneath as subsets. The intention is they will enable the organisation to be informed and act on cross enterprise risks, and therefore, enhance the delivery of its objectives.



- 1.3 Following approval of the organisation's Principal Risks, work is underway to provide an associated Risk Appetite Statement for Dorset Council. This will work in tandem with the Principal Risks, providing a high-level strategic steer as to the amount of risk that the organisation is willing to take in the pursuit of its objectives.
- 1.4 Business Intelligence & Performance has recently been restructured to create a new Strategy service, which incorporates Risk under a broader Strategic Performance, Intelligence and Risk team. The new service has been realigned to provide Dorset Council with the strategically focussed capacity to inform, influence and drive change in the organisation. The new service is taking steps to orient its reporting frameworks to improve the delivery of performance, intelligence and risk information to Dorset Council's strategic stakeholders.

- 1.5 The Risk Management & Reporting Officer has completed workshops with both the Children's Services Extended Leadership Team and Digital Place Service to share best practice. Engagement continues with risk owners in Children's Services to review and improve the articulation of their entries on the corporate risk register.
- 1.6 A minor change has been made to the Risk Scoring Matrix under likelihood, where "Certain" has been amended to "Almost Certain". This small change represents that the Risk Register is for the entry of risks, which are defined by their varying degree of uncertainty. This is as opposed to an issue, which is something that is certain and requires immediate attention. Work is underway to update all material with the revised terminology.
- 1.7 Overall Dorset Council corporate risk register compliance in a rolling 12 months since January 2024 as per published Audit and Governance Committee papers:

Month	January	April	July	September	January
	2024	2024	2024	2024	2025
Overall Compliance	41%	90%	92%	100%	100%

# 2. Financial Implications

There are no budget implications specifically, however unmanaged risks could pose a threat to the Council's financial stability. Identified risk controls could also have direct budget implications, each of which must be considered according to a cost/benefit analysis prior to implementation.

# 3. Natural Environment, Climate & Ecology Implications

The corporate risk register identifies several climate related risks, but there are no specific environmental risks to consider related to this report.

# 4. Well-being and Health Implications

Health, safety, and wellbeing is identified as one of our corporate risk themes.

# 5. Other Implications

None.

# 6. Risk Assessment

HAVING CONSIDERED: the risks associated with this decision; the level of risk has been identified as:

Current Risk: N/A

Residual Risk: N/A

This is a report detailing the risks faced by Dorset Council and therefore does not have a rating to consider in relation to a decision. Appendix A provides an update on those Very High risks that are currently identified within the Council's risk register and would have a very high level of impact attached to them.

# 7. Equalities Impact Assessment

There are none specifically, however the risk register itself identifies several equality related risks.

# 8. Appendices

Appendix A - Summary of Very High Risks

# 9. Background Papers

None.

# 10. Report Sign Off

This report has been through the internal report clearance process and has been signed off by the Director for Legal and Democratic (Monitoring Officer), the Executive Director for Corporate Development (Section 151 Officer) and the appropriate Portfolio Holder(s)

# Audit and Governance Committee

# 13 January 2025



Risk Management Exception - Quarterly Update Report

**Very High Risks** 

As of 09 December 2024

	Catastrophic	5	10	15	20	25		
	Major	4	8	12	16	20		
Impact	Moderate	3	6	9	12	15		
	Slight	2	4	6	8	10		
	Limited	1	2	3	4	5		
		Very Unlikely	Unlikely	Possible	Likely	Almost Certain		
		Likelihood						

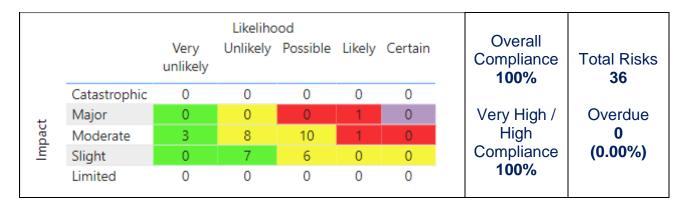
Assessing Li	ikelihood	
In assessing	likelihood, th	e following 1 to 5 scoring system is to be followed:
	Almost	Reasonable to expect that the event <b>WILL</b> happen, reoccur, possibly
	Certain	or frequently.
	Score 5	
	Likely	Event is <b>MORE THAN LIKELY</b> to occur. Will probably happen or
	Score 4	reoccur but is not a persisting issue.
Likelihood	Possible	LITTLE LIKELIHOOD of event occurring. It might happen or reoccur
	Score 3	occasionally.
	Unlikely	Event <b>NOT EXPECTED</b> . Do not expect it to happen or reoccur, but it is
	Score 2	possible that it might do so.
	Very Unlikely	<b>EXCEPTIONAL EVENT</b> . This will probably never happen or reoccur.
	Score 1	

Assessing	•	
In assessi	ing impact, the follo	owing 1 to 5 scoring system is to be followed:
	Catastrophic Score 5	Multiple deaths of employees or those in the Council's care. Inability to function effectively, Council-wide. Will lead to resignation of Chief Executive and/or Leader. Corporate Manslaughter charges. Service delivery must be taken over by Central Government. Front page news story in National Press. Financial loss over £10m.
	Major	Suspicious death in Council's care.
	Score 4	<b>Major disruption</b> to Council's critical services for more than 48 hours.
		Noticeable impact achieving strategic objectives.
		Will lead to resignation of Senior Officers and/or Cabinet
		Member.
Impact		Adverse coverage in National press/Front Page news locally. Financial loss £5m-£10m.
	Moderate	<b>Serious injury</b> to employees or those in the Council's care.
	Score 3	<b>Disruption to one critical Council service</b> for more than 48 hours.
		Will lead to <b>resignation of Head of Service</b> / Project Manager. Adverse Coverage in <b>local press.</b>
		Financial loss £1m-£5m.
	Slight	Minor injury to employees or those in the Council's care.
	Score2	Manageable disruption to services.
		<b>Disciplinary action</b> against employee. Financial <b>loss £100k-£1m.</b>
	Limited	Day-to-day operational problems.
	Score 1	Financial loss less than £100k.

# Overall Risk Summary – 09 December 2024

		Very unlikely	Likeliho Unlikely	ood Possible	Likely	Certain	Overall Compliance Total Risks	3
	Catastrophic	1	2	4	3	0		
4	Major	3	38	12	10	0	Very High / Overdue	
Impact	Moderate	10	62	83	5	1	High 0	
<u>E</u>	Slight	4	80	31	9	4	Compliance (0.00%)	
	Limited	4	3	4	0	0	100%	

# **Adults and Housing**



Adults and Housing - Very High: None

# Children's Services

		Very unlikely	Likeliho Unlikely	ood Possible	Likely	Certain		Overall Compliance 100%	Total Risks
	Catastrophic	0	1	0	1	0		10070	
	Major	0	1	4	1	0		Very High / High	Overdue <b>0</b>
Impact	Moderate	0	2	4	2	0			
Ē	Slight	0	5	2	3	0		Compliance	(0.00%)
	Limited	1	0	0	0	0		100%	

# Children's Services - Very High:

1. Instability in the High Needs Block budget may create an increased deficit in the Dedicated Schools Grant (DSG) resulting in a deficit in Dorset Councils financial position.

# **Corporate Development**

		Very unlikely	Likeliho Unlikely		Likely	Certain		Overall Compliance <b>100</b> %	Total Risks
	Catastrophic	0	0	0	2	0		10070	
4	Major	0	12	5	3	0		Very High / High Compliance 100%	Overdue 0 (0.00%)
Impact	Moderate	0	13	19	0	1			
<u>=</u>	Slight	1	39	9	3	0			
	Limited	2	1	0	0	0			

# **Corporate Development - Very High:**

- 1. A successful cyber-attack to IT systems causes loss of service or data.
- 2. There is a business continuity risk from delayed ICT recovery after a disruption such as a power failure.

# **Legal and Democratic**

		Very unlikely	Likeliho Unlikely	od Possible	Likely	Certain	Overall Compliance 100%	Total Risks 44
	Catastrophic	1	0	0	0	0		
	Major	1	8	2	0	0	Very High /	Overdue
Impact	Moderate	2	7	12	2	0	High	0
<u>=</u>	Slight	0	8	1	0	0	Compliance	(0.00%)
	Limited	0	0	0	0	0	100%	

Legal and Democratic - Very High: None

**Place** 

		Very unlikely	Likeliho Unlikely	od Possible	Likely	Certain		Overall Compliance <b>100</b> %	Total Risk
	Catastrophic	0	1	4	0	0		10070	
	Major	2	17	1	5	0		Very High / High Compliance	Overdue 0 (0.00%)
Impact	Moderate	5	32	37	0	0			
Ĕ	Slight	3	21	10	2	3			
	Limited	1	2	4	0	0		100%	

Place - Very High: None

**Public Health** 

		Very unlikely	Likeliho Unlikely	ood Possible	Likely	Certain	Overall Compliance 100%	Total Risk 6
	Catastrophic	0	0	0	0	0	10070	•
+	Major	0	0	0	0	0	Very High /	Overdue
Impact	Moderate	0	0	1	0	0	High	0
Ξ	Slight	0	0	3	1	1	Compliance	(0.00%)
	Limited	0	0	0	0	0	100%	,

Public Health - Very High: None



# Audit and Governance Committee 13 January 2025

# September (Period 6) financial management report 2024/25

# For Decision

# Portfolio Holder:

Cllr S Clifford, Finance & Capital Strategy

# Local Councillor(s):

ΑII

# **Executive Director:**

A Dunn, Executive Director, Corporate Development

Report Author: Sean Cremer

Job Title: Corporate Director, Finance and Commercial

Tel: 01305 228685

Email: sean.cremer@dorsetcouncil.gov.uk

Report Status: Public

# **Brief Summary:**

Following presentation to Cabinet on 19<sup>th</sup> November 2024, this report comes to Cabinet with information about the Council's forecast financial performance for the full 2024/25 financial year. The forecasts are based on data as at 30<sup>th</sup> September 2024 (Quarter 2).

# Recommendation:

Audit & Governance is asked to:

- 1. note SLT's forecast of the full year's outturn for the Council, made at the end of September 2024 including progress of the transformational and efficiency savings incorporated into the budget;
- note the capital programme for 2024/25;

# Reason for Recommendation:

Review of the organisation's performance against budget is a key aspect of this Committee's role.

# **Cabinet**

# **19 November 2024**

# September 2024 (Period 6) financial management report 2024/25

# **Portfolio Holder:**

Cllr S Clifford, Finance & Capital Strategy

# Local Councillor(s):

ΑII

### **Executive Director:**

A Dunn, Executive Director, Corporate Development

Report Author: Sean Cremer

Job Title: Corporate Director, Finance and Commercial

Tel: 01305 228685

Email: sean.cremer@dorsetcouncil.gov.uk

Report Status: Public

# **Brief Summary:**

This report comes to Cabinet with information about the Council's forecast financial performance for the full 2024/25 financial year. The forecasts are based on data as at 30<sup>th</sup> September 2024 (Quarter 2).

### Recommendation:

Cabinet is asked to:

- note SLT's forecast of the full year's outturn for the Council, made at the end of September 2024 including progress of the transformational and efficiency savings incorporated into the budget;
- note the capital programme for 2024/25;
- 3. approve the capital spend of £3.45m against Sewerage Treatment Services Improvement Works as agreed by CSAMG on 7 October 2024.
- 4. approve additional capital spend of £2.8m for Weymouth Harbour Walls F&G of which £1.3m to be funded from Dorset Council resources and £1.48m from Harbour reserves (subject to harbour advisory committee). A detailed breakdown is shown in the appendix which brings total project spend to £13.8m.

- 5. approve additional capital spend of £1.0m for Foster and Kinship Carers Adaptations Capital Fund.
- 6. reallocate the budget of £160k from Parkdean improvement works to Greenhill.
- 7. to continue procurement to deliver Urgent and Emergency Care (UEC)
  Transformation programme part 2 with an expected value of £9m, of which
  Dorset Council is committing to up to £1.5m with a further step of making any
  contract award and finalising the partnership agreement with NHS partners
  should be delegated to the relevant Cabinet portfolio holder for Adults, Cllr
  Robinson, after consultation with the relevant Executive Director, Jonathan
  Price, Cabinet portfolio holder for Finance and Capital Strategy, Cllr Clifford
  and Executive Director for Corporate Development (s151 officer), Aidan
  Dunn.

# Reason for Recommendation:

The Council provides a mix of statutory and discretionary services to communities across Dorset and is legally required to set a balanced budget every year, and so must deliver services within the resources made available through the revenue and capital budgets for 2024/25. This report summarises the Council's forecast financial performance for the year at the end of September 2024.

The operating environment for Local Authorities across the UK remains challenging given the ongoing and sustained impact through the recovery phase of the pandemic, as well as international conflict driving inflation. These external factors are bringing pressure to bear through increased demand, rising costs and complexity, in addition to reducing funding. As a result, effective control and monitoring of activities and budgets has never been more important.

It is therefore essential to understand the developing financial performance and projected position this year. This ensures that resources are deployed to deliver the Council's services in line with the Council Plan's priorities, that the organisation remains in good financial health and that service delivery remains sustainable. The Council makes a significant contribution in supporting employment, training and economic prosperity, as well as being a provider and commissioner of critical public services. Balancing all of these strategic, and often, competing priorities is a responsibility which should not be taken lightly.

# 1. Financial Implications

Financial implications are covered within the body of this report.

# 2. Climate Implications

The Council's budget continues to fund action set out in the climate and ecological emergency action plan, including a £10m capital expenditure commitment over the term of the current MTFP.

# 3. Well-being and Health Implications

The Council has continued its focus on keeping people safe and well, particularly during the pandemic and also in managing the transition out of national restrictions.

The Council continues to play an essential role in distributing government grants to individuals, businesses and other qualifying groups during the year as well as delivering high-quality public services.

# 4. Other Implications

None specific.

# 5. Risk Assessment

Having considered the risks associated with this decision; the level of risk has been identified as:

Current Risk: High Residual Risk: High

Council finances are under extreme pressure. This report outlines pressure within the revenue budgets which, in the absence of mitigation, will be required to be funded from reserves. Reserves have reduced from 2023/24 to 2024/25 and will reduce further if required to meet the revenue overspend.

Looking ahead, further pressure on the Council's reserves comes from the cumulative deficit on the Dedicated Schools Grant (DSG), which could exceed available reserves if a solution is not identified before the statutory override ends in March 2026.

Early expectations are for a further national one-year funding settlement for 2025/26, which does not provide confidence that the underlying, systemic underfunding for Local Government service delivery will be addressed. As a result, it is expected that the local and national pressures the Council is facing in the current financial year can be expected to continue over the medium term.

Taking both the local and national operating environment into consideration, the S151 Officer, the Council's Chief Finance Officer, establishes the current risk assessment as *high* and that readers of the report should expect:

- i. the budget gap for next year (2025/26) should be expected to widen
- ii. delivering a balanced budget to require a reprioritisation of service delivery to ensure ongoing financial sustainability.

# 6. Equalities Impact Assessment

No specific equalities issues have emerged in drafting the Council's various reports on financial performance and position.

# 7. Appendices

Appendix A - Savings Plans Appendix B – Climate Wheel Appendix C

- Capital Project Approval Sewerage Treatment Services,
- Foster and Kinship Carers Adaptations, Weymouth Harbour Walls F&G,
- Capital reallocation of Parkdean improvement works to Greenhill

# 8. Background Papers

2023/24 draft outturn report 2024/25 budget strategy report

# 9. Budget Setting 2024/25 and context

- 9.1 2023/24 ended with an overspend of £15.9m in service budgets, offset by Central Finance adjustments of £14.9m, resulting in a net £1m overspend. Setting the budget for 2024/25 saw rebasing of the ongoing pressures within service budgets increasing by £39m, £23m of which was in the Place directorate.
- 9.2 Setting the budget for 2024/25 involved setting a strategic budget and MTFP against another one-year settlement from Government.
- 9.3 The Council's *budget requirement* is £376.7m and was funded from rural services delivery grant (£3.2m), new homes bonus (£0.9m), business rates (£64m), revenue support grant (£0.7m) and council tax (£307.9m). More detail is set out in the budget strategy report.
- 9.4 When setting the 2024/25 budget the Council approved a savings requirement from the Our Future Council programme of £8.6m, this figure is made up of an undelivered £0.5m from 2023/24 and a new £8.1m for 2024/25. The risk of non-delivery is underwritten by reserves.
- 9.5 The Council's budget is essentially fixed in cash terms at the start of each year and its ability to raise additional income is limited. There are national controls in place around council tax and business rates and ability to generate income from trading is relatively limited in the short-term as well, as potentially at odds with wider economic development ambitions.
- 9.6 There are also major national policy changes within our planning horizon such as work on education funding formulae. One piece of policy change that has been cancelled is the <a href="Introducing a cap on care costs">Introducing a cap on care costs</a> which had previously been due to come in for October 2023 but had been delayed for 2 years.
- 9.7 The 2024/25 pay award, which is negotiated nationally, was agreed in late October 2024 which will be back dated to take effect from 1<sup>st</sup> April 2024. This will be an increase of £1,290 (pro-rata for part-time employees) up to SCP 43, and an increase of 2.5% on all pay points from SCP 44. For the 2024/25 budget an increase of 5% was built in. At the time of writing this report, the impact is being analysed and further detail will be provided in the Quarter 3 report.

# 10. Overall projection

- 10.1 At the end of quarter 2 (September), the Council is forecasting an overspend of £13.2m, which represents 3.5% of the Council's budget requirement (£376.7m). £8.6m of this overspend had previously been anticipated as it relates to the Our Future Council transformation programme, for which a risk reserve has been established.
- 10.2 This level of overspend is of significant concern as it identifies unbudgeted service pressures of £12.6m, which can only be partially mitigated by Central Finance funding improvements of £8m.
- 10.3 The current forecast will require use of reserves to meet the overspend. In previous years there has been improvement at the later stages in the year, this has typically been due to 'central finance' mitigation, such as releasing the contingency or improvements to collection fund. As mentioned in the period 4 report, most of areas in Central Finance have already been deployed and are therefore unlikely to be available to mitigate any future pressures, or reduce the forecast overspend later in the year.
- 10.4 Section 15 of the report also outlines a number of forecasted uses of reserves. In the event that the £13.2m forecast improves, there remains an underlying reliance on reserves during 2024/25. To maintain appropriate level of reserves these will need to be replenished during the life of the current MTFP.
- 10.5 The directorate variances are summarised in the table below.

Directorate	Net Budget	Forecast Outturn	Forecast (Overspend)/ Underspend £'000		Movement from July (P4)
	£'000	£'000			£'000
People - Adults & Housing	153,171	160,985	(7,814)	(5.1%)	(3,952)
People - Children's	85,511	90,304	(4,793)	(5.6%)	(144)
Place	105,556	106,306	(750)	(0.7%)	639
Corporate Development	38,899	38,408	491	1.3%	461
Legal & Democratic Services	7,522	7,306	216	2.9%	31
Public Health	326	326	0	0.0%	0
Total Service Budgets	390,986	403,635	(12,649)	(3.2%)	(2,965)
Our Future Council savings	(8,622)	0	(8,622)	(100.0%)	0
General Funding	(29,805)	(30,102)	297	1.0%	(86)
Capital Financing	17,775	17,782	(7)	(0.0%)	0
Contingency	(2,319)	(7,089)	4,769	205.6%	(100)
Precepts/Levy	19,438	19,441	(3)	(0.0%)	1
Central Finance	(394,540)	(397,512)	2,972	0.8%	4
Whole Authority	(7,086)	6,155	(13,241)		(3,491)
Dedicated Schools Grant budgets	7,086	39,077	(31,991)		(2,136)

More detail on the specific directorates is set out in the following paragraphs.

# **Children's Services**

10.6 The Children's Services forecast is £90.304m compared with a net budget of £85.511m an overspend of £4.793m (5.6%).

People Services - Children	Net Budget	Forecast Outturn	Forecast (Overspend)/ Underspend £'000		Movement from July (P4)
	£'000	£'000			£'000
Quality Assurance	2,988	2,976	12	0.4%	(0)
Care & Protection	63,385	66,953	(3,568)	(5.6%)	(607)
Commissioning and Partnerships	4,141	5,378	(1,237)	(29.9%)	463
Director's Services	2,157	2,157	0	0.0%	0
Education and Learning	13,293	13,293	0	0.0%	0
DSG Recharges	(454)	(454)	0	0.0%	0
Total Directorate Budget	85,511	90,304	(4,793)	(5.6%)	(144)

# **Care & Protection**

- 10.7 Most of the overspend sits within Care and Protection, the social services side of the directorate, partially compensated through the Social Care grant, announced in the Local Government Settlement.
- 10.8 The support required to meet the needs of children who are disabled is forecast to overspend by £1m. This predominantly is for externally commissioned support packages, direct payments and short breaks. The cause is a mixture of inflation, increased complexity and the difficulty finding providers through the direct payment mechanism.
- 10.9 There is an overspend of £0.4m for supporting unaccompanied, asylumseeking children (UASC). Dorset is part of the National Transfer Scheme, accepting transfers of children into our care to provide crucial placements.
- 10.10 The National Transfer Scheme set a quota for all local authorities was adjusted in August 2023 to accommodate the equivalent of 0.1% of the local child population. This threshold could change again.
- 10.11 For Dorset, this represents 67 young people. We are currently looking after 53 young people and are responsible for 79 care leavers who were formerly asylum-seeking children which will increase to 99 by March 2025.

- 10.12 The National Transfer Scheme provides a degree of funding to support unaccompanied children, however this mainly covers the direct placement costs, so excludes costs such as interpreter fees, and social worker resource. The funding varies depending upon the number of unaccompanied children, the age of the child or young person and whether the child is part of the National Transfer Scheme.
- 10.13 Additional budget was allocated to support our accompanied children and young people during previous budget setting processes. The budget was allocated to fund a team to support our unaccompanied children and young people, and to fund interpretation costs.
- 10.14 The overspend position is driven by the number of unaccompanied young people over 18. Central government funding for this cohort reduces and is often not enough to fund placement costs.
- 10.15 Staying Put / Supported accommodation is forecast to overspend by £0.12m. This area supports young people to remain in fostering placements when they turn 18. There is central government support and it is not enough to compensate the full weekly cost for a young person in an Independent Foster Agency (IFA) placement.

# **Commissioning and Partnerships**

- 10.16 At the end of September, only one transformation saving is rated as red. This is the Birth to Settled Adulthood project. £0.581k of the target moved to Adults in September, reducing the Children's B2SA savings target from £1.55m to £0.969m. £1.3m of transformational savings are defined as amber and £3.3m are rated green. Section 12 contains more information on the progress of this activity.
- 10.17 The Children's Services Transformation Team monitor and review the progress of these projects monthly.

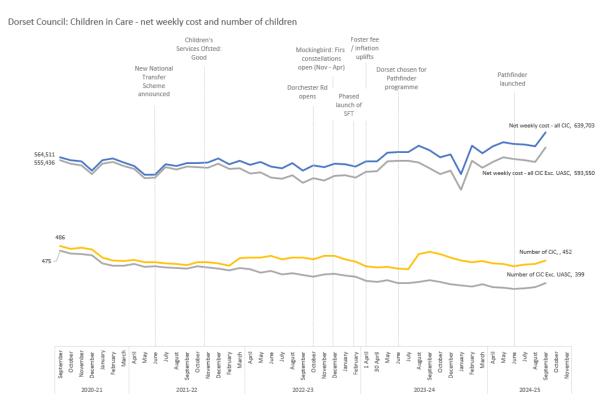
# **Families First for Children Pathfinder**

- 10.18 In June 2023, Dorset was announced as one of three authorities for the Families First for Children (FFC) Pathfinder, containing four workstreams. Dorset were awarded £4.9m from the DfE until March 2025 to help implement and test the four workstreams. At present, the full allocation is forecast to be received and utilised.
- 10.19 The <u>FFC pathfinder was announced in February 2023</u> as part of the government's children's social care implementation strategy, stable homes, built on love.

10.20 It responds to recommendations from the Independent review of children's social care, the Child Safeguarding Practice Review Panel report on child protection in England and the Competitions and Market Authority's market study of children's social care provision. The pathfinder will test delivery of key strategy commitments.

### Children in care

- 10.21 Dorset's efforts to rebalance the system with a focus on early support and prevention has seen a reduction in the number of Children in Care. However, Dorset are not immune to national pressures including inflation, marketplace and increasing complexity of need, resulting in a forecast overspend of £2.3m
- 10.22 Dorset's Children in Care population has reduced since September 2020 (by 16%), although August saw an increase in the number of children in care (Graph 1).



2020

- 10.23 The overall improvement since September 2020 is a result of a combination of planned and strategic activity, including the transformation programme, locality working, putting the child at the heart of decision making, investing in the No Wrong Door approach and strong commissioning, all delivered by a dedicated workforce.
- 10.24 This trend is not mirrored nationally, although Table 1 highlights Dorset is not immune to national pressures, including inflation a13% increase in net weekly cost despite the reduction in the number of external placements (Table 2).

	Sept 2020	Sept 2024	% Change
Net weekly cost - all CIC	564,511	639,703	13%
USAC £	9,075	46,153	409%
Net weekly cost - all CIC Exc. UASC	555,436	593,550	7%
Number of CiC	486	452	-7%
USAC No.	11	53	382%
Number of CiC Exc. UASC	475	399	-16%

Table 1: Change in numbers and cost September 2020 to September 2024

	Sept 2020	Sept 2021	Sept 2022	Sept 2023	March 2024	June 2024	Sept 2024	% Change
Fostering Dorset Council	211	191	175	181	188	188	182	-14%
Fostering External	114	113	106	89	88	91	91	-20%
Residential External	60	60	54	49	46	44	46	-23%
Residential Dorset Council	5	6	4	5	5	5	6	20%
High Cost Supported	16	8	9	8	15	12	14	-13%
Low Cost Supported	13	5	2	6	4	5	9	-31%
Supported Lodgings	0	0	0	2	0	0	2	-
Other	4	5	2	6	0	0	2	-50%
Adoption	18	19	14	16	13	7	12	-33%
Parent/Child/Family	34	25	52	43	34	30	35	3%
Total	475	432	418	405	393	382	399	-16%

Table 2: Split of Children in Care placements (exc. UASC and Place12a – BS2A/CWaD) September 2020 to September 2024

- 10.25 Nationally, recent research by the County Councils Network CCN showed there was a surge in over 20,000 extra referrals in county areas following the pandemic and over 1,000 more children in local authority care; a trend that has not abated since. (Social Work Today, 8 November 2023). The continuous improvement in service delivery for children and young people in Dorset has meant that the rises seen nationally are not the situation seen in Dorset, evidenced in Graph 1 and Tables 2 and 3.
- 10.26 If the number of children in care (exc. our unaccompanied children) had remained at 475, at September 2024 averages, it is estimated an additional £5.8m of annual cost would be incurred. This means £5.8m has been avoided whilst maintaining high standards of care and support.
- 10.27 An overspend is reported for supporting our children in care, and this is mainly driven by three factors: our children's needs increasing in complexity, inflation and an external residential placement market that isn't functioning effectively, as referenced in the Competition and Markets Authority (CMA) published in 2022, which was a market study into children's social care provision. <a href="Children's social care market study final report GOV.UK (www.gov.uk)">Children's social care market study final report GOV.UK (www.gov.uk)</a>
- 10.28 This is the forecast outturn position at the end of September, in what could be a changeable year. The main risks for Children's Services that may further impact the outturn position are: inflation (including cost of living upon the children and families we support as this may increase demand), delivering capital projects on time and on budget (there are revenue implications for late projects), new placements and placement changes, delivery of transformation savings, tribunals and increasing new burdens that may not be fully funded. This includes Chickerell Camp, unaccompanied young people and new responsibilities for the Virtual School.

# **Adults Services & Housing**

10.29 The Adults Services & Housing forecast is £160.985m compared with a net budget of £153.171m, an overspend of £7.814m (5.1%). This is a worsening position compared to Period 4 of £3.952m.

People Services - Adults	Net Budget £'000	Forecast Outturn £'000	Forecast (Overspend)/ Underspend £'000		Movement from July (P4) £'000
Adult Care Packages	119,750	127,529	(7,780)	(6.5%)	(3,873)
Adult Care	16,866	16,560	306	1.8%	6
Commissioning & Improvements	8,325	8,486	(160)	(1.9%)	(178)
Directorate Wide	1,719	1,719	(0)	(0.0%)	0
Housing & Community Safety	6,511	6,691	(180)	(2.8%)	93
Total Directorate Budget	153,171	160,985	(7,814)	(5.1%)	(3,952)

# Adult care packages

- 10.30 The forecast overspend within adult care packages is £7.780m and is based on the current cohort of adults being supported. As with any needsled service, it is challenging to completely predict the future need over the medium term. Reviewing performance against last year shows that unit costs have stabilised but seen additional people receiving care over and above the budget level.
- 10.31 As at the end of September 4,256 people were in receipt of adult care services. The ASC package budget for 24/25 was set based on the number of people receiving packages in October 2023 (4,086). There has been a continued increase in numbers since November 2023.
- 10.32 When reviewing residential and nursing packages, there was an increase of 81 people from October 2023 when the directorate growth was put forward to the start of the new financial year (April 2024). Based on the average package price on 1<sup>st</sup> April 2024 this has resulted in an unforeseen in-year pressure of £5.1m.
- 10.33 From October 2023 to September 2024 the total number of people being supported has increased by 210 (with an increase from April 2024 to September 2024 of 99).
- 10.34 As a local authority, we have noted an increase from health partners in the expectations of the level of health needs that a social care service can lawfully meet for people with needs falling outside of hospital discharge to assess and for people with increasing health needs in the community. As a result of this the number of cases that are now meeting the Continuing Health Care (CHC) threshold has reduced. In year we have seen a lower number of cases meeting CHC criteria and of the cases that have been agreed the saving/ back pay is just under £1m less compared to last year. On top of this we are seeing an increasing number of CHC cases not being found eligible and are passing back to Dorset Council to fund. So far there have been 17 cases with an in-year cost of £1m.
- 10.35 Health have also reduced funding in year which previously supported our Home First Accelerator programme particularly funding support within the reablement contract.

- 10.36 A system wide Urgent and Emergency Care (UEC) transformation programme has been agreed in principle following completion of a diagnostic in September 2024. Dorset Council is acting as the lead on the procurement on behalf of System partners and will prepare a partnership agreement and will agree the cost and benefit share with partners. Further details will be provided to Cabinet in December 2024 and providing the Council, BCP council and Health partners agree to participate, the expectation is that savings across the system will be achieved from 2025/26 through to 2029/30.
- 10.37 The budget continues to be actively managed, with the intention of reducing the forecast overspend during the later part of 2024/25. However, the Adult Care budget is demand driven so will need constant management.

# Housing

- 10.38 Housing is currently forecasting an overspend of £0.180m (2.76%). The overspend is due to a partial under achievement of a £300k savings target from 2022/23 and bad debts written off.
- 10.39 Homelessness approaches are 8% lower than last year. Effective early prevention work by the triage and tenancy sustainability team means less clients are facing homelessness. The move to upstream prevention work has been very effective. Work is underway to review reasons for homelessness data to be used to direct and shift prevention resources where necessary.
- 10.40 The number of households in bed and breakfasts continues to reduce. Families in bed and breakfasts have increased in the last quarter from 6 families in June to 23 in September There has been a reduction in the number of Single households from 64 in June down to 51 in September. Successful placement for individuals can be dependent on accommodation being self-contained to meet the needs of individuals. Demand currently outstrips supply. Improvements in void management have helped to reduce the number in the last quarter.

# **Public Health**

- 10.41 The public health grant for 2024/25 for BCP Council is £21.772m and for Dorset Council is £15.433m. Agreed local authority contributions for the year gave a shared service budget of £25.962m after retained amounts.
- 10.42 The forecast for the shared service stands at £212k overspent. This is largely due to the following:
  - 1. A new community heath Improvement services contract, live from April 2024. Costs are now higher, and activity is forecast to increase. It is still too early to assess impact.
  - 2. Anticipated non-recurrent costs agreed through Joint Public Health Board. Current forecast includes £358k such costs, and £168k moved in from reserves to cover.
  - 3. Pay budget assumed 5% pay award and 5% vacancy factor. No current vacancies in team.
- 10.43 As Public Health is funded by a ringfenced grant, the existing public health reserve will cover any overspend within public health.

# Place directorate

10.44 When setting the 2024/25 budget for Place, the Council approved a net increase in the budget of £23m. This year, the overall forecast for Place directorate as at the end of September is a projected overspend of £0.75m, with a projection of £106.31m net spend against a net budget of £105.56m. This is an improvement of £0.6m on the forecast as at the end of July, which was a projected overspend of £1.39m.

Place	Net Budget £'000	Forecast Outturn £'000	Forecast (Overspend)/ Underspend £'000		Movement from July (P4) £'000
Assets and Regeneration	4,416	6,258	(1,843)	(41.7%)	(907)
Highways	5,576	6,220	(644)	(11.5%)	(356)
Planning	5,181	5,662	(481)	(9.3%)	416
Travel	40,048	38,855	1,193	3.0%	1,161
Business Support	2,115	2,096	20	0.9%	20
Environment and Wellbeing	8,337	8,506	(169)	(2.0%)	(169)
Community and Public Protection	3,812	3,826	(14)	(0.4%)	20
Waste - Commercial & Strategy	17,845	16,504	1,340	7.5%	332
Waste - Operations	16,679	16,820	(141)	(0.8%)	34
Directors Office	1,547	1,559	(13)	(0.8%)	87
Total Directorate Budget	105,556	106,306	(750)	(0.7%)	639

10.45 The overall position remains largely as previously reported: significant budget pressures through under-achievement of income and savings targets in Assets and Regeneration, Planning and Building Control (where income targets were automatically uplifted by 5% as part of the budget-setting process, despite current adverse market conditions) are being contained by a favourable budget position in waste management, Dorset Travel, and strict expenditure control across the whole of the Place Directorate.

# **Assets and Regeneration**

- 10.46 The Assets and Regeneration forecast is an adverse position of £1.843m against a £4.416m net budget.
- 10.47 The major items within the forecast are as follows.
  - A. A £303k unfunded charge in relation to backdated NNDR liability around the Dorset Council element of Coombe House.
  - B. Dorset Innovation Park including Battlelab is budgeted to make a small income, but currently costs are exceeding income. An estimate of the adverse position is £300k for 2024/25.
  - C. A planned reduction of Repairs and Maintenance spend by £200k to contain expenditure within available funds.
  - D. There is a target saving in relation to reduced property estate running costs by disposing of surplus property. It is now assumed that this target (£486k) will not be met in full this year due to delays in disposals, assumed here at an adverse £200k.
  - E. Industrial Sites rental income will not be able to achieve the mandated 5% uplift in income. This is estimated at an adverse £131k.
  - F. A change in operating model for the Design and Delivery teams will see less funding claimed from capital for staffing costs. The estimate for this is an adverse £115k against the budget of £715k.
  - G. There is an existing income budget for car parking at County Hall of £169k whilst charges have recently been reintroduced and so an underachievement of income is assumed here at £100k.
  - H. Farms are suffering voids and increased costs, estimated for 2024/25 is £63k adverse. Farms are subject to a strategic review which may determine further actions in due course.

10.48 Within Assets and Property, "compliance spend" is taking place to make properties compliant with current building safety legislation, as Dorset Council inherited a stock of buildings that were in variable conditions and states of compliance from its predecessor councils in 2019 and work continues to bring them up to an acceptable minimum standard. At the time of writing, spend is circa £7.8m in 2024/25. This is not part of the Assets and Property normal revenue spend, being exceptional by nature, and the funding for this work is to be met from a combination of funds with a contribution from existing Property repairs and maintenance budgets where applicable. Where this work cannot be capitalised, this will fall to reserves to fund the revenue elements of the spend.

# **Highways**

- 10.49 The net highways revenue expenditure budget is £5.576m. Underneath this headline figure, the expenditure budget lines amount to circa £30m and income and other contributions of circa £24m. This is separate from the value of highways schemes which form part of the capital programme.
- 10.50 Highways revenue budgets are made up of three services, which are Parking Services (net income budget £7.7m), Highways Infrastructure (net expenditure budget £8.7m) and Network Operations (net expenditure budget £4.6m). On that basis, it can be seen how the income generated from car parks reduces the overall cost of Highways activity. Highways are currently projected to be £644k adverse overall.
- 10.51 Within the £644k overall adverse forecast, the Highways services are projecting a £355k overspend, primarily related to the Modelling team being unable to access capital funding.
- 10.52 Parking services are current forecasting an adverse forecast of £289k.

  Reasons for adverse impacts on car parking income include a reduction of circa £120k income due to loss of car parking at Portland which has gone back to the landowners, the Crown Estate and the trial change to reduce car parking rates in three car parks across the County.

# **Planning**

10.53 The Planning service has an overall £481k forecast adverse variance, largely due to a projection of £290k adverse in relation to Development Management, (planning applications received), and a £205k projected adverse variance in Building Control due to a downturn in the housing market. The figures also include £100k of additional funding that has been provided from the corporate centre towards the cost of planning inquiries. The shortfall against the expected costs of the Alderholt appeal is expected to be met from staff savings (vacancies) (£115k).

### **Dorset Travel**

- 10.54 Overall, Dorset Travel is forecasting an underspend of circa £1.2m on a net budget of £40m. The budget for 2024/25 was uplifted by £12m, based on actual spend in recent years and the expected continued growth trajectory. Nationally this sector has seen both growth in demand and also significant cost uplift in excess of inflation, and that was the context for the 2024/25 budget setting. The expectation was that an uplift of £12m should compensate for insufficient budget uplifts in recent years and put the 2024/25 budget into an appropriate position to cope with the continuation of uplifting costs that were expected. In a positive turn of events at the end of Qtr 2, we are seeing some evidence that transport costs for the new school year could be less than anticipated when setting the budget.
- 10.55 In SEN Transport, it has previously been noted that the number of children in provided transport (taxis, minibuses etc) has been increasing by 10% year on year for 3 years, however this appears to have slowed with the increase at this current time being circa 7% more clients rather than the anticipated 10%. The overall number of routes (arising from efficiencies in commissioning for greater numbers of children) is broadly unchanged. Also included in these figures for the new school year are the effects of new levels of stability in the marketplace. It is thought that overall economic stability currently low inflation, and in particular the cost of vehicle fuel is a major contributing factor. The overall impact on the SEN Transport budget of the above changes needs to be fully worked through. The quarter 2 forecast has is forecasting an underspend of circa £900k on a budget of £22m.

- 10.56 School transport costs are predicted to underspend by £151k on a budget of circa £12m. We have previously noted unfunded costs in relation to school transport for school age children accommodated at the Chickerell Camp, which were originally estimated at £300k which have reduced to circa £20k through use of mainstream school transport. In addition, similar to SEN transport above, recent contract renewal prices for the new school year were, in aggregate, more favourable than expected.
- 10.57 At the time of writing, the travel arrangements and associated contract prices for the new school year have only recently been sighted and implemented. The favourable position reported here is a cautious holding position, pending further clarity on how the contracts perform and actual costs being incurred.

# **Business Support**

10.58 Business Support is forecasting a £20k underspend.

# **Community and Public Protection**

10.59 CPP are forecasting an adverse variance of £14k on a net budget of £3.8m. Licencing income looks healthy but there is lost income on CCTV and Community Safety Accredited Scheme (CSAS) services and Bereavement services are looking at a forecast of £102k adverse in the area of income generation and staffing costs.

# **Environment & Wellbeing**

10.60 The overall Environment &Wellbeing forecast is £168k adverse. Adverse variances include the unfunded wall repairs (£75k) taking place at Greenhill on Weymouth seafront, dealing with Ash tree die-back (£50k), biodiversity income £30k (this is linked to the reduced number of planning applications so far this year) and unbudgeted legal fees (£13.5k) associated with the Piddlehinton residential gypsy and traveller site.

# **Waste Strategy**

10.61 Waste Strategy are forecasting an underspend of £1.340m at the end of September. The favourable position is mainly due to the recyclate (DMR) market (although this does currently remain volatile) and continued favourable prices for recycled glass. In addition, there are also favourable positions on both the Garden and Commercial services.

10.62 It remains the case that a lot of the disposal budgets within Commercial Waste & Strategy are extremely volatile, and the outlook can change within a short period of time.

# **Waste Operations**

10.63 Waste Operations is currently forecasting an adverse variance of £141k on a net budget of £16.7m. Budget pressures are predicted in areas where reductions have been applied to budgets, in street cleansing and in agency staff.

# **Directors Office**

10.64 The Directors Office has a forecast adverse variance of £12.5k, which includes adverse forecasts as a result of planned management changes (£57k) and other unbudgeted management costs but also expected favourable variances with regard to the expected recharge of costs regarding externally funded projects.

# Fees & Charges

10.65 The table below highlights the level of fees and charges that are brought into Place directorate. It can be seen the directorate brings in circa £50m of fees and charges, albeit that the forecasting for the current year suggests nearer to £49m with adverse areas, as mentioned above, in car parking income, Planning and Assets and Property in particular.

2024/25	Budget	Forecast	Forecast Variance
	£ 000s	£ 000s	£ 000s
Highways	-16,493	-15,951	-543
Planning	-4,531	-4,060	-471
Dorset Travel	-630	-706	76
Environment and Wellbeing	-10,193	-10,285	92
Community & Public Protection	-3,370	-3,493	123
Commercial Waste & Strategy	-7,676	-8,139	463
Waste Operations	-120	-199	78
LUF & Economic Development	-92	-135	43
Assets & Property	-8,021	-6,445	-1,576
Place	-51,127	-49,413	-1,714

# **Corporate Development**

10.66 The Corporate Development is forecasting an underspend of £491k (1.3%).

Corporate Development	Net Budget £'000	Forecast Outturn £'000	Forecast (Ov Unders £'00	pend	Movement from July (P4) £'000
Financial & Commercial	9,960	9,787	173	1.7%	68
Human Resources	1,745	1,654	92	5.2%	92
ICT Operations	8,807	8,736	71	0.8%	(0)
Chief Executive's Office	1,128	1,064	64	5.7%	64
Directors Office	354	354	0	0.0%	0
Strategy, Performance and Sustainability	6,704	6,649	56	0.8%	0
Transformation, Customer and Cultural Services	10,201	10,165	36	0.3%	237
Total Directorate Budget	38,899	38,408	491	1.3%	461

- 10.67 **Finance & Commercial** is forecasting an underspend of £173k, in the main this relates to pay savings of £248k from vacancies plus additional income of £35k, which is offset by spend on agency staff of £107k.
- 10.68 HR is forecasting an underspend of £92k, the restructuring of the External Payroll and Technical Teams has resulted in a reduction in both pay and other costs.
- 10.69 **ICT Operations** are reporting a forecast underspend of £71k. This comprises of pay savings of £321k from vacant posts, which are being utilised within the service area to offset increased Microsoft licensing costs resulting from a package upgrade that provides enhanced cyber security and other benefits, and other inflationary increases.
- 10.70 **Chief Executive's Office** is forecasting an underspend of £64k, this is largely due to pay savings achieved from vacancies and minor structure changes.
- 10.71 **Strategy, Performance and Sustainability** comprises Organisational Development, Business Intelligence and Performance, Communication and Engagement and Climate & Ecological Change. The forecast underspend of £56k is largely the result of pay savings due to vacant posts and contract changes.

# **Transformation, Customer and Cultural Services**

- 10.72 Within Transformation, Customer and Cultural Services there are several forecast movements. Digital & Change are forecasting an underspend of £172k pay savings. In addition, Customer Services are forecasting an underspend of £24k pay savings.
- 10.73 Following the Libraries restructure redundancy costs are forecast to reach £390k. This overspend has been largely offset by vacancy management prior to the launch of the new operation model, so the net position for the service is £160k overspent.

### **Legal & Democratic Services**

10.74 The Legal & Democratic forecast is £7.306m compared with a net budget of £7.522m, an underspend of £216k (2.9%).

Legal & Democratic	Net Budget £'000	Forecast Outturn £'000	Forecast (Ov Unders £'00	pend	Movement from July (P4) £'000
Assurance	1,706	1,712	(6)	(0.3%)	(2)
Democratic & Elections Services	3,082	3,082	0	0.0%	0
Land Charges	(272)	(306)	34	12.5%	33
Legal Services	3,006	2,818	188	6.3%	0
Total Directorate Budget	7,522	7,306	216	2.9%	31

- 10.75 **Land Charges** are forecasting an underspend of £34k, the shortfall in forecast income continues to reduce and an underspend in pay driven by holding vacancies and not recruiting maternity cover at this time.
- 10.76 **Legal Services** have a number of vacancies, there is active recruitment underway, however, following consideration of the likely start dates £188k of pay savings have been released.

# Central budgets

10.77 The forecast for central budgets is £397.480m compared with a net income budget of £398.072m, is a forecast overspend of £592k (0.1%).

Central Finance	Net Budget £'000	Forecast Outturn £'000	Forecast (Overspend)/ Underspend £'000		Movement from July (P4) £'000
Our Future Council	(8,622)	0	(8,622)	(100.0%)	0
General Funding	(29,805)	(30,102)	297	1.0%	(86)
Capital Financing	17,775	17,782	(7)	(0.0%)	0
Contingency	(2,319)	(7,089)	4,769	205.6%	(100)
Precepts/Levy	19,438	19,441	(3)	(0.0%)	1
Central Finance	(394,540)	(397,512)	2,972	0.8%	4
Total Central Budgets	(398,072)	(397,480)	(592)	(0.1%)	(181)

# **Our Future Council**

- 10.78 When setting the 2024/25 budget the Council approved a savings requirement from the Our Future Council programme of £8.6m, this figure is made up of an undelivered £0.5m from 2023/24 and a new £8.1m for 2024/25.
- 10.79 Following the latest progress the full £8.6m will be required to be met from reserves. Further detail of work is contained in section 12 of this report.

# Contingency

10.80 The Council's base budget included a contingency of £5m which is to meet unexpected costs that arise in the year. Given the overspends within service budgets already reported £4.9m has been released to offset the other pressures across the Council. The remaining £100k has been earmarked for the Youth Service.

### **Central Finance**

10.81 Central Finance includes income generated from both council tax and business rates. The business rates estimate included in the budget is £63.976m, which is based on the MTFP. The amount declared on the NNDR1 was £68.473m and this is based on the valuation list from the revenues system adjusted for provisions. After taking account of contributions towards climate change and the LEP there is forecast favourable variance of £3.0m.

# 11 Dedicated Schools Grant (DSG)

- 11.12023/24 ended with a £23.6m overspend. At the 30 September 2024, the forecast outturn is a £31.99m overspend for 2024/25. Adding the historic cumulative deficit position, a revised cumulative deficit would be £90.3m as at the end of the 2024/25 financial year. This figure reflects the withholding of DfE contributions whilst the safety valve agreement is being reviewed. In the event that the agreement is reinstated and previously committed contributions are received this would reduce to a cumulative deficit of £64.9m after DfE and Council contributions.
- 11.2Any deficit associated with the DSG is kept off councils' balance sheets as a result of the statutory override set out in The Local Authorities Capital Finance and Accounting (England) Regulations. It was announced in December 2022 that this would apply for a one-off period of three years up to 31 March 2026.

- 11.3 Until March 2026 the deficit is therefore held separately from the general fund, however there remains an underlying cashflow pressure from carrying a £88.2m deficit meaning that the Council has access to £88.2m less cash than it would otherwise. As a result, interest foregone during 2024/25 on the deficit equates to £4.6m of pressure met by the General Fund. This is £4.6m which could otherwise be spent on local service delivery.
- 11.4 Furthermore, as the deficit grows, at the point at which it exceeds Council reserves, the Council would be technically insolvent. With no certainty as to the Governments plans as to how this financial to address this, the Council must therefore plan for the known situation, which is the ending of the override in March 2026.

# **Safety Valve**

- 11.5 To address the deficits nationally the DfE introduced the Safety Valve Programme. As mentioned earlier in this report, Dorset's agreement is currently under review, with partner contributions being withheld.
- 11.6 The agreement with the Department for Education in March 2022 to help eradicate the cumulative DSG deficit and support a return to a balanced in-year DSG position by 2026-27. Dorset Council will contribute £33m of revenue as part of the agreement. Additionally, Dorset are investing £47m into capital schemes across the county.
- 11.7 To date, the DfE funding received totals £23.75m and Dorset Council contributions equal £15m. As at the 30 September 2024, the DfE contributions for 2023-24 and 2024-25 which total £13m have not yet been received as the review has not yet concluded.
- 11.8 The revised plan is part of the DfE Enhanced Monitoring and Support (EMS) programme and includes allocated DfE advisors.

# Quality of SEND provision

11.9 In March 2024 Dorset had an inspection for local area arrangements for children and young people with special educational needs and/or disabilities (SEND). The report from that inspection was published in May 2024. The inspection report stated that: 'the local area partnership's special educational needs and/or disability (SEND) arrangements typically lead to positive experiences and outcomes for children and young people with SEND...Children and young people with SEND and their families are placed at the heart of all that leaders do.'

11.10 This is the best possible outcome from an inspection and Dorset Council is the first unitary authority to receive this outcome under the new SEND inspection framework. Testament to the hard work and dedication of the teams supporting children and young people with SEND and their families and the whole Council and partners approach to supporting their work.

### **Local Context**

- 11.11 A significant driver for the historic deficit is the continued rise in the number of children and young people who require an Education, Health, and Care Plan (EHCP). From the January 2024 SEN2 return, Dorset's percentage of pupils with an EHCP is 5.3%, compared with a national average of 4.8%. The difference is approximately 370 EHCPs. At the end of March 2024, there were 3,975 children and young people with an EHCP. By the end of September, this had increased by 196 to 4,171 children and young people with an EHCP.
- 11.12 From analysis at the end of September, 49% of our children and young people are within mainstream provision. Of the net movements since 31 March 2024, there has been a net increase of 47 (24 at June) within the 'Specialist Provision' section, 35 (23 at June) within the Independent Special School placement category

Placement	ЕНСР	%
Specialist Provision	1,656	40%
Mainstream Provision	2,032	49%
Other Provision	483	12%
30 Sept 2024 - TOTAL EHCP:	4,171	

- 11.13 Spend on high-cost placements is £7.7m over budget, this includes places at independent special schools and specialist post 16 provision.
- 11.14 Dorset have 454 children and young people now educated within an Independent Special School or Specialist Post 16 Placement, 11% of Dorset's children and young people EHCP population.

# 12 Progress against budgeted savings

- 12.1 In setting the budget strategy for 2024/25, the Council identified a budget gap of £23m. The subsequent reports to Cabinet and Full Council set out how the gap was calculated. Part of the process of setting the budget involved identification of new service savings.
- 12.2 Savings carried forwards from prior years increased the total savings required for 2024/25 to £34m.

12.3 More detail on the delivery of the savings is set out below:

# Savings - Adults & Housing

- 12.4 The Adults and Housing directorate has a savings programme requirement of £8.581m. At this stage, £3.358m (39%) has been achieved. Below details the progress on each of the programmes.
- 12.5 **Market Management £5.00m** To date, £2.5m is confirmed as having been delivered through negotiations with providers at the start of the year, mostly around spot purchase arrangements. Framework providers were further supported, as planned, through market sustainability and other grant funding. Work continues to confirm further delivery against this saving.
- 12.6 **Commissioned care £1.5m** To date, £0.453m has been delivered, with further active casework underway on continuing healthcare and joint funding.
- 12.7 **Home First Accelerator £0.926m** Reablement has, as intended, avoided some long-term care costs. Work is currently underway to capture the implications and forecast year-end impact.
- 12.8 **Working age accelerator £0.500m** –To date, £0.405m delivered, it is anticipated that this target will be met.
- 12.9 **Accommodation with care £0.74m** Extra care scheme opened in October 2024. Monitoring of savings will be reported in the Q3 report.
- 12.10 **Birth to settled adulthood £0.581m** Whilst cost avoidance savings have been identified there is an underlying overspend within this cohort.

# Savings - Children's

- 12.11 The Children's Services directorate has a savings programme to deliver £6.235m in 2024/25. To date, £3.342m has been achieved.
- 12.12 Children's Services compare and benchmark nationally and against statistical neighbours who are Ofsted Good or Outstanding to help demonstrate value for Money. From the LG Futures 'Finance Intelligence Toolkit 2023/24 Subscription Children's Social Care Report', Dorset's expenditure per resident (aged 0 to 17) is 6.9% lower than the England average. The Ofsted inspection of Dorset local authority children's services in September 2021 was deemed 'Good' with an 'Outstanding' grade for leadership, and the Ofsted Area SEND inspection of Dorset Local Area Partnership in March 2024 achieved the highest result possible.

- 12.13 **Family Hubs** a network of Family Hubs, embedded in communities in Dorset where families can get the support they need. External contributions (£1m), earned through successful bids, has enabled six family hubs to be opened across the county (Ferndown, Wimborne, Wareham, Swanage, Bridport and Dorchester), with four more to be opened over the coming months. In line with Department for Education service expectations, all Hubs are providing activities for young children (aged 0-5), while also enabling multi-agency professionals to deliver additional support during stay and play sessions where possible.
- 12.14 **Mockingbird** the first Mockingbird Constellation was launched in November 2022. There are currently 5 constellations, and the sixth constellation will launch in August 2024, making Dorset Council the largest in the South-West region and on par with Leeds in the country. The aim is to have a total of 10 Constellations over the 5-year programme. Evidence of real impact has been recorded for the foster carers and the children they are caring for: prevention of 3 foster carer household resignations, stability support preventing 4 children moving from 2 households, nurturing relationships between the children and young people within the constellation, supportive relationships formed between foster carers, and recognition of hidden talents within our young people. An additional £96k of external funding has been awarded to this project.
- 12.15 **Safeguarding Families Together -** is a whole family, strengths-based approach to safeguarding children. The design encompasses a colocated multi-disciplinary team that includes children's social workers and specialist adult practitioners from domestic abuse, substance use/recovery and mental health services, which has been implemented in three pilot localities. Since the commencement of the pilot, which was live by January 2023, 338 children and their families have received help from SFT. Out of the 133 children who have closed to SFT, we are now seeing evidence of families successfully stepping down from Child Protection plans or Child in Need plans and sustaining change.
- 12.16 Early Support and Digital Family Offer is about creating a Children's Services that is digital by design: in how we think, work and shape our services around the needs of children and families. The project is focused on improving access to both universal and specialist services, creating online services that become the preferred choice. Work is underway to identify how the savings target of £1.343m (£593k 2023/24 and £750k 2024/25) can be realised, and where there is synergy, the elements of the project which can be transferred to Our Future Council. There is significant interdependence with this work and the Our Future Council programme to identify and deliver against our ambitions, such as machine learning and AI capability, to enable savings to be achieved. This is also

- contingent on its digital capacity to support development work so that project delivery remains on track and benefits are realised.
- 12.17 Birth to Settled Adulthood in April 2024 the new 0-25 Birth to Settled Adulthood Service for children with disability and complex needs was launched. This is a partnership between Children's Services, Adult Services, the Health Service, and Dorset Parent Carer Council, and managed within Children's Services. It is designed and committed to the provision of a consistently good service for disabled children and young people and their families, which continues seamlessly from childhood to young adulthood. The phase 2 timeline working on the integration with Health is underway. To date the savings of £1.550m have not been realised – the savings and overall budget (Children's and Adults) is being reviewed as part of the B2SA Finance project. Dorset Council have repurposed and updated a property at minimal capital cost, Hayeswood, to help deliver respite care for children with a disability and may reduce the need to use high-cost external providers. For example, a child at one provider received respite care (including one-to-one / two-to-one during the week and once at weekends) cost £6.4k for the month or estimated £76.8k annually.
- 12.18 **Service by Service Review –** the directorate has undertaken this to ensure, where appropriate there is a redirection of services or change of provider where others can deliver as effectively as we can. For example, the music service runs independently and has improved the quality of music education across the county and at the same time reduced the headcount of Dorset Council staff. A recent review of in-house nurseries and after school provision has enabled this to be managed by partners who have extensive experience in early education. The Outdoor Education service is also being redesigned to ensure it is sustainable and meeting children and young people's needs, with an eradication of overspend.

# Savings - Place

- 12.19 Place directorate put forward £5m of savings for 2025/26. At that time, Customer Services, Archives and Libraries were part of Place directorate but have subsequently moved to Corporate Resources, meaning that £4.081m of savings targets remain in Place directorate. In addition, there are £1.363m of saving targets rolled forward from 2023/24, meaning that £5.444m of savings targets are monitored.
- 12.20 The savings are within the following services:
  - i. Assets and Regeneration £2.022m
  - ii. Place Services £2.229m
  - iii. Economic Growth and Infrastructure £1.193m

- 12.21 The savings can be broadly categorised as follows:
  - i. Additional income target built into base budgets £1.459m
  - ii. Changes to service delivery £0.681m
  - iii. Realignment of budget £0.250m
  - iv. Operational savings £3.054m
- 12.22 The headline position for Place directorate savings is that, of the total saving target of £5.444m, £0.375m (7%) is declared as not achievable at this stage, with all other savings considered as achievable.
- 12.23 An overview of material savings is contained in the following paragraphs.
- 12.24 Within Waste Operations, savings targets put forward by Place for reduction of agency (£159k) and reduction in street sweeping (£350k) are expecting a shortfall of £175k as the proposed changes to street sweeping have not been implemented.
- 12.25 Within Assets and Property, there is a savings target to reduce the running costs of the property portfolio through property disposals (£486k). This relates to the disposal of Furzehill which is expected to complete in 2025/26.
- 12.26 Some of the more significant savings that have been achieved, or are on course to be achieved, are as follows:
- 12.27 The withdrawal from Queen Elizabeth Leisure Centre in Wimborne has a budget saving £331k.
- 12.28 Increased income for trade waste and Garden Waste services are on track to achieve the £500k uplift as is glass recycling £325k.
- 12.29 The reduction of the vehicle fuel budget by £250k, based on fuel market prices, looks on track to be achieved.
- 12.30 Savings through additional vacancy management is on track in the year to date.

# Savings - Corporate

- 12.31 The Corporate savings target for 2024/25 is £1.6m, the majority of which, £1.2m, has a green RAG rating and has been achieved.
- 12.32 There are savings within Customer Services £168k, Sundry debt £150k and Libraries £47k that require further work and so have a RAG rating of amber until there is more information that will clarify their status.

# **Savings - Our Future Council**

- 12.33 Earlier this year PwC were commissioned to undertake a review of the transformation programme and identify the required £8.6m of savings in-year. Following the latest update from PwC it is all but confirmed the full £8.6m will be required to be met from reserves.
- 12.34 PwC were asked to support the council to find ways that processes can be streamlined and use technology in smarter ways so the council can deliver sustainable services for Dorset residents.
- 12.35 The outcome of this work is contained within the Our Future Council draft business case report included in this agenda.

# 13 Local Authority Trading Companies (LATC)

13.1 The council has involvement with three LATC's that support the work of the council. This report focuses on the financial performance of the LATC's and highlights any material financial matters which could impact the Council's finances.

# **Care Dorset**

- 13.2 Care Dorset was established in October 2022. The accounting year end for Care Dorset is the 30th September.
- 13.3 Turnover for the company's first year of trading ending 30<sup>th</sup> September 2023 was £29.583m. The company made an operating loss of £0.394m.
- 13.4 Care Dorset has a 5-year strategy to modernise services and meet emerging need, significantly expanding services such as reablement, rehabilitation and intermediate care. This strategy also looks to modernise offerings in day services, invest in growing extra care and supported living and continue to work with our commissioners to develop services further.

13.5 By ensuring that Care Dorset's strategies align with Dorset Council commissioning strategies they are confident they will achieve long-term growth with a sustainable strategic fit to support sustainable delivery of Adult Social Care.

### **Dorset Centre of Excellence Ltd**

- 13.6 The Dorset Centre of Excellence Ltd was established in June 2021. The Company became leaseholder of the site previously owned and occupied by St Mary's Independent School in May 2022 and opened Coombe House School in the same month.
- 13.7 Coombe House provides education for children with special educational needs and/or disability (SEND). The Dorset Centre of Excellence Ltd is a limited company, 100% owned by Dorset Council.
- 13.8 The accounting year end for the Dorset Centre of Excellence Ltd is 31 March.
- 13.9 Turnover for the Company was £3.3m in 2023/24 (£1.9m for 2022/23). The Company received fees from Dorset Council of £2,989k for 2023/24 (£1,554k for 2022/23).
- 13.10 The Company expect to report a loss of approximately £600k for 2023/24 (£1.3m loss 2022/23). This is significantly ahead of the performance forecast in the 5-year Business Plan (approved June 2023) which anticipated a loss of £1m.
- 13.11 The Company continues to meet growth targets in pupil numbers and staff in line with the 5-year Business Plan (revised March 2024) and expect to achieve a surplus of £300k in 2024/25 which is year 3 of trading. This milestone is achieved with minimal development of other commercial activities on the site, pupil numbers not yet at capacity and despite cost pressures from inflation and Teachers' Pension Scheme employer contribution increases.

### Connect2Dorset

- 13.12 Connect2Dorset is a new joint venture with Commercial Services Group (a company wholly owned by Kent County Council). The new service went live at the beginning of April 2024 and will provide the Council with contingent agency, contract and interim employees.
- 13.13 The long-term aim of Connect2Dorset is to improve the quality of our agency workers, and where suitable convert agency workers to permanent employees.
- 13.14 Commentary on Connect2Dorset's financial performance commentary will be included in future reports.

# 14 Flexible Use of Capital Receipts

- 14.1 As part of the 2024/25 budget the Flexible Use of Capital Receipts policy was approved which included projects within two service areas; Assets and Regeneration and Housing.
- 14.2 As part of the policy it stated the following savings were expected to be delivered which would fund future transformation in those areas.
- 14.3Where savings are expected recurrently, these will support closing the 25/26 budget gap.

# **Assets & Regeneration**

14.4Assets and Regeneration savings were scheduled to be realised on a year on year basis with payback under two years.

Assets & Regeneration projects - Expenditure	2023/24	2024/25
Strategic Asset Management Plan and Effective		
Property Services (Corporate Landlord)	£158,547	£494,004
RAPID Asset Reviews	£129,965	£250,000
Acceleration of Disposals	£204,340	£481,938
Property Management System		£206,264
Total	£492,852	£1,432,206

Assets & Regeneration projects - savings	2024/25
Strategic Asset Management Plan and Effective Property	
Services (Corporate Landlord)	£240,333
RAPID Asset Reviews	£285,000
Acceleration of Disposals	£200,000
Property Management System	£219,650
Corporate Office and Depot Rationalisation	£85,094
A&R Realignment & resulting efficiencies	£258,707
TOTAL	£1,288,784

# **Current Status – Assets & Regeneration**

- 14.5At the time of writing, £539k has been incurred as spend, over years 2023/24 (£493k) and 2024/25 (47k). No further expenditure or savings are expected. A further update will follow as part of the Quarter 3 report.
- 14.6 Housing projects were scheduled to payback in two years:

Housing Services projects – expenditure	2024/25
Temporary accommodation management plan and effective temporary accommodation housing management services	£379,985
Housing Register management and lettings services	£404,194
Housing Strategy Delivery Plan	£263,338
Strategic Performance and Improvement Delivery Plan	£125,924
Effective Empty Homes Services	£49,689
Effective Homeless Prevention Services	£282,065
Total	£1,505,195

Housing Services Projects - Savings	2024/25	2025/26	2026/27	2027/28
Asset Review (Temporary Accommodation / Bed & Breakfast Exit)	£90,000	£1,053,400	£218,400	£83,400
Temporary accommodation housing management system	£0	£49,000	£0	£0
Effective Empty Homes Services	£0	£0	£0	£13,800
Effective Homeless Prevention Services	£127,800	£127,800	£127,800	£127,800
Total	£217,800	£1,230,200	£346,200	£225,000

# **Current Status – Housing**

- 14.7 The council has identified £1.5 million of unallocated Capital receipts to be used by Housing services to fund the service reconfiguration, structural changes, and operating model refinements. This will ensure the Council provides an improved housing offer, which benefits both the Council and those who approach us for help.
- 14.8 The additional investment has resulted in greater efficiency and effectiveness across the housing service, enable a more 'customer focussed' approach and enabling earlier efficiencies and effectiveness.
- 14.9 Spend to the end of September was £0.401m with a forecast spend of £1.063m resulting in a forecast underspend of £0.442m due to delays in recruitment.
- 14.10 Despite not all staff being in post good progress has been made on improving performance and outcomes for individuals as noted as part of the main narrative on Housing.
- 15 General fund position and other earmarked reserves at year-end
- 15.1 Any overspend at the end of the year will mean a drawn down from reserves will be required. At the end of financial year 2023/24 the council held £37.686m in the general fund and £121.872m in earmarked reserves which was a reduction of £16.1m from the previous year.

15.2 Based on the revenue forecast as at the end of 2024/25 there will be a requirement for the following use of reserves:

roquirement for the renowing doc o	Balance	2024/25	Estimated
	31 March	Adjustment s	balance 31 March
	2024		2025
	£'000	£'000	£'000
General Fund			
(a) Financial strategy	18,622	(10,622)	8,000
(b) PFI Reserves	5,976	(625)	5,351
(c) Insurance Reserve	2,325		2,325
(d) Trading Account Reserves	332		332
(e) Transformation Fund	3,314	(3,314)	-
(f) Other Reserves	11,744	(883)	10,861
(g) Repairs & maintenance	754		754
(h) Unused Grant Funds	36,622	(11,053)	25,569
(i) Infrastructure related	9,747	(1,000)	8,747
(j) Innovation	236	(236)	-
Sub-total	89,672		89,672
(k) Section 31 Grant Reserve	16,637	(4,598)	12,039
(I) Public Health inc Covid funding	2,663	(1,759)	904
(m) DSG recovery plan funding	12,900	(12,900)	-
(n) Covid	-		-
Total Revenue Reserves	121,872	(46,990)	74,882
General Fund	37,686	(15,048)	22,638
Total General Fund and Earmarked Reserves	159,558	(62,038)	97,520

15.3 Unless some currently earmarked reserves can be repurposed, this could mean the Council is required to use its General Fund reserve, reducing the balance from 10% of General Fund to 6.18%. Depleting reserves at this rate in a single year would be a cause for real concern as the minimum operating level for the council to hold in it's general fund would be 5%.

# 16 Capital programme and financing

- 16.1 The capital strategy and capital programme for the MTFP period, which totalled almost £373m, was agreed by Cabinet in February 2024.
- 16.2 The 2023/24 capital outturn was reported to Cabinet in June 2024 and the result of that was that there was programme slippage of £28.844m into 2024/25.
- 16.3 This, along with the approved budget and updates since that date, mean a programme of £364.5m for the next five years, as summarised in the table below.

Capital Programme	Total Budget					
	2024/25	2025/26	2026/27	2027/28	2028/29	Total
						Budget
						24/25-29/30
Full external funding	31,909	9,749	138	0	0	41,796
Partial external funding	52,413	0	0	0	0	52,413
Partial external funding	14,845	52,652	17,982	0	0	85,479
Council funded	37,981	28,926	21,179	(7,877)	(17,269)	62,940
Funded from other Reserves	0	0	0	0	0	0
Capital Receipts Applied	5,800	9,900	1,000	1,000	1,000	18,700
Minimum Revenue Provision	11,241	12,972	14,122	16,019	16,269	70,623
Self Funded	10,408	9,933	9,932	2,350	0	32,623
Total funding	164,597	124,132	64,353	11,492	0	364,574

- 16.4 The spend and commitments against the programme of £164.5m at 30 September 2024 was £47.3m (29%). The programme is under continuous review to monitor the progress of all approved projects and to identify any issues that may impact on the overall programme. Where slippage is identified the project budgets will be reprofiled within the overall programme.
- 16.5 Based on spend so far it is expected that the Q3 report will have a significant reprofiling to be more in line with the previous spend which has been circa £80m.
- 16.6 The project budgets for the current year are outlined below.

Project spend	No. of projects	Project Budget	Spend / Commitments	Variance	% Spent
		£,000	£,000	£,000	
Adults & Housing	16	10,626	828	9,798	8%
Children's	15	36,011	5,370	30,641	15%
Place	120	106,774	39,434	67,340	37%
Corporate	10	11,186	1,711	9,475	15%
Total	161	164,597	47,343	117,254	29%

16.7 The movements in the project budgets since quarter 1 are shown in the table below.

Directorate	Q1 Budget	Adjustments	Re- profiling	New funding	Q2 Budget
	£,000	£,000	£,000	£,000	£,000
Adults & Housing	9,998	16,000	-16,114	742	10,626
Children's	22,907	0	0	13,104	36,011
Place	107,795	2,620	-5,780	2,139	106,774
Corporate	9,896	1,290	0	0	11,186
Total	150,596	19,910	-21,894	15,985	164,597

- 16.8 Changes to the Capital scheme since the 2024/25 quarter 1 report include the following items.
- 16.9 There have been adjustments to the capital programme of £20m. This includes an additional £16.0m for the Adults Care Home project approved by Cabinet and a funding adjustment of £3.9m for the Highways Corporate Funding (EAP).
- 16.10 There has been re-profiling of £21.9m into future years to more accurately reflect the timing of works, and therefore spend incurred. This includes Adults Care Home £16.0m; Dorset Waste Infrastructure Blandford site £3.4m; Weymouth Relief Road of £1.3m and West Bay Harbour Wall Emergency Works £0.9m.
- 16.11 There has been new external funding of £16.0m confirmed, most significantly £13.1m relating to the SEND Capital Strategy and an additional £2.0m for the Local Transport Plan programme of works.
- 16.12 It is too soon to forecast what level of slippage we might anticipate into future years, based on previous financial years it is unlikely that all aspects of the programme will be deliverable this year based on the current rate of spend.
- 16.13 The delivery of the capital programme is reviewed monthly by the Capital Strategy and Asset Management Group (CSAMG).

# 17 Capital Projects – for Cabinet approval

# Sewerage Treatment Services Improvement Works B - £3.45m

- 17.1 Dorset Council owns and, therefore, is responsible for managing and maintaining thirty-three Sewage treatment assets. These are in east Dorset and service small villages and hamlets. Sites range in type, from septic tanks to sewerage treatment plants.
- 17.2 Septic tanks are small, simple and low maintenance sites, which do not require electricity or any mechanical equipment. The larger sewerage treatment plants are more sophisticated and technologically complex, each consist of number of treatment processes and require electricity as well as mechanical & electrical equipment, to function.
- 17.3 There are thirteen treatment plants of which eleven are in a poor or very poor condition and are in urgent need of upgrade and replacement. Dysfunctional treatment plants are a pollution and health risk, and sewerage treatment is a highly regulated sector with large fines for environmental discharge breaches.
- 17.4 This business case seeks spend approval of the £3,450,000 allocation that was agreed by the Capital Strategy and Asset Management Group on 7 October 2024.
- 17.5 The full business case is set out in Appendix C.

# Foster Carers Adaptations - £1.0m

- 17.6 Dorset Council is committed to supporting a child's right to a family life so to address housing related barriers, a £1m business case has been prepared to invest in foster carers and kinships homes. Having this fund in place will allow the Fostering and Adoption teams to work differently with existing and new recruited foster carers to meet the needs of children and families.
- 17.7 It is expected that a variety of proposals in different circumstances will be developed, as all families and children's needs are different and that these will test the effectiveness of this fund in practice in Dorset and its impact on the placement budgets.
- 17.8 The full business case is set out in Appendix C.

# Weymouth Harbour Walls F&G – project uplift £2.8m

- 17.9 The project is co-funded between the Department of Levelling Up, Housing and Communities (now MHCLG) and Dorset Council; and the arrangement is governed by a Memorandum of Understanding (MOU). An amount of £8.46 million was allocated from the LUF funding towards the harbour walls project. According to the MOU, Dorset Council is obliged to cover the rest of the project costs over and about the grant received.
- 17.10 The scheme was originally forecast to cost £11m the latest scheme costs are forecast to increase total spend to £13.8m with funding contributions as follows.

Element	Amount
LUF – construction & professional fees Walls F&G	£6,825,000
LUF – construction & professional fees Wall 4	£1,000,000
Weymouth Harbour & Esplanade FCRM Scheme	£485,000
Weymouth Peninsula including harbour walls (W&PBC)	£540,000
Weymouth Flood Defences CIL Strategic Funds	£2,000,000
Weymouth s106 flood defence funds	£168,633
Previously approved total scheme costs	£11,018,633
New funding: Harbour Reserve	£1,478,502
New Funding: Dorset Council Capital contingency	£1,300,000
Revised total scheme costs	£13,797,135

- 17.11 A further breakdown of the costs and funding is available in appendix C
- 17.12 Thus far the project has been progressed with the LUF funding and is already in an advanced stage. It is currently in a tender phase and programming puts contractor appointment and construction commencement in the early part of 2025.
- 17.13 If the necessary funding is not secured the project will have to be halted and disruption to the project will result in considerable additional costs. The walls are in a very poor condition and due to public safety concerns an exclusion zone has been in place for the last 3-4 years. The project also enjoys high prominence because of its Levelling Up Funding backing, as well as its location.

# Reallocation of Parkdean budget to Greenhill – £0.160m

17.14 At Greenhill the wall condition was far worse than what could be determined during pre-construction investigations; and it collapsed during repairs. As a result, the costs have gone up considerably and a budget shortfall has developed. Although the site is stabilised, the work cannot be deferred for an indefinite period of time. During the Park Dean project, the CRM team effected some cost savings through making use of internal resources, and through design and scope development. CRM would like to make use of this savings of £160k, by using it to cover the shortfalls on the Greenhill project.

### 18 Statement of Accounts

# Accounts and Audit (Amendment) Regulations 2024

- 18.1 In England the backlog in the publication of audited accounts of local bodies has reached an unacceptable level. The number of outstanding opinions peaked on 30 September 2023 at 918. At a national level the system partners have been working to develop a solution involving 'backstop dates'.
- 18.2 The first backstop will help clear the backlog and enable a focus on recent accounts. Five further backstops will enable auditors to rebuild assurance over several audit cycles rather than in a single year, reducing the risk of the backlog re-emerging.
- 18.3 To meet the 'backstop dates' two slightly unusual things will happen; some local authorities will need to publish financial accounts with less confidence than usual. [This is not the case for Dorset] some auditors will need to issue audit opinions by the deadline, without obtaining the usual level of evidence. [This is the case for Dorset]
- 18.4 As a result of the backstop dates, it is likely hundreds of financial statements will be published with 'modified' opinions, which vary depending on the extent to which the auditor lacked evidence or found material misstatements, and whether these issues were limited to specific areas or affected the accounts more broadly.

- 18.5. Modified opinions in one year affect the accounts preparation and audit of subsequent years, which normally take assurance from the unmodified opinion. The more extensive the modified opinion in the previous year, the greater the impact on the following year, requiring more extensive work to address and recover the situation.
- 18.6The Accounts and Audit (Amendment) Regulations 2024 were laid in parliament on 9 September 2024 and came into force on 30 September 2024. The statutory backstop dates are as follows:

Financial year	Statutory backstop date
2022/23 and before	13 December 2024
2023/24	28 February 2025
2024/25	27 February 2026
2025/26	31 January 2027
2026/27	30 November 2027
2027/28	30 November 2028

- 18.7 For Dorset Council 2021/22, 2022/23 and 2023/24 accounts are currently open to audit and must be completed by the relevant date or will receive a modified opinion.
- 18.8 Audit & Governance committee oversee the audit process and have been receiving regular updates on the progress of the audit. A summary of the status of each years audit is as follows:
  - 2021/22 expected full audit to be completed with an unqualified opinion.
  - 2022/23 full audit is not expected to be completed due to national issues affected the completion of 2021/22, which in turn has meant Deloitte have not been able to resource this to meet the deadline. 2022/23 is expected to have a disclaimed opinion due to essentially running out of time.
  - 2023/24 a full audit is expected to be completed and work with the Councils new auditors, Grant Thornton, is progressing. Due to the disclaimer for 2022/23 it is expected that the accounts will face a disclaimed opinion in respect of the opening balances due to having an incomplete 2022/23 audit affecting the level of assurance carried over into this new year audit, in particular assurance on the opening balances. The level of assurance will gradually be restored over coming years audits.

# 19 Sundry debt management

# New invoices for 2024/25

19.1 The total value of debts (invoices) raised between 1 April 2024 and 30 September 2024 is £135.6m, a breakdown by directorate is shown below:

Total debt raised	2024/25
	£'000
Adults & Housing	36,999
Children's Services	5,051
Place	30,920
Corporate	62,644
Total	135,614

### Overall amounts owed

- 19.2 Looking at debt across all years, the balance of sundry debt outstanding at 30 September 2024 was £43.4m.
- 19.3 The breakdown of the current sundry debt is as follows:

Total Debt					
Directorate	Total due	Less than 30 days	30-90 days	90-365 days	Over 365 days
	£'000	£'000	£'000	£'000	£'000
Adults & Housing	32,815	6,712	2,375	10,090	13,638
Children's Services	978	166	155	516	142
Place	6,761	1,687	768	1,097	3,209
Corporate	2,919	300	2,100	301	219
Grand Total	43,473	8,864	5,398	12,004	17,207

19.4 £32.8m of the £43.4m of outstanding debt is within Adults & Housing. Of which, some relates to deferred payment arrangements, or care provided through gross without prejudice.

19.5 After adjusting for these the debt which is currently collectable is as follows:

Collectable Debt					
Directorate	Total due	Less than 30 days	30-90 days	90-365 days	Over 365 days
	£'000	£'000	£'000	£'000	£'000
Adults & Housing	20,987	6,394	1,357	5,643	7,593
Children's Services	978	166	155	516	142
Place	6,761	1,687	768	1,097	3,209
Corporate	2,919	300	2,100	301	218
Total	31,646	8,546	4,380	7,558	11,162

# Prior year performance

- 19.6 At the end of 2023/24 the Collectable Debt arrears were £46.0m and to date £32.5m (71%) has been collected.
- 19.7 The next table breaks down performance for prior year debts.

Prior year arrears	Amount owed 31/03/2024 £,000	Collected in year	Amount outstanding 30/09/2024 £,000	% collected
Adults & Housing	17,028	7,314	9,715	43%
Children's Services	2,164	1,925	239	89%
Place	13,171	9,909	3,261	75%
Corporate	13,643	13,362	281	98%
Total	46,005	32,510	13,496	71%

# **Deferred payments**

19.8 Deferred payments are debts that relate to adult care provided by Dorset Council, which have been secured against the property of the customer. The Council will eventually receive full payment of the debt when the property is sold.

Deferred Payments					
Directorate	Total due £'000	Less than 30 days £'000	30-90 days £'000	90-365 days £'000	Over 365 days £'000
Adults & Housing	3,840	16	412	1,276	2,135

# **Gross without prejudice**

19.9 Gross without prejudice debts also relate to adult care, the debt is raised but not actively pursued whilst a care act assessment and subsequent financial assessment is undertaken to determine whether the recipient of the care is financially assessed as able to contribute towards the cost of their care.

Gross Without Prejudice					
Directorate	Total due	Less than 30 days £'000	30-90 days £'000	90-365 days £'000	Over 365 days £'000
	2 000	2 000	~ 000	~ 000	~ 000
Adults & Housing	7,988	302	606	3,170	3,910

### Write-offs

19.10 The write-offs processed so far this year are shown in the table below. There is adequate provision to cover these debts, which are a relatively small proportion of the total outstanding debt (0.32%).

Debts written off	2024/25 £'000
Adults & Housing	91
Children's Services	0
Place	49
Corporate	0
Total	140

# 20 Council tax and business rates debt management

# Council tax

20.1 The value of council tax debt raised in 2024/25 is £393.4m and £221.2m has been collected to date. The collection rate at 30 September 2024 is 56.24%, which is broadly in line with the corresponding position from the previous year, which was 56.47%.

# Business rates (non-domestic rates – NDR)

20.2 The value of business rates debt raised in 2024/25 is £103.9m and £63.3m has been collected to date. The collection rate at 30 September 2024 is 60.96%, which is an improvement on the corresponding position from the previous year, which was 59.22%.

# Write offs

20.3 The write-offs processed by the Revenues & Benefits Service during the year are shown in the table below.

Debts written off	2024/25 £'000
Council tax	1
Business rates	1
Housing Benefit overpayments	14
Total	16

# 21 Financial planning, strategy and the MTFP

- 21.1 The Council has already started the process of refreshing the MTFP and developing the budget strategy for 2025/26 which, as well as meeting new pressures, will also need to deal with any ongoing pressures from 2024/25.
- 21.2 The MTFP is being presented to Cabinet on 19 November 2024 on the same agenda as this paper, and so provides more information.

# 22 Summary, conclusions and next steps


- 22.1 2024/25 continues to be an extremely challenging time for local government, with inflationary and demand pressures impacting on income and expenditure. There remains a large degree of financial uncertainty and, having reviewed expenditure for the first four months of the year, Dorset Council's prudent financial forecast is a £13.2m budget pressure.
- 22.2 The information contained within this report will form the basis of the starting position for the 2025/26 budget setting process, which will once again prove to be extremely tough as the Council seeks to achieve its priorities whilst meeting the growing cost of demand, all from within limited funds.

Aidan Dunn

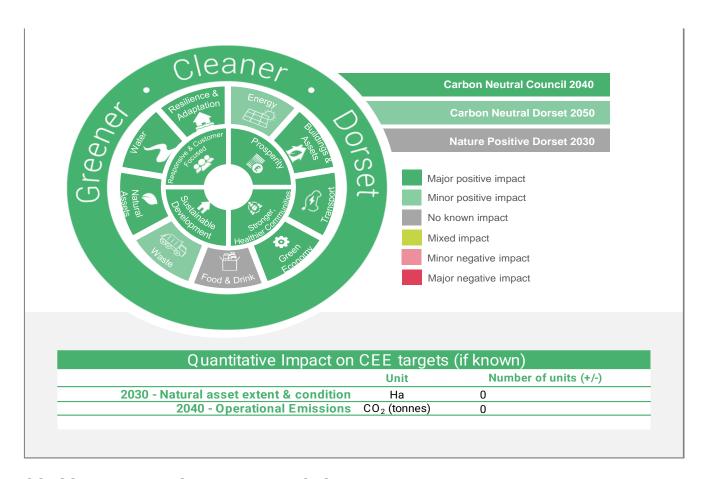
**Executive Director - Corporate Development (S151 Officer)** 

# Appendix A

	Office	er assessment on s	avings target		
2024/25 Savings Plans		Green	Amber	Amber 2	Red
	£000's	£000's	£000's	£000's	£000's
Adults & Housing	8,581	3,358	4,642	0	581
Childrens	5,654	3,342	1,343	О	969
Place	5,444	5,069	0	O	375
Central	12,722	3,600	500	О	8,622
Corporate	1,608	1,243	318	47	O
Total Savings Plans	34,009	16,612	6,803	47	10,547



# **Appendix B**



# **ACCESSIBLE TABLE SHOWING IMPACTS**

Natural Environment, Climate & Ecology Strategy Commitments	Impact
Energy	minor positive impact
Buildings & Assets	major positive impact
Transport	major positive impact
Green Economy	major positive impact
Food & Drink	No known impact
Waste	minor positive impact
Natural Assets & Ecology	major positive impact
Water	major positive impact
Resilience and Adaptation	major positive impact

Corporate Plan Aims	Impact

Prosperity	strongly supports it
Stronger healthier communities	strongly supports it
Sustainable Development & Housing	strongly supports it
Responsive & Customer Focused	strongly supports it

# **TABLE OF RECOMMENDATIONS**

Recommendations	Responses -will this be incorporated into your proposal? How? And if not, why not?
Energy	
Find out energy use of buildings that are being	
brought into the Dorset Council carbon footprint,	
as this will affect our ability to hit our carbon	
reduction targets	
Find out energy use of any new build buildings	
that are being added to the Dorset Council carbon	
footprint, as this will affect our ability to hit our	
carbon reduction targets	
Support the acceleration of heating and energy	
and water efficiency through cavity and solid wall	
insulation, draught proofing, improved glazing and	
shading, and high energy and water efficient smart appliances	
appliances	
Buildings & Assets	
No recommendations found for this category	
Transport	
No recommendations found for this category	
0	
Green Economy	
No recommendations found for this category	
Food & Drink	
No recommendations found for this category	
Waste	
Look at ways to reduce the amount of waste	
produced	
Natural Assets & Ecology	
No recommendations found for this category	
Water	

No recommendations found for this category	
Deciliones 9 Adentation	
Resilience & Adaptation	

# **Appendix C - Capital Business Cases**

<u>Note:</u> There are numerous business case models that can be used to demonstrate the need for your project to a commissioner. This business case template is designed according to HM Treasury's Five Case Model. For further information, please see the detailed Green Book supplementary guidance by clicking here.

# **Dorset Council**

# Business Case Sewerage Treatment Services Major Upgrade Works

September 2024

# **Version 1**

# **Contents**

1.	Executive Summary	52
2.	Business Case details	53
3.	Strategic Case	55
4.	Economic Case	59
5.	Commercial Case	60
6.	Financial Case	61
7.	Management case	64
8.	Conclusions and salient issues for further consideration	65
9.	Appendices	125

#### **Document Control**

Document Title	Sewerage Services Business Case
Version	V1.1
Author	Jessica Maskrey, Sarah Cairns, Matthew Penny, Mark Branson
Date	September 2024
Further copies from	PSP AMG Teams Channel

### 1. Executive Summary

Dorset Council owns and, therefore, is responsible for managing and maintaining thirty-three Sewage treatment assets. These are in east Dorset and service small villages and hamlets. Sites range in type, from septic tanks to sewerage treatment plants.

Septic tanks are small, simple and low maintenance sites, which do not require electricity or any mechanical equipment. The larger sewerage treatment plants are more sophisticated and technologically complex, each consist of number of treatment processes and require electricity as well as mechanical & electrical equipment, to function.

There are thirteen treatment plants of which eleven are in a poor or very poor condition and are in urgent need of upgrade and replacement. Dysfunctional treatment plants are a pollution and health risk, and sewerage treatment is a highly regulated sector with large fines for environmental discharge breaches.

Funding for upgrade and replacement of these 13 treatment plants was allocated in the capital programme 2023/2024 approved by <u>cabinet on 28 March 2023</u>.

Sewerage Treatment Services Major Upgrade Works. Total of £3,450,000 over four years. Consisting of £686,000 in 23/24, £518,000 in 24/25, £1,308,000 in 25/26 and £938,000 in 26/27.

This business case seeks approval of the £3,450,000 allocation and draw down of the funds.

The business case also seeks approval to reprofile the spend as follows:

24/25 150,000

25/26 1,100,000

26/27 1,200,000

27/28 1,000,000

TOTAL £3,450,000

# 2. Business Case details

Project Name	Sewerage Treatment Services Improvement Works - Capital Investment
Project Sponsor	Ken Buchan/Matthew Penny
Project Manager	Mark Branson
Service description	Sewerage Services
Partner organisation(s)	NA
Project Reference	TBC

#### 3. Strategic Case

#### 3.1 The proposal

Dorset Council owns and, therefore, is responsible for managing and maintaining thirty-three Sewage treatment assets. These are in east Dorset and service small villages and hamlets. Sites range in type, from septic tanks to sewerage treatment plants.

There are thirteen treatment plants of which eleven are in a poor or very poor condition and are in urgent need of upgrade and replacement. Dysfunctional treatment plants are a pollution and health risk, and sewerage treatment is a highly regulated sector with large fines for environmental discharge breaches.

The following works will be undertaken at the various sites.

- Mechanical and electrical equipment upgrades: New installations and upgrades of Mechanical & Electrical equipment at various sites
- Upgrades to civil engineering and built structures: Upgrades and replacement of civil and built structures at various site. This will include building new structures to expand/add treatment processes where necessary.
- New sewerage pumpstations: Building and commissioning of pump stations to reroute flow and decommission old/obsolete infrastructure, to gain network efficiencies.
- Replacement of prefabricated package plants: Some of the prefabricated package plants that have reached the end of their life and need replacement. Replacements will either be like-for-like; or where appropriate and cost effective, with built structures.

#### 3.2 The case for change

#### 3.2.1 Alignment with commissioner objectives/priorities

Capital expenditure will be used to bring the plants and assets to a standard of performance where environmental pollution risk and health risks are successfully mitigated or eliminated. In turn this will greatly reduce Dorset Council's exposure to potential legal action, by bringing performance within regulatory requirements.

#### 3.2.2 Fit with national policy

The Environment Act 2021 received Royal Assent on 9 November 2021. It imposed "a new duty on government to produce a statutory plan to reduce discharges from storm overflows and their adverse impact, and report to Parliament on progress"

The Government has published a plan to work with water companies, sewerage asset owners and regulators to stop the harm caused by raw sewage from overflows. The overflows discharge reduction plan was published on 26 August, as a requirement of the Environment Act 2021 and sets policy for England only.

#### 3.2.3 Customer user needs – current and future

Noting the customer is defined as the organisation funding the service, as referenced above the improvements will greatly reduce Dorset Council's exposure to potential legal action, by bringing performance within regulatory requirements. The improvement works will also reduce the risk of harm to the environment and the householders and schools who benefit from this service, so by reducing the exposure of Dorset Council to the risk of any future legal actions.

#### 3.2.4 Improvement of current service delivery arrangements

The current revenue budget of £245,000 is allocated for the emptying and disposal of sewerage from the assets owned by Dorset Council. In addition to this budget householders who benefit from the sewerage disposal are charged a fee that does not cover the cost of this service, and members have previously accepted this to be the case. The level of this fee was agreed between the former East Dorset District Council and the householders.

The sewerage emptying and disposal work is contracted out and this work is currently being retendered.

#### 3.2.5 Potential scope for further development/scalability

The potential for these sewerage assets in the former East Dorset District Council area to be transferred to the local water company, as happened in all the other former District and Borough areas in the Dorset Council area, has been explored. Unfortunately, due to the condition and cost of maintaining these assets Wessex Water has declined the potential asset transfer and is under no legal obligation to do so.

#### 3.2.6 Benefits and risks

#### **Benefits**

Benefit Category	Description	Decision- maker / Customer / Market	Financial year benefit is expected to be achieved
Financial benefits	<ul> <li>Reduction in future asset maintenance revenue budget</li> <li>Intervention works now will reduce future capital burden</li> </ul>	Dorset Council	2027

Economic benefits	None	
Climate / environmental benefits	<ul> <li>Reduced risk of environmental pollution</li> <li>Significantly improved levels of quality of treated effluent being discharged to surface and groundwater.</li> </ul>	2027
Customer benefits	Efficient sewerage disposal from the houses and schools within the system	2027
Efficiency benefits	Improved operating performance resulting in improved optimisation of contractor maintenance and tankering.	2027
Equalities benefits		
Other		

#### **Risks**

Risk	Mitigation
Risk of legal action if performance of sewerage services not brought in line with regulatory requirements	Undertake capital works
Supplier delays due to Ukraine conflict / Brexit / COVID / HGV driver shortage / shipping container shortage.	Contingency built into budget
Overspend due to increased cost of building supplies or other as yet unidentified issues.	Contingency built into budget
Disruption to services whilst work is undertaken	Phased works enable services to continue to operate from building during works

#### 3.2.7 Constraints and dependencies

Release of funding allocated in capital programme

The potential for these sewerage assets in the former East Dorset District Council area to be transferred to the local water company, as happened in all the other former District and Borough Council areas within the Dorset Council area has been explored. Unfortunately, due to

the condition and cost of maintaining these assets, Wessex Water has declined the potential asset transfer and is under no legal obligation to do so.

The capital investment in these assets will reduce the future maintenance burdens at the sites where improvements take place.

The householders who financially contribute to the waste disposal will receive a better service for their contribution and will reduce the risks to their health of living with a failing sewerage system.

#### 4. Economic Case

#### 4.1 Appraisals of costs and benefits

The main benefit is to the householders and schools who are part of the existing failing sewerage system inasmuch that they will have a functioning system that reduces the risk to their health.

The Environment Agency, as the Government body responsible for environmental pollution, will benefit by having reduced risk of pollution in the Dorset Council area as well as significantly improved quality of discharge back into both surface water and ground water.

At the moment attempts to quantify the benefits in investment terms of Payback Period or Internal Rate or Return, will not be accurate. The assets do generate an income through sewerage tariffs being levied, but those tariffs have to be revised. Capital expenditure will result in a reduction in repairs spending, while prolonging the life of the assets. In addition, capital expenditure will immediately mitigate risks of financial loss through environmental fines. Failure of assets, due to aged components and infrastructure, may lead to environmental fines that can be quite substantial. All capital expenditure will certainly contribute to the protection of the environment against pollution, as well as the health of the community.

These benefits include the following:

- Protection of the natural environment against sewage pollution
- Protection of community health against sewage pollution
- Quality of living is improved through improved sanitation services

Performance indicators will be introduced following completion of the capital investment to measure how the success of this investment. It is proposed that the following KPIs are used:

- Number of sewerage assets operating at 80% efficiency
- Number of discharge consent conditions met at 100%

#### 4.2 Critical success factors to achieving the Economic Case

Release of capital funding

Construction of improved sewerage systems

#### 4.3 Risk assessment

There is a significant risk to Dorset Council if the funds are not released as the assets are currently not meeting their statutory compliance requirements and the EA are increasing the number of inspections completed on companies providing this service. A team is now in place to manage

these assets and a contractor is in place for the tankering and maintenance but in order to meet the statutory obligations the assets must be upgraded.

#### 5. Commercial Case

#### 5.1 Procurement strategy

Given the value of construction works involved with the project, either the Highways term contract or an open tender would be used. Each of the sites being upgraded will be managed as an individual project within this overall project. Potential savings from tendering all works together rather than individually will be explored at the start of the project.

#### Pricing mechanism:

Competition between contractors within the given Lot, to include assessment on value for money and quality.

#### Benefits:

Range of contractors available to tender within the given lot.

#### Risks:

Recent inflation increases are likely to result in material costs and framework rates being higher than the agreed priced schedule of rates.

#### 5.2 Contractual arrangements

Once the successful contractor has been awarded the work, construction contracts will be prepared and signed by the successful contractor and the Council as Employer.

The project will follow a NEC Contract without quantities.

Instructions and payments will be made through the NEC contract as and when required to ensure the smooth running of the project when on site.

#### 5.3 Charging mechanism

Once the contract has been signed by all parties, the construction works will follow a typical construction pathway. Works will be valued on a monthly basis by the project administration team and valuation certificates will be prepared based on the works completed on site at that stage.

Payments will then be made from the allocated project account to the main contractor.

The project will also carry a project contingency and optimism bias to ensure that any unknows or risks can be funded should funds be required.

# 6. Financial Case

# **6.1** Capital and revenue requirements

Description	Value	Start date	End date
Capital investment	£3,450,000	2024	2028

# **6.2** Resource requirements

What is it for?		When is th	e cost incurred?		
(equipment, facilities, external expertise etc)	Year 1 2024/25	Year 2 2025/26	Year 3 2026/27	Year 4 2027/28	
Construction (inc Optimism bias)		970,000	1,035,000	880,000	
Design & Fees	110,000	80,000	100,000	70,000	
Licencing and authorisation	40,000	50,000	65,000	50,000	
Total	150,000	1,100,000	1,200,000	1,000,000	

Funding currently se	ecured (if	any)												
Where is it from?	nere is it from? When will the money be available?													
(Grant, revenue budget, capital budget – include cost centres if known)	Year 1 2023/24								Year 3 2025/26			Year 4 2026/27		
Total														
Total														
Staff Resources		•												
					Wh	en ar	e nev	v staf	f nee	ded?				
			Yea	ar 1			Yea	ar 2			Year 3			
Service Area/Function	FTE's	Q1	Q2	Q3	Q4	Q1	Q2	Q3	Q4	Q1	Q2	Q3	Q4	
Total														

Balance of funding requested								
Year 1 Year 2 Year 3 Year 4 2024/25 2025/26 2026/27 2027/28								
Total	150,000	1,100,000	1,200,000	1,000,000				

#### 6.3 Impact on income and expenditure account

#### 6.4 Financial benefits

#### 6.4.1 Financial benefits table

Description	Benefit	Benefit	Benefit	Benefit	Cost	Who is	Has the
Please include:  How the saving is calculated  Whether the saving is revenue or capital	Year 1 2023/24	Year 2 2024/25	Year 3 2025/26	Year 4 2026/27	Centre / Budget affected?	the current budget holder?	budget holder agreed to the saving? (Y/N)

#### 6.4.2 Requirements in order to realise savings

It is not anticipated that there will be any savings

#### 6.5 Non-financial benefits

The <u>Dorset Council Plan 2022-2024</u> identifies 5 strategic priorities, of which this project contributes to:

#### • Creating stronger healthier communities

The risk of pollution to householders and schools is greatly reduced by having a functioning and well-maintained sewerage system

The risk of ill health to householders and teaching staff and children is greatly reduced by having a functioning and well-maintained sewerage system

#### • Protecting our natural environment, climate and ecology

The risk of pollution to the surrounding environment, eco-systems and water courses is significantly reduced by having a functioning and well-maintained sewerage system

This will be monitored by Performance indicators that will be introduced following completion of the capital investment to measure how the success of this investment. It is proposed that the following KPIs are used:

- Number of sewerage assets operating at 80% efficiency
- Number of discharge consent conditions met at 100%

#### 7. Management case

The management case demonstrates that the project is capable of being delivered successfully, in accordance with recognised best practice.

This section requires the project to demonstrate that there are robust arrangements in place for project management, change management and contract management, the delivery of benefits and the management and mitigation of risk (you could include a risk and benefits register as appendices).

It also requires the project team to specify the arrangements for monitoring during implementation and for post implementation evaluation, and the contingency plans for risk management.

#### 7.1 Programme and project management plans

A project delivery team will be established including colleagues from Sewerage Services Management team, Assets & Regeneration and IT.

A project manager will report into a project sponsor (FCERM Service Manager), project highlight reports will be supplied to EWB HoS and Place Services Board. Where appropriate project risks and issues will be escalated to PSP AMG.

#### 7.2 Change management arrangements/requirements

n/a

#### 7.3 Approach to management and delivery of benefits

The project manager will maintain a project delivery plan, with milestones, which they will report against in regular project highlight reports to the project sponsor, EWB HoS and Place Services Board.

#### 7.4 Approach to risk management

The project manager will maintain a risk register and issues log and will report against these in regular project highlight reports to the project sponsor. Where appropriate risks and issues will be escalated via the project highlight report process to A&R SMT, and PSP AMG as necessary.

#### 7.5 Monitoring during implementation

The project manager will maintain a project delivery plan, with milestones, along with a budget tracker and a project pack which they will report against in regular project highlight reports to the project sponsor, EWB HoS and Place Services Board.

#### 7.6 Post implementation evaluation arrangements

Performance indicators will be introduced following completion of the capital investment to measure how the success of this investment. It is proposed that the following KPIs are used:

- Number of sewerage assets operating at 80% efficiency
- Number of discharge consent conditions met at 80%

#### 7.7 Contingency arrangements/exit strategy

N/A for this type of investment

#### 8. Conclusions and salient issues for further consideration

#### 8.1 Conclusions

Dorset Council inherited failing sewerage infrastructure from the former East Dorset District Council that has reached the end of its useful life. If capital is not invested to upgrade this infrastructure, resident's health is at risk, as is the risk of polluting the surrounding ground water.

This business case seeks approval of the £3,450,000 allocation in the capital programme 24/25 to 27/28, and draw down of the funds.

#### 8.2 Salient issues for consideration

If Dorset Council does not upgrade the sewerage systems that it owns there is a very high risk of a fine being imposed by the Environment Agency.

# **Dorset Council**

# Business Case Greenhill Seawall Reconstruction

05/11/2024

1.0

# **Contents**

1.	Executive Summary	3
2.	Business Case details	5
3.	Strategic Case	6
4.	Economic Case	9
5.	Commercial Case	60
6.	Financial Case	61
7.	Management case	644
8.	Conclusions and salient issues for further consideration	65
9.	Appendices	125

# **Document Control**

Document Title	Greenhill Seawall Reconstruction Business Case
Version	1.0
Author	Antonio España Zamora
Date	05/11/2024

Further copies from	N/A

#### 9. Executive Summary

Dorset Council is responsible for coastal infrastructure renewal in many coastal conurbations, both as landowner and as Coastal Protection Authority. Much of the coastal infrastructure protects properties and businesses from flood or erosion risk, yet is aging and in need of renewal or significant repair. The coastline also suffers repeated damage from the effects of storm events that are either emergency or urgent works; and require swift action to stabilise and prevent failure of coastal defences.

The council has a statutory responsibility to maintain these assets as the coastal protection and harbour authority.

Greenhill beach is located along Weymouth seafront, between The Bandstand (southern end) and Greenhill Groyne (northern end). The area can be found using coordinates: E368370, N080134. Nearest post code is DT4 7RN. Location can be seen in Figure 1.



Figure 1. Works Location.

Initially constructed around the late 1800s or early 1900s, the current seawall is beyond its design life. After many decades exposed to wave action and marine environment, its condition progressively deteriorated. Routine repairs and reinforcing works have taken place over the years, but the wall could not sustain the last iteration of works.

In March 2024, the seawall suffered catastrophic damage leading to its partial collapse. Dorset Council acted quickly and secured the area for the summer months to ensure that both visitors and residents could still enjoy the area, while no more damage was caused in the vicinity. However, the site needs to be brought back into a fit permanent state and reinstatement of the 145 meter section is now necessary.

The works will comprise the replacement of existing temporary arrangements with the installation of precast concrete units that will secure the area for the future. Beach reprofiling will also take place. The works will take approximately 5 weeks to complete.

Existing arrangements are displayed on Figure 2.



Figure 2. Current situation (14/10/2024).

# 10. Business Case details

Project Name	Greenhill Seawall Reconstruction
Project Sponsor	Ken Buchan
Project Manager	Antonio España
Service description	Coastal Protection
Partner organisation(s)	DC Highways
Project Reference	2024WEY01

#### 11. Strategic Case

#### 8.3 The proposal

To undertake reinstatement works comprising the following in line with the council's statutory responsibility as the coastal protection and harbour authority:

- Removal of unsuitable temporary arrangements
- Supply and install of precast concrete wall units.
- Infilling and surfacing of the promenade behind the wall
- Beach reprofiling.

The proposed works will sustain the condition of the seawall for the future.

#### 8.4 The case for change

#### 8.4.1 Alignment with commissioner objectives/priorities

Dorset Council is responsible for coastal infrastructure renewal in many coastal conurbations, including Weymouth, both as landowner and as Coastal Protection Authority.

The council has a statutory responsibility to maintain these assets as the coastal protection and harbour authority.

Failure to undertake the reconstruction works at Greenhill Seawall will result in the diminishing of the capacity of the coastal defences to fulfil their function. Should the defences be breached during a storm, the promenade and properties. This area is also considered part of the working Weymouth Harbour

#### 8.4.2 Fit with national policy

#### **National Legislation**

Dorset Council is established as a Coastal Risk Management Authority, a Flood Risk Management Authority and as a Competent Harbour Authority, by the following acts.

- Coast Protection Act 1949
- Flood and Water Management Act 2010
- Pilotage Act 1987

As such the council has a statutory responsibility to maintain coastal, flood and harbour infrastructure as the competent authority. The proposed works will fall within this category of responsibility.

#### **Shoreline Management Plan**

The Shoreline Management Plan is a national policy and plan, which dictates the level of intervention to be undertaken by management authorities along the coast. For Weymouth frontage, the policy dictates a *Hold the Line* level of intervention. This means that Dorset Council has the responsibility to maintain the sea defences and infrastructure in that policy area.

The proposed construction works therefore completely align with the national policy intentions.

#### 8.4.3 Customer user needs – current and future

Noting the customer is defined as the organisation funding the service, as referenced above the improvements will greatly reduce Dorset Council's exposure to potential legal action, by fulfilling the council's statutory obligations.

The improvement works will also reduce the risk of damage to residential, commercial properties and businesses that would otherwise be at increased risk of coastal erosion. Thereby reducing the exposure of Dorset Council to the risk of any future legal actions.

The works will also reduce the likelihood of future damage that can cause health and safety problems to the residents and/or visitors.

#### 8.4.4 Improvement of current service delivery arrangements

The improvement works will reduce the risk of damage to residential, commercial properties and businesses that would otherwise be at increased risk of coastal erosion.

#### 8.4.5 Potential scope for further development/scalability

The whole Weymouth frontage needs seawall replacements in the short to medium term. A comprehensive business case is being developed for that purpose. This section of wall requires immediate action.

#### 8.4.6 Benefits and risks

Benefit Category	Description	Decision- maker / Customer / Market	Financial year benefit is expected to be achieved
Financial benefits	<ul> <li>Reduction in future asset maintenance revenue budget</li> <li>Intervention works now will reduce future capital burden</li> <li>Stabilisation of Harbour and leaseholders of kiosks</li> </ul>	Dorset Council	24/25

Economic benefits	<ul> <li>Reduced risk of erosion damage to properties and businesses in the vicinity of the area</li> </ul>	Customer / Market	24/25
Climate / environmental benefits	Reduced risk of coastal erosion	Customer / Market	24/25
Customer benefits	<ul> <li>Reduced risk of erosion damage to properties and businesses in the vicinity of the area.</li> <li>Better beach condition for residents and/or visitors</li> </ul>	Customer / market	24/25
Efficiency benefits	• None		
Equalities benefits	<ul> <li>Improved beach condition to aid the transient of sight impaired people.</li> </ul>	Customer / market	24/25
Other			

Risk	Mitigation
Risk of damage to residential, commercial and business premises	Undertake capital works
Risk of injury / death due to coastal erosion	Undertake capital works
Disruption to the use of the beach as an amenity asset	Undertake the works during Winter
Reputational risk to DC due to existing condition of their asset.	Undertake capital works
Risk of injury due to trip hazards caused by the existing condition	Undertake capital works
Reputational risk to Dorset Council of failing to act	Undertake capital works
Overspend due to increased cost of building supplies or other as yet unidentified issues.	Contingency built into budget

# 8.4.7 Constraints and dependencies

Release of funding allocated in capital programme.

FCERM colleagues are liaising with Weymouth Town Council that manage Greenhill Beach as an amenity asset to ensure they are informed on when the area will be reinstated.

#### 12. Economic Case

#### 9.1 Appraisals of costs and benefits

The costs of the works are as follows:

Greenhill Seawall Reconstruction		
Professional/Consulting Fees	£	11,000.00
Construction	£	120,000.00
Risk Contingency	£	29,000.00
TOTAL EXPENDIT	URE £	160,000.00

The project is fully costed and agreed with the appointed contractor (DC Highways). As such, no significant contingency has been built into the project. Weather conditions may impact the delivery programme.

The benefits of undertaking the works include:

- The material protection of residential, commercial properties and businesses that would otherwise have been at increased risk of Coastal Erosion.
- Protection of commercial and tourism activities that will be allowed to continue and grow.
- Quality of living and community will be preserved and promoted.
- Promotion of the safety and confidence of the public, when using the public spaces in which the infrastructure is situated.
- Cut back on revenue expenditure. Should capital funding not be approved, it would
  increase the demand on revenue maintenance spend, to mitigate some of the required
  work. However, revenue budgets cannot adequately cover the required improvement
  costs and therefore asset decline will continue as a result. Capital expenditure would
  increase the life of the asset by reinstating existing damages and halting further decline.
  Benefit is therefore derived both from an increased useful life, as well as the decrease in
  the need for revenue maintenance expenditure.

#### Performance indicators

- Measure technical work against the designs and specifications
- Track budget and expenditure
- Project management

#### 9.2 Critical success factors to achieving the Economic Case

Release of capital funding Completion of emergency works

#### 9.3 Risk assessment

See section 3.2.6. A project risk register has also been included in Appendix A.

#### 13. Commercial Case

#### 10.1 Procurement strategy

The consulting services were procured through Comensura and Ramboll was appointed.

Main contractor is DC Highways. They started the reinforcement works back in March and have been kept engaged to ensure that the construction is completed in the most efficient manner.

#### 10.2 Contractual arrangements

Contractual arrangements with Ramboll are defined by the standard terms and conditions defined on the Comensura framework.

No special contractual arrangements with DC Highways as it is an internal department. DC Highways will employ members of their supply chain to deliver the works. Instructions and payments will be made through the Highways standard contract as and when required to ensure the smooth running of the project when on site.

#### 10.3 Charging mechanism

DC Highways will recharge their expenditure through the standard internal process. Payments will then be made from the allocated project account to the contractor.

# 14. Financial Case

# 11.1 Capital and revenue requirements

Description	Value	Start date	End date
Capital Investment—Greenhill Wall Reconstruction (capital budget transfer from M-EN-600135)	£160,000	Jan 25	Feb 25

# **11.2** Resource requirements

Total funding required								
What is it for?		When is the cost incurred?						
(equipment, facilities, external expertise etc)	Year 1 2024/25	Year 4 2027/28						
Professional / consulting fees	£11,000							
Construction	£120,000							
Contingency	£29,000							
Total	£160,000							

Funding currently secured (if any)								
Where is it from?	When will the money be available?							
(Grant, revenue budget, capital budget – include cost centres if known)	Year 1 2024/25	Year 2 2025/26	Year 3 2026/27	Year 4 2027/28				

Total	£5	0,000											
Staff Resources													
					Wh	en ar	e nev	v staf	f nee	ded?			
			Yea	ar 1			Yea	ar 2			Yea	r 3	
Service Area/Function	FTEs	Q1	Q2	Q3	Q4	Q1	Q2	Q3	Q4	Q1	Q2	Q3	Q4
Total													

Balance of funding requested								
	Year 1 2024/25	Year 2 2025/26	Year 3 2026/27	Year 4 2027/28				
Total								

# 11.3 Impact on income and expenditure account

### 11.4 Financial benefit

#### 11.4.1 Financial benefits table

Description	Benefit	Benefit	Benefit	Benefit	Cost	Who is	Has the
Please include:  How the saving is calculated  Whether the saving is revenue or capital	Year 1 2013/14	Year 2 2014/15	Year 3 2015/16	Year 4 2016/17	Centre / Budget affected?	the current budget holder?	budget holder agreed to the saving? (Y/N)

#### 11.4.2 Requirements in order to realise savings

It is not anticipated that there will be any savings, however the project will produce significant cost avoidance, as doing nothing will result in further expenditure should further sections of the wall fail.

#### 11.5 Non-financial benefits

The <u>Dorset Council Plan 2022-2024</u> identifies 5 strategic priorities, of which this project contributes to:

#### **Driving economic prosperity - Dorset Council**

Failure to address the required emergency works will result in a negative impact on economic prosperity in West Bay.

#### Protecting our natural environment, climate and ecology

Should the wall fail, this would have a negative impact on the natural environment.

#### Becoming a more responsive, customer focused council - Dorset Council

Failure to address the required emergency works will negatively impact on Dorset Council residents. Failure to act would not contribute to the ambition of being responsive to our customers (be these individuals or businesses).

#### 15. Management case

#### 12.1 Programme and project management plans

The project team comprises of key roles as defined on the Construction Design and Management Regulations 2015:

Principal Contractor: DC Highways

Principal Designer: Ramboll

Client: DC FCERM

A project manager representing the client will report into a project sponsor (Head of Service). Project manager will also liaise with key stakeholders and DC communications.

#### 12.2 Change management arrangements/requirements

N/A

#### 12.3 Approach to management and delivery of benefits

The project manager will maintain a project delivery plan, with milestones, which they will report against in regular project meetings and highlight any concerns to the Head of Service.

#### 12.4 Approach to risk management

The project manager will maintain a risk register and issues log and will report against these in regular project meetings. Where appropriate risks and issues will be escalated to the Head of Service.

#### 12.5 Monitoring during implementation

The project manager will maintain a project delivery plan, with milestones, which they will report against in regular project meetings and escalate to the Head of Service where appropriate.

#### 12.6 Post implementation evaluation arrangements

**Key Performance Indicators** 

- Measure technical work against the designs and specifications
- Track budget and expenditure
- Project management

#### 12.7 Contingency arrangements/exit strategy

Current temporary works are the contingency arrangements until the permanent works are implemented. Weather shall be monitored to ensure that the works are not carried out during storms or adverse weather.

# 16. Conclusions and salient issues for further consideration

#### **13.1** Conclusions

This business case describes essential reinstatement works to keep the efficacy of current coastal erosion defences. The works are considered relatively urgent.

This business case seeks approval to use £160,000 of funds currently allocated to a completed capital project under code M-EN-600135.

#### 13.2 Salient issues for consideration

<u>Note:</u> There are numerous business case models that can be used to demonstrate the need for your project to a commissioner. This business case template is designed according to HM Treasury's Five Case Model. For further information, please see the detailed Green Book supplementary guidance by clicking <u>here</u>.

# **Dorset Council**

# Business Case Children's Social Care Residential Sufficiency

January 24

Foster and Kinship Carers Adaptations
Capital Fund

# **Contents**

1. Executive Summary	86
2. Business Case details	89
3. Strategic Case	89
4. Economic Case	96
5. Commercial Case	98
6. Financial Case	104
7. Management case	105

- 8. Conclusions and salient issues for further consideration Error! Bookmark not defined.
- 9. Appendices **Error! Bookmark not defined.**

# **Document Control**

Document Title	Foster and Kinship Carers Adaptations Capital Fund
Version	V5 for inclusion in the Cabinet paper
Author	Jo Twine
Date	5 <sup>th</sup> November 24
Further copies from	Jo Twine

#### 1. Executive Summary

This report sets out the business case for a £1M capital fund to be created by Dorset Council for the financial year 24/25 to invest in foster carers and kinship homes to address housing related barriers to children having "a loving, safe and stable home"\*, to keep families together\*\*and for social care placement cost avoidance.

This business case addresses a need that is not in scope of any other existing or emerging business case across Dorset, so has been brought forward as a discrete business case for consideration as part of 24/25's capital budget setting. Having this fund in place, will allow the Fostering and Adoption teams to work differently with existing and newly recruited foster carers, kinship carers and adopters to meet the needs of children and families from the date of approval as it will take some time to develop specific proposals and finalise the optimum commercial arrangements with colleagues in finance, procurement and legal.

It is expected that a variety of proposals in different circumstances will be developed, as all families and children's needs are different and that these will test the effectiveness of this fund in practice in Dorset and its impact on the placements budget before any further investment might be made by Dorset. Many other authorities have had funds to achieve this outcome for some years and so there is learning in the sector that Dorset can benefit from. Capital can be spent on land, construction works, vehicles and ICT hardware.

Assets and capital can create the settings needed to achieve Dorset's ambition to keep children with their families and extended families. The pace and scale of supporting Dorset residents to adapt and extend their property to meet the needs of their extended family and Dorset's children and young people must be increased. Assets and capital can also reduce running costs and so save revenue in two ways – firstly through carbon and energy efficiency and secondly, fitness for purpose as safe accommodation and appropriately designed accommodation, reduces the risk of harm to children and young people and the staff or family help needed to meet need.

In addition, it is proposed that the evaluation of impact of this fund will be included in the Families First for Children Pathfinder (FFfCP) programme. The FFfCP programme will seek a capital contribution for local authorities from government in future for this purpose. The Dorset £1M capital fund will demonstrate the impact on children, young people and families that this investment can have and the cost avoidance in each case too.

#### The key issues for this business case are:

How to deliver investment at speed to foster carers to meet need as it arises – time is
of the essence when keeping families together, especially at times of crisis, so
governance must be robust and at pace. Adopting a similar approach as currently
used for the Disabled Facilities Grant, which is an outsourced service that delivers
£5M pa of grant funding.

- How to protect Dorset Council's investment in foster carers properties in a proportionate, enforceable, and timely way and consider how to avoid attracting VAT liabilities to the Council.
- How we will use this Dorset commitment to seek additional funding from the DfE,
   DLUHC and Innovate UK funding as part of the Families First for Children programme.

It responds to recommendations from the <u>Independent review of children's social care</u>, the Child Safeguarding Practice Review Panel report on <u>child protection in England</u> and the <u>Competitions and Market Authority's market study of children's social care provision</u>. The pathfinder will test delivery of key strategy commitments.

\*\*The Safeguarding Families Together programme.

There is much existing activity across Dorset Council to address housing, including the list below which this paper has been coordinated with.

### Existing programmes:

- Foster Carers Adaptations Policy, approved by CSLT in December 23 as the basis of this business case. Attached at Appendix 1 of this business case.
- Kinship carers accommodation
- Children's Services Residential Sufficiency programme 2024-27
- Permanence Strategy
- Mockingbird programme
- Housing Strategy
- Supported Accommodation capital programme.
- Birth to Settled Adulthood programme.
- Building Better Lives programme.
- Children and Adult Mental Health services (Tier 3.5 in partnership with the NHS).
- Single homeless accommodation bid that has been submitted
- Supported Lodgings
- Shared Lives programme

# Introduction and purpose of this strategy

Dorset Council is committed to supporting a child's right to family life and we are focused on providing homes, settings, and services that:

<sup>\*</sup>The Families First for Children Pathfinder programme was announced in February 2023 as part of the government's children's social care implementation strategy, Stable homes, built on love.

- Support families to care for their own children preventing the need for children to enter the care system.
- Support extended families to care for children through kinship care arrangements.
- Support children to live in a family setting wherever possible when in care.
- Provide loving and stable homes for children while they are in our care.
- Provide high quality and safe accommodation for care leavers.

The Children's Services' family includes Dorset's children, young people and their families who need suitable and affordable housing to provide "a loving, safe and stable home"\* and to keep families together \*Families First for Children programme. As children grow up into young adults and to keep siblings together it is important to address housing related barriers.

This might be foster carers or kinship carers who need additional space in their homes to keep siblings together for example. The parents, families and carers provide the love, but a safe and stable home is also crucial. Poor and inappropriate housing or homelessness always results in poor outcomes for children and their families. While the Families First for Children programme will address the carers and the process, the housing issues must be addressed at the same time if the outcomes of the programme are to be achieved.

The protected characteristic in Dorset's equalities assessments of being a care-leavers are testament to challenges these young people have faced. This programme and investment that will allow foster carers and adopters to keep children in their homes, will result in better outcomes for children currently in care when they become care leavers. Their life chances will be improved because of the stability this fund will provide and they will cost Dorset less. Any parent of a teenager for example, will know how important that second bathroom, or garage, or garden, or loft space is to promote independence, while still providing support as young people mature and learn about life. If a child or young person has any Special Educational Needs and/or Disabilities then adapting homes to promote independence is especially important to support their transition into adulthood.

Work on the residential sufficiency strategy is ongoing with children, young people and carers and partners such as health, third sector and the private sector. The residential strategy may make additional proposals in due course, but this business case is concerned only with the foster and kinship carers' adaptations capital programme.

The development of the residential sufficiency strategy will include a thorough study of existing Dorset capital programmes to strengthen and increase collaborative working that already exists with adults, housing and the other programmes as set out above. In addition, the strategy will develop creative asset and capital-based models that self-fund, avoid cost or raise income for consideration to fund any future needs identified for residential sufficiency. It is acknowledged that there is no additional capital available without being self-funding or providing an evidence-based return on investment.

The purpose of this capital investment is to meet the needs of children in care in a loving, safe and stable home. This approach is tried and tested across the country, but to be delivered quickly

enough to have the impact needed, lessons can be learned about the approach to the commercial elements of the transaction from elsewhere. A high level of trust is placed in our foster carers when they provide a home for a Dorset child, so a light touch is proposed with this fund that is both quick and reflects the trust and commitment between us.

### 2. Business Case details

Project Name	Foster and Kinship Carers homes adaptations
Project Sponsor	Theresa Leavy
Project Manager	Jo Twine
Service description	Social care placements cost avoidance
Partner organisation(s)	Individual kinship and foster carers and supply chain partners
Project Reference	5 <sup>th</sup> November 24

### 3. Strategic Case

The Strategic Case demonstrates that the proposed investment fits with the strategic direction of meeting the needs of children in care. The strategic case is based on a robust and evidence-based case for change where children stay in kinship arrangements, or if in care are fostered in family settings, rather than in children's homes. These foster carers also live in Dorset, which also avoids placements outside of Dorset, sometimes long distances away. Dorset staff must travel to support these children and care leavers, wherever they may have been placed. The change from children's homes to kinship arrangements and fostering is required as the outcomes for children in care and care leavers are not good enough. Having the loving, safe and stable home that the Families First for Children Pathfinder also requires can be achieved through this investment. It is anticipated that with this investment children will be happier, healthier and achieve and attain more. The full residential business case can evaluate and measure the full societal impact of these proposals.

### 3.1 The proposal

The proposal is for a £1M capital fund to be created by Dorset Council for the financial year 24/25 to invest in foster carers homes to address housing related barriers to children having "a loving, safe and stable home"\*, to keep families together, including in kinship arrangements\*\*and for social care placement cost avoidance.

This business case addresses a need that is not in scope of any other existing or emerging business case across Dorset, so has been brought forward as a discrete business case for

consideration as part of 24/25's capital budget setting. Having this fund in place, will allow the Fostering and Adoption teams to work differently with existing and newly recruited foster carers and adopters to meet the needs of children and families from the date of approval as it will take some time to develop specific proposals. It is expected that a variety of proposals in different circumstances will be developed, as all families and children's needs are different and that these will test the effectiveness of this fund in practice in Dorset and its impact on the placements budget before any further investment might be made by Dorset. Many other authorities have had funds to achieve this outcome for some years and so there is learning in the sector that Dorset can benefit from.

In addition, it is proposed that the evaluation of impact of this fund will be included in the Families First for Children Pathfinder (FFfCP) programme. The FFfCP programme will seek a capital contribution for local authorities from government in future for this purpose. The Dorset £1M capital fund will demonstrate the impact on children, young people and families that this investment can have and the cost avoidance in each case too.

### The key issues for this business case are:

- How to deliver investment at speed to foster carers to meet need as it arises time is
  of the essence when keeping families together, especially at times of crisis, so
  governance must be robust and at pace. Adopting a similar approach as currently used
  for the Disabled Facilities Grant, which is an outsourced service that delivers £5M pa of
  grant funding.
- How to protect Dorset Council's investment in foster carers properties in a proportionate, enforceable, and timely way and consider how to avoid attracting VAT liabilities to the Council.
- How we will use this Dorset commitment to seek additional funding from the DfE,
   DLUHC and Innovate UK funding as part of the Families First for Children programme.

\*The Families First for Children Pathfinder programme was announced in February 2023 as part of the government's children's social care implementation strategy, <u>Stable homes</u>, <u>built on love</u>.

It responds to recommendations from the <u>Independent review of children's social care</u>, the Child Safeguarding Practice Review Panel report on <u>child protection in England</u> and the <u>Competitions and Market Authority's market study of children's social care provision</u>. The pathfinder will test delivery of key strategy commitments.

\*\*The Safeguarding Families Together programme.

### 3.2 The case for change

### 3.2.1 Alignment with commissioner objectives/priorities

The new residential sufficiency strategy sets out the Dorset Promise, as set out below, which sets out commissioner objectives and priorities.

"It takes a community to make a difference to the lives of our care experienced children and young people.

In making this promise to you, we share our responsibilities by working with people who can help make this happen.

We will do this by:

- Keeping our word. Being honest, kind and reliable
- Listening to you and involving you
- · Working with you
- Helping you to be safe
- Supporting you with your health and wellbeing
- Supporting you to live your life by providing you with opportunities and activities, and celebrating your achievements
- Helping you to have aspirations for your future
- Supporting you to be steady and settled as adult

You can see our full promise on the Council's website The Dorset Promise - Dorset Council.

Dorset Council is committed to supporting a child's right to family life and we are focused on providing homes, settings, and services that:

- Support families to care for their own children preventing the need for children to enter the care system.
- Support extended families to care for children through kinship care arrangements.
- Support children to live in a family setting wherever possible when in care.
- Provide loving and stable homes for children while they are in our care.
- Provide high quality and safe accommodation for care leavers.

Keeping children in care within or as close to Dorset and with families – in kinship arrangements or with foster carers is the priority. Not only does it mean the child is able to retain and gain support from important relationships with people within their community, but also means Dorset staff don't need to travel so far to provide support to Dorset's children in care's needs. This strategy will mean cost avoidance in the short term in terms of staff savings – time and travel costs saved, but more importantly because a care leaver will have grown up in a loving, safe and stable home they will be supported throughout their lives as they grow with their community and will require less Dorset Council help. This cost avoidance over the long term is significant.

### 3.2.2 Fit with national policy

# Our legal duties

There are a range of legal duties associated with an overall 'Sufficiency Duty' on local authorities as part of the Children Act, 1989, to secure accommodation for children in their care within the local authority area:

- Section 17(1) sets out the general duty of a local authority to provide a range and level of services to children in need and their families in a local area that are appropriate to their needs
- Section 20 requires local authorities to provide accommodation for children in need within the area if they appear to require accommodation.
- Section 21 requires a local authority to accommodate certain children who are remanded or who are subject to a criminal court order.
- When deciding on the most appropriate placement, Section 22 requires a local authority to give preference to a placement with a relative, friend or other person connected with the child and who is also a local authority foster parent.
- Section 22C sets out additional factors which must be taken into consideration when deciding the most appropriate placement:
  - Allowing child to live near their home.
     Not disrupting child's education/training
     Enabling the child and other sibling to live together.
  - o Meeting the needs of disabled children
  - Providing accommodation in the local authority area unless that is not reasonably practicable.
- The Children and Social Work Act 2017, extends the duties on all local authorities to have regard to a set of Corporate Parenting Principles when exercising their functions in relation to children in care and care leavers up to the age of 25.

### National Strategy: Stable Homes Built on Love

Following an <u>Independent Review of Children's Social Care</u>, the government published a new strategy <u>'Stable Homes Built on Love'</u>, which brings forward a range of plans to reform how children's social care is delivered and has changed the national context for social care placement sufficiency. These reforms are being tested through a number of different pathfinders, the most relevant of which to this strategy are the 'Families First' and 'Regional Care Cooperative' pathfinders.

### Families First

Dorset Council has been invited to be a pathfinder authority to implement the reforms under the Families First for Children programme, the key strands of which are:

- Family Help establishing locally based multi-disciplinary teams that work
  collaboratively with partners to provide intensive, non-stigmatising and effective
  support that is tailored to the needs of children and families.
- Child Protection a more specialised service response involving workforce transformation.

- Family Networks greater use of family care and support, with earlier use of family group decision-making, with support to enable more children to live at home or to transition into kinship care.
- Safeguarding Partners greater clarity on multi-agency roles and responsibilities, and an increased role for education providers.

We will work on testing and learning from these new approaches over the next 2 years before wider roll out across the country.

### **Regional Care Cooperatives**

Regional Care Cooperatives have been recommended to address challenges with care provision across the country. They are described as a model for providing homes for children where responsibility for planning, commissioning and delivery sits at a regional level, rather than with individual local authorities. The government's intended outcome of this approach is improved planning which increases the available number of care placements and enables local authorities to manage the care market. Regional areas have been invited to participate in these pathfinders. Dorset Council, along with 13 other local authorities in the South-West has expressed an interest in becoming a regional care cooperative and have moved to phase 2. Regional Care Collaboratives will be required to focus on the following activities:

- 1. Carrying out regional data analysis and forecasting future needs of homes for children in care, in partnership with health and justice.
- 2. Developing and publishing a regional sufficiency strategy setting out current provision and action to fill gaps.
- 3. Market shaping, working as one customer with providers to address local needs, improve value for money and commission the care places required from external providers. This should include responding to the recommendation from the Child Safeguarding Practice Review Panel report on safeguarding children with complex needs in residential settings "to improve commissioning for children with disabilities and complex health needs", in conjunction with health partners.
- 4. Recruiting foster parents through a regional recruitment support hub and improving the support offer to both new and existing foster parents. The RCC could also include support for foster parents through involvement of regional health partners, e.g. named nurse for children in care, potentially to help address skills needs around providing trauma-informed care.
- 5. Developing new regional provision where gaps have been identified.

#### 3.2.3 Customer user needs – current and future

# Our Care Family

Snapshot October 2023 (turn into infographic)

- Our children in care:
- o 465 children in our care

- 399 children from Dorset
- ☐ 66 unaccompanied children
- o 49 of our children in care have a disability
- The majority of our children in care (77%) are White or White British with 23% from Black and Minority ethnic groups
   The care we provide:
- Our children in care are most likely to be living with foster carers (310, 67%)
   58 children are living with connected carers
   53 children are living in residential children's homes
- Half of our unaccompanied children live in supported accommodation
   196 children in care are living outside Dorset (42%)
- - □ 139 are male
  - □ 164 are female
  - 33 have a disability
  - 79% of our care leavers are White or White British with 21% from

Black and Minority ethnic groups

- 98% of our care leavers are in suitable accommodation
- 60% of our care leavers are in Education, Employment and Training

### 3.2.4 Improvement of current service delivery arrangements

The need for care placements is reducing, so Dorset's strategy and services are working for children and families. However, the costs of providing the necessary support and to so many children outside of Dorset is placing a pressure on social care placements budgets. This investment will start to address this budget pressure and is scalable.

Helping extended family to enter into kinship arrangements is Dorset's priority and the recruitment of foster carers is a persistent challenge. This investment will encourage more people to meet the needs of more children if they have the right setting. For example, an Auntie or Uncle may be able to care for a child with space or when foster carers or kinship carers may work from home, they will need a space suitable for the work. If this is considered a barrier to kinship or fostering by someone, then fixing this capital funded need will make a difference. Any parent of a teenager for example, will know how important that second bathroom, or garage, or garden, or loft space is to promote independence, while still providing support as young people mature and learn about life.

### 3.2.5 Potential scope for further development/scalability

This capital investment fund is completely scalable. One of the intentions is to seek capital finding from central government. The same processes would apply irrespective of the scale of investment. The £1M fund could secure 10-15 new kinship or fostering arrangements. A larger fund would secure more kinship or foster care arrangements in a direct proportion to the investment. Following the evaluation of this pilot scheme, it will be possible to consider the impact of scaling up the fund in future years.

### 3.2.6 Benefits and risks

In this section the benefits for Dorset's children are set out - improved life chances and improved mental health. In the economic and financial sections further benefits are set out.

Building trust is a benefit from this capital fund being approved, as well as a risk. A high level of trust is placed in our foster carers when they provide a home for a Dorset child, so a light touch is proposed with this fund that is both quick and reflects the trust and commitment between us.

Cumbersome, slow and expensive protections such as charges on mortgages for small investments is not proportionate and adds to the transaction costs. This undermines the benefits from the social care placement budget if savings made through reducing transaction costs are then replaced by the transaction costs of commercial staff.

The key risks are ensuring that Dorset Council's investment achieves the outcome sought for the period of the agreement – five years and a proportionate transaction cost and process.

### 3.2.7 Constraints and dependencies

There is much existing activity across Dorset Council to address housing, including the list below which this paper has been coordinated with. These have dependencies to this paper.

In terms of constraints the matter of a Housing Revenue Account for Dorset Council is important. This business case does not propose acquiring homes int Dorset Council ownership and so avoids a dependency to this commercial issue.

A further constraint is the treatment of VAT to the capital fund. VAT is not recoverable on grants awarded to families where they deliver the works themselves. This can make a difference of 20% to the total cost of the works. This business case seeks to keep all options open at this early stage of the pilot scheme so we can fully evaluate and assess all the commercial issues in the round. We will bring back an evaluation report to PSP AMG and CSAM within one year to inform any future funding.

### Existing programmes:

• Foster Carers Adaptations Policy, approved by CSLT in December 23 as the basis of this business case. Attached at Appendix 1 of this business case.

- Children's Services Residential Sufficiency programme 2024-27
- Permanence Strategy
- Mockingbird programme
- Housing Strategy
- Supported Accommodation capital programme.
- Birth to Settled Adulthood programme.
- Building Better Lives programme.
- Children and Adult Mental Health services (Tier 3.5 in partnership with the NHS).
- Single homeless accommodation bid that has been awarded to us and is in delivery now.
- Supported Lodgings
- Shared Lives programme

For example, there may be a need for more supported accommodation arising from the emerging Residential Sufficiency Strategy, but there is an existing framework with capacity and capital funding in place already, so no need to duplicate at this early stage. If further supported accommodation is needed, then it would be better to increase the capital funding for existing programmes rather than create new duplicate ones.

This investment will result in an increase in the number of Dorset foster carers we are able to recruit. If we are able to show that this fund is in place, we can work proactively with prospective foster carers to remove barriers in keeping children with their foster families.

### 4. Economic Case

This section of the Business Case assesses the economic costs and benefits of the proposal to society as a whole and spans the entire period covered by the proposal. Providing children in care with a loving, safe and stable home will mean care leavers are self-sufficient, resilient, employed and contribute to their communities. This is also a very cost-effective set of outcomes for Dorset Council's placement budget and staff costs and travel expenses.

### 4.1 Appraisals of costs and benefits

This investment proposal aims to fix a 'market' challenge of inadequate foster carers to meet the needs of Dorset's children in care. Sometimes small interventions in the home e.g. a garden room can make a big difference to a family and how they all live together. Especially if siblings are to be fostered together.

Foster care is wanted for children, rather than children's homes and is also much cheaper. You can feel the love in Dorset's children's homes, it is palpable. But some are very large and not fit

for purpose, have a certain smell and are not safe enough to promote the levels of independence we want for all Dorset children where appropriate.

The Mockingbird model is in its second year of delivery. Dorset Council's foster families and the young people they look after, have bult a resilient and caring community through four Mockingbird constellations across Dorset. Mockingbird is a global award-winning pioneering programme which nurtures the relationships between children and foster families through each constellation of six to ten satellite families. To avoid foster care placements breakdowns, the support provided by others who are in the same position is invaluable. In most birth families, the extended family provides support, care and respite to parents and young people and this model replicates that.

Through Mockingbird, carers receive non-judgmental peer to peer support and advice and young people build a greater sense of identity and belonging. Young people are also provided with an opportunity to build safe, loving and lasting relationships at eth same time as being able to spend time with other young people who have had similar life experiences.

This business case will offer these constellations of carers the opportunity to address accommodation and setting barriers to meeting Dorset's children's needs. Across a constellation in carers homes, we will seek to meet the needs of more children and young people. The use of capital in this way is revenue cost avoidance.

### 4.2 Critical success factors to achieving the Economic Case

Foster carers need to remain foster carers or adopters for the full five years of the agreement. The quality and standards of foster care and community support has to be high.

Pace at which projects can be agreed by Dorset Council. This has to be balanced by the rigour with which the due diligence is carried out as the primary basis of protecting the Council's investment. It is too costly to effect charges on mortgages in most cases and a typical investment may be £100,000. It is only for investments over £150,000 that this approach would be pursued. Instead of assuming failure of the foster carer, we can assume success.

There are two approaches that could be adopted to deliver the funding and the key difference relates to VAT treatment, as follows:

• The first approach is to grant the capital directly to families and undertake quality assurance and benchmark rates etc. and inspect the works. This activity can all be funded from the capital pot and be procured with full professional indemnity insurance from a local consultancy firm. This would attract the full VAT liability to Dorset Council, which could not be recovered by the Council. This has lower on-costs, but when you take the VAT position into account, this will be different. It also carries different risks e.g. lack of control or visibility.

 The second approach is to manager and deliver the works through an existing provider and contractor who currently works for Dorset Council and delivers the Disabled Facilities Grant.

This would have much higher on-costs but would not attract VAT so may well balance out. This approach would be less risky in commercial aspects but involves Council contractors working with families directly with great sensitivity.

### 4.3 Risk assessment

Risks include the following:

- Young people who are care experienced have historically had worse outcomes than children who are not. The approach to providing a family home should improve outcomes for care experienced children, but there is a risk that they do not.
- That there are two different ways to deliver the investment with different risks that
  must be fully evaluated and debated to agree the optimum approach to delivering the
  scheme.
- That the investment may not secure the length of care that we expect as a return for the investment e.g. five years or as agreed with the foster carers.
- That VAT matters need to be fully explored and understood.
- There being adequate expert and experienced and quality assured local contractors in supply chains able to deliver the works.

### 5. Commercial Case

The Commercial Case demonstrates that the project will result in a viable and well-structured procurement solution as this will only arise when foster carers are fully endorsed and approved to be foster carers. Only then, will families be able to apply to this fund. The home-owner will appoint an approved team to deliver the project complying with all health and safety standards. Procurement will not need to be compliant with public procurement legislation as will be low value and procured directly by the home-owner.

Where the home-owner is a Registered Provider arrangements will be made directly with them to protect the tenancy so as to support permanence for the child or young person.

There are two approaches that could be adopted to deliver the funding and the key difference relates to VAT treatment, as follows:

The first approach is to grant the capital directly to families and undertake quality
assurance and benchmark rates etc. and inspect the works. This activity can all be
funded from the capital pot and be procured with full professional indemnity insurance
from a local consultancy firm. This would attract the full VAT liability to Dorset Council,
which could not be recovered by the Council. This has lower on-costs, but when you

- take the VAT position into account, this will be different. It also carries different risks e.g. lack of control or visibility.
- The second approach is to manager and deliver the works through an existing provider and contractor who currently works for Dorset Council and delivers the Disabled Facilities Grant. This would have much higher on-costs but would not attract VAT so may well balance out. This approach would be less risky in commercial aspects but involves Council contractors working with families directly with great sensitivity.

The commercial aspects of these two options relate to the capacity, quality and scalability of the local small contractor and specialist contractors' markets in the locations where the works are undertaken. This is an opportunity for Dorset Council to support economic growth and social value through its investments – this could be a home *and a job* for a young person if set up in a circular economy structure. How can we squeeze every opportunity out of the funding we have available to us?

We will need to compare the two approaches to test out how each option meets the following criteria.

- Delivery of value for money
- Optimum social value e.g. employment opportunities too
- Delivery of highest quality standard of finished works and highest levels of health and safety and consideration
- Availability of consultants and contractors in a local area
- Availability of materials
- Supply chain market development opportunities start-ups and Dorset artisans
- Pace of delivery

### 5.1 Approval Process

As set out above, there are two different approaches which could be adopted to deliver this programme. One approach is to grant the capital and the other is to procure a contract for a contractor to undertake the works on behalf of Dorset Council, just in kinship or foster carers homes. The main considerations as to which process would work best are.

- Each kinship arrangement or foster carers circumstances will be different so the maximum flexibility for commissioners is required – strategic and economic case
- Transaction costs. financial and management case
- VAT treatment financial case
- Availability and quality of supply chain in locality commercial case

Procurement arrangements for each approach – different in each case – commercial case

Irrespective of the preferred route for delivery, the first stage is always the same.

### **First Stage**

Where a foster carer has applied for funding towards an extension or adaptation, Dorset Council will arrange for a surveyor to inspect the foster carer's property and assess the feasibility of options for the extension or adaptation and process to be followed.

This part of the process is proposed to out-sourced to Millbrook as an extension to their existing contract. We have met with Elspeth Bridges to discuss this possibility and this works particularly well as the current DFG grant is being reduced from £5M to £4M so this funding retains the same level of spend through this competitively procured contract. Discussions have been jointly held between Children's Services and the Housing Team with all partners throughout the development of this business case.

Then there are two options as set out below. The financial aspects of these two options are set out in the financial case.

5.1.1 Kinship and Foster Carers being granted the capital directly, which would mean the unrecoverable VAT would have to be funded by Dorset Council and add 20% to the cost of the project. This is not the preferred route for delivery, but commissioners should have the maximum flexibility for the pilot scheme to have the most impact on children and their families.

Where a foster carer has applied for funding towards an extension or adaptation, Dorset Council will arrange for a surveyor to inspect the foster carer's property and assess the feasibility of options for the extension or adaptation and to determine the process to be followed. This surveyors can be a direct Dorset Council employee or from a contracted prover such as Millbrook.

The Fostering & permanency Service Manager will then discuss the available options with the foster carer so that a preferred option can be agreed.

A financial and affordability assessment of the foster carer will be carried out to confirm whether the foster carer can contribute to the cost of the extension or adaptation if the total cost of the building works and associated costs might exceed the maximum contribution which Dorset Council will agree to. Land Registry searches will be carried out in relation to the foster carer's title to the property to check the legal ownership of the property and to identify any

registered legal charges or restrictive covenants affecting the property. The Council will not consider contributing funding towards the extension or adaptation if the Council is not satisfied with the outcome of the Land Registry searches or the financial assessment for any reason.

If the Council is satisfied with the outcome of the financial assessment and the result of the Land Registry searches, the application will then be submitted to the Sufficiency Board who will consider the request and the future cost savings associated with increased capacity. There is no guarantee that the foster carer's application or the funding will be approved.

If the Fostering and permanency Service Manager refuses the application, the foster carer will be informed in writing with reasons for the application not being approved. The applicant may appeal to the board within 30 days of written evidence of refusal.

5.1.2 Contract with Millbrook existing provider of the Disabled Facilities Grant as a competitively procured partner already with Dorset and providing high quality and value for money services and works

The second approach is to manager and deliver the works through an existing provider and contractor who currently works for Dorset Council and delivers the Disabled Facilities Grant. This would have much higher on-costs but would not attract VAT so may well balance out. This approach would be less risky in commercial aspects but involves Council contractors working with families directly with great sensitivity.

This business case proposes that kinship and foster carers adaptations be delivered through this existing Dorset contract. This would be through a variation to the existing contract.

A detailed service specification and operating processes will be developed with commissioners and Millbrook if this business case is approved.

### 5.2 Procurement strategy

Under option 1 - The home-owner will appoint an approved team to deliver the project complying with all health and safety standards. Procurement will not need to be compliant with public procurement legislation as will be low value and procured directly by the homeowner.

Option 2 – procured through Millbrook would be a variation to an existing Dorset contract. In addition the DFG is being reduced next year from £5M to £4M and so this retains the planned spend (and so Millbrook can avoid reducing staff) to meet the original value of the procured contract.

### 5.3 Contractual arrangements

If funding is approved in principle at the Sufficiency Board, the kinship or foster carer will be notified of the approval.

Where a housing association is involved, they will be the contractual party to the project.

The kinship or foster carer or the Council's agents (Millbrook) must then obtain and submit to the Fostering and permanency Service within six months of approval (or other timescales which may be agreed with the Council at the Council's discretion). Often pace is crucial in keeping families together and so we would encourage with two months to be the target for this period:

- evidence of all necessary drawings, licences, permissions, and consents relating to the extension or adaptation and the proposed charge which will be registered on the foster carer's property; and
- competitive quotes including schedules of works for the proposed building works from three independent building contractors.
- A suitably qualified advisor with professional indemnity insurance (This would be Millbrook in the out-sourced option).

The Fostering & Permanency Service and the Council's surveyor (to be out-sourced to Millbrook) will review the quotes for the building works. The Fostering & Permanency Service will decide with the kinship or foster carer and the qualified advisor which quote is best value for money taking into consideration price and quality. If the kinship or foster carer identifies a building contractor which is more expensive than other contractors or the surveyors initial estimate of cost but has the funds to pay the additional cost this will be considered, and they will need to commit to providing the additional funds. However, ultimately, the Corporate Director for Care and Protection in collaboration with the Housing Service, may apply discretion regarding which contractors to appoint.

Once a decision has been taken to proceed with the building works, the kinship or foster carer will be required to enter a legally binding contract with Dorset Council

before the works may commence and the first instalment of funds will be released. The kinship or foster carer will be given a reasonable amount of time to seek independent legal advice in respect of the contract before entering it.

The amount of capital investment made by Dorset Council will be referenced in the legally binding contract, and be shown as a percentage of the total value of the property.

If the foster carer ceases to offer placements to children in care prior to 5 years of the completion of the building works, then the monies will be repayable without charge of interest to Dorset Council at Dorset Council's discretion on the following basis:

Year 1 - 100%

Year 2 - 80%

Year 3 - 60%

Year 4 - 30%

Year 5 -0%

If the foster carer sells their home within 5 years of the completion of the building works then any funds are expected to be paid back in accordance with the profile above.

The monies will not be repayable to Dorset Council in the following circumstances:

- The foster carer has had a child in placement for 5 years or more from the date on which the building works were completed.
- The foster carer has ceased to foster because they have adopted a child in placement; or
- The foster carer ceases to foster because they have obtained a child Arrangement Order or a Special Guardianship Order for a child in placement.
- If a decision is made via the Sufficiency Board if the foster carer has developed significant health issues and can no longer continue to offer placements to children in care.
- And any other circumstances that the Sufficiency Board may consider.

### 5.4 Charging mechanism

Does not apply.

### 6. Financial Case

The Financial Case demonstrates that the project will result in a fundable and affordable arrangement for the decision-maker. You need to summarise the overall capital and revenue affordability of the project, including any additional funding requirements.

Apart from the impact on outcomes for the children for whom Dorset Council are the parents, this business case can demonstrate cost avoidance to the revenue account.

The key issue for this financial case is the treatment of VAT. Two different approaches to the pilot are proposed for evaluation and more detailed consideration if the capital allocation is approved. If works are delivered by the kinship or foster carer themselves then the Council may have to pay 20% unrecoverable VAT on these works. This may render some projects unaffordable and also affect the Council's Treasury Management Strategy.

### 5.5 Capital and revenue requirements

The capital required is £1M for the 2024/25 year. The on-costs can be capitalised as part of each project delivered. If a project does not proceed then any up front work may need to be returned to revenue, so this should be accounted for. But the aim is to secure the right projects and kinship and foster carers from the outset and see projects delivered as quickly as possible.

### 6.2 Summary of cost to benefit

Description	Value of investment Yr 1	Cost avoidance revenue Yr 1	Net cumulative revenue benefit Yrs 1-5
Capital for one foster carers adaptations for <b>one child</b>	£100k capital	297,388	£1,486,940

Capital to administer foster carers adaptation	£10k capital		
Revenue if say 1 project does not progress?		£10k revenue spend for	
		abortive works	

### 6.3 Resource requirements

Balance of funding requested				
	Year 1 2015/16	Year 2 2016/17	Year 3 2017/18	Year 4 2018/19
Total	£1,000,000			
Capital on costs	£100,000			

 See management case for external provider to be commissioned to undertake a pilot project to deliver the capital investment from an existing supplier who provides the DFG process for adults – Millbrook.

### **6.3.1** Requirements in order to realise savings

The critical thing is for the kinship or foster carer or kinship carer to meet the needs of a Dorset child who is in Dorset Council's care.

### 6.4 Non-financial benefits

The non-financial benefits include improving life chances and outcomes for children who are care experienced.

### 7. Management case

This management case for foster carers and kinship carers demonstrates that the project is capable of being delivered successfully, in accordance with recognised best practice.

It is proposed to deliver the investment as a pilot scheme to mirror the arrangements currently in place for the Disabled Facilities Grant. Following a procurement process, Millbrook were appointed by Dorset Council's housing services to deliver the Disabled Facilities Grant. The DFG capital allocation is c.£5M and requires 10 staff in the Millbrook team to deliver. A pilot scheme to deliver £1M in the same way would need c.2 staff for one

year. The estimated cost of this is assumed to be £100k for the purposes of this business case to establish the pilot scheme and assess impact.

### Programme and project management plans

A project management plan for the pilot scheme will be developed in partnership with Millbrook. Millbrook have an experienced and expert team who will be able to help us to detail the arrangements and risks involved. This process is scheduled to start w/c 19<sup>th</sup> February and meetings have been arranged with Millbrook and the housing standards service to develop the delivery plan.

### 7.2 Change management arrangements/requirements

This pilot scheme proposes to mirror the Disabled Facilities Grant process and so is not a departure from current practise.

The shift from residential care (Dorset or external) to foster carers and kinship carers is well established in Dorset and is also part of the Families First for Children programme.

### 7.3 Approach to management and delivery of benefits

The benefits are twofold – both in outcomes for children who are care experienced and financial.

### 7.4 Approach to risk management

A detailed risk register will be developed and monitored throughout the programme of delivery. The preferred providers – Millbrook will support the risk management process.

### 7.5 Monitoring during implementation

Following pilot scheme development with Millbrook, a detailed monitoring regime will be established. A bi-annual report can be made to CSAM as required.

### 7.6 Post implementation evaluation arrangements

Following the first year of delivery the impact of the investment will be assessed.

# **Dorset Council**

# Business Case Weymouth Harbour Walls

November 2024
Version 5

# **Contents**

1.	Executive Summary	52
2.	Business Case details	53
3.	Strategic Case	55
4.	Economic Case	59
5.	Commercial Case	60
6.	Financial Case	61
7.	Management case	64
8.	Conclusions and salient issues for further consideration	65
9.	Appendices	125

# **Document Control**

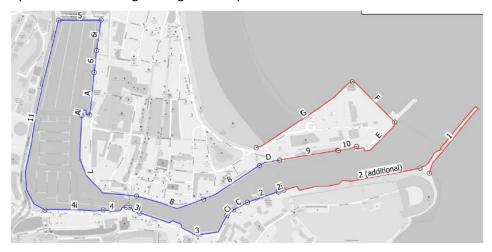
Document Title	Weymouth Harbour Walls Business Case

Version	V5
Author	Jessica Maskrey, Matthew Penny
Date	November 2024
Further copies from	PSP AMG Teams Site

### 17. Executive Summary

Dorset Council is the harbour authority responsible for Weymouth harbour and as such have a responsibility to maintain the harbour infrastructure.

Walls E, F&G are situated on the outer parts of Weymouth harbour and the peninsula as shown on the below plan. Walls 4&4i (Wall 4) are also shown within the inner harbour along the North Quay frontage. All the walls have reached the end of their design lifetimes and now need replacement or strengthening work to prevent their failure.



Walls F&G: due to the poor condition of the walls, the stability of and carrying capacity of the peninsula is being eroded, and parts of the peninsula is compromised and subject to exclusion zones. Replacement works will prevent erosion and stabilise the peninsula so that those closed off areas can once more be opened for their intended use, including the proposed development of the Peninsula area.

Wall E: is also in a poor condition but deterioration is not as pronounced as Walls F&G. The proposed strengthening works will extend the life of wall, providing improved life expectancy, operational serviceability and mooring capacity. Design work costs are included within the requested funding. The improved design life of the wall will provide a stable quayside area of harbour operations and de-risk the initial phases of the LUF development. Replacement works for this wall can be included within future phases of the proposed Weymouth FCERM Scheme.

Wall 4: the works are complete but minor defects have been identified for remediation. The strengthening works will extend the design life of the wall by 40 years, assuming regular maintenance. The cost of the design works for the strengthening scheme will be significantly covered by the existing LUF allocation.

The Walls F & G works are estimated at £10,446,135 (the estimated costs include construction, professional fees, public realm improvements, licensing & consents fees, suitable risk contingency amount plus inflation and optimism bias allowances), whilst the Wall E strengthening works are forecast to cost £1,791,000. Wall 4 works final costs are forecast to be £1,560,000. Resulting in a total capital requirement of £13,797,135.

As part of its Levelling Up bid, the council has secured £6.5m, in Levelling Up Funding towards Walls F&G construction (plus monies to cover professional fees associated with the harbour wall repairs of £325,000). The LUF MoU states that Dorset Council must contribute additional funding towards the project as well.

Similarly, Wall 4 is included within the LUF programme and has an estimated cost of £1.5m within the LUF MoU. £1.0m LUF funding is available with a council match funding of £500,000. The cost of the Wall 4 works forecast to rise to £1.55m, above the LUF funding level, thereby requiring council to contribute toward its strengthening. Therefore £560,000 is requested to be added to the capital programme for FY24/25 to cover the council contribution.

The funding that council provides toward the Walls 4, E, F&G works will be of benefit toward the Weymouth FCERM Scheme, because the effective cost of the scheme over the 100-year strategy period will be reduced. The scheme is currently at the outline business case stage of development and will give it a greater chance of success. The Weymouth FCERM Scheme has a cabinet approved Strategy (2020) and Strategic Outline case (2021).

Funding for repairs to Weymouth harbour walls was allocated in the capital programme 2023/2024 to 2026/2027 approved by cabinet on 28 March 2023. (shown in the below table):

Allocation within 2023/24 capital programme	Allocation	Allocation Amount	Available Amount
	year	Amount	Amount
Weymouth Harbour & Esplanade FCRM Scheme	2023/24	£485,000	£485,000
Weymouth Peninsula including harbour walls (W&PBC)	2023/24	£1,450,000	£540,000
Total Available for Contribution			£1,025,000

Of these allocations included within the capital programme, the Weymouth Harbour & Esplanade FCRM Scheme is CIL allocation, but the Spatial Planning team have confirmed that it can be used for the purposes of Walls E, F&G construction.

The Weymouth Peninsula including harbour walls (W&PBC) budget is already approved and allocated upon the capital programme. £410,000 has already been spent and committed this financial year and another £500,000 is pre-allocated toward essential works for Westham Bridge sluices, Walls 1 & 2 and cavity formation remedial works. Thus, only £540,000 remains unallocated and available for contribution toward this business case.

In addition to the above, there is £1.5m of developer contributions (CIL strategic funds) allocated to Weymouth flood defences. This will increase to £2m, should the annual £500,000 allocation also be included. This business case proposes approval to allocate that £2.0m (and any future allocations) to this project.

Also available to contribute toward the funds is £168,633.45 of legacy Weymouth s106 flood defence funds, of which £141,859.77 is specifically committed to Walls F&G on our s106 commitment record. The Spatial Planning have confirmed that some of the S106 agreements that contribute to the higher balance (£168,633.45) cover specific named improvements included within the *Weymouth Bay Coastal Processes Study,* such as Weymouth Walls B, 7 & 2. However, walls B, 7 & 2 are not due to have significant work undertaken on them for 5-10 years and thus there is a risk that those contributions will be unused and must be returned to the developer. Therefore, it is proposed that the £26,773.68 difference between the two sums also be allocated to Walls F&G as well. This represents a risk for council but is believed to be a pragmatic approach and of best overall benefit to the community of Weymouth.

Therefore, this business case seeks approval to draw down the following:

	Amount
LUF – construction & professional fees Walls F&G	£6,825,000
LUF – construction & professional fees Wall 4	£1,000,000
Weymouth Harbour & Esplanade FCRM Scheme	£485,000
Weymouth Peninsula including harbour walls (W&PBC)	£540,000
Weymouth Flood Defences CIL Strategic Funds	£2,000,000
Weymouth s106 flood defence funds	£168,633
Total	£11,018,633

This business case also requests an additional £2,778,502 of capital funding (to include the £1.5m contribution required as part of the LUF funding MOU).

# 18. Business Case details

Project Name	Weymouth Harbour Walls 4, E, F & G
Project Sponsor	Ken Buchan / Julian Wain / Matthew Piles
Project Manager	Matthew Penny / Ian Fitz
Service description	Harbours / Regeneration
Partner organisation(s)	n/a
Project Reference	TBC

### 19. Strategic Case

### 13.3 The proposal

To undertake works comprising the following in line with the council's statutory responsibility as the coastal protection and harbour authority:

- Replacement of wall F
- Replacement of wall G
- Strengthening to Wall E
- Strengthening to Wall 4
- Reinstatement of backfilling material, where material has been lost to washing out.
- Biodiversity Net Gain Improvements (Statutory 10% improvement requirement).

The proposed Walls F&G construction works will replace the sheet pile harbour walls and have a design life of up to 50 years. The construction work will bring renewed longevity and serviceability for the walls and adjacent peninsula land, supporting the strategically important LUF development. The proposed Wall E strengthening works is a significant repair and will extend the life of Wall E by a minimum of 20 years for the same purpose and enhance harbour operations as well. There will be the need for regular maintenance requirements to ensure the respective design life of all walls.

The Wall 4 strengthening work will extend the design life of the North Quay frontage by 40 years. As well as a harbour quayside wall, it also retains the adjacent highway and is critical for the proposed North Quay development being progressed by the LUF team. There will also be the need for regular maintenance requirements to ensure the respective design life of all walls.

Biodiversity net gain (BNG) is a statutory responsibility to leave habitats in measurably better state than they were before development, including infrastructure renewal like Walls F&G. Developers must deliver a BNG of 10%. This will require investment that cannot yet be quantified as part of discussions with Natural England.

### 13.4 The case for change

### 13.4.1 Alignment with commissioner objectives/priorities

The Council is responsible for coastal infrastructure renewal in many coastal conurbations, including Weymouth Harbour, both as landowner and as Coastal Protection Authority.

The council has a statutory responsibility to maintain these assets as the coastal protection and harbour authority.

Failure to undertake the work to Weymouth harbour walls will diminish the harbour's ability to fulfil its functions. Keeping the harbour in a safe and working condition is an obligation that is put on Dorset Council by the Port Marine Safety Code and Pilotage Act 1987.

The works are also key to the council's Levelling Up ambitions for the redevelopment of the peninsula and North Quay areas. The external perimeter of each respective area must be safe and secure to develop the land or continue the current car parking/highway arrangements. Soft market testing has shown that the wall repairs are needed to derisk the Peninsula & North Quay projects and ensure high quality developers are attracted to both prime waterside opportunities.

The funding that council provides toward the Walls 4, E, F&G works will be of benefit toward the Weymouth FCERM Scheme, because the effective cost of the scheme over the 100-year strategy period will be reduced. The scheme is currently at the outline business case stage of development and will give it a greater chance of success. The Weymouth FCERM Scheme has a cabinet approved Strategy (2020) and Strategic Outline case (2021).

### 13.4.2 Fit with national policy

Dorset Council is established as a Coastal Risk Management Authority, a Flood Risk Management Authority and as a Statutory and Competent Harbour Authority, by the following acts.

- Coast Protection Act 1949
- Flood and Water Management Act 2010
- Harbours Act 1964
- Pilotage Act 1987

As such the council has a statutory responsibility to maintain coastal, flood and harbour infrastructure as the statutory and competent authority. The proposed works fall within this category of responsibility.

### **Shoreline Management Plan**

The Shoreline Management Plan is a national policy and plan, which dictates the level of intervention to be undertaken by management authorities along the coast. For Weymouth Harbour the policy dictates a *Hold the Line* level of intervention. This means that Dorset Council has the responsibility to maintain the sea defences and infrastructure in that policy area.

The proposed construction works therefore completely align with national policy intentions.

### 13.4.3 Customer user needs – current and future

The improvement works will also reduce the risk of damage to residential, commercial properties and businesses that would otherwise be at increased risk of flooding or coastal erosion. Thereby reducing the exposure of Dorset Council to the risk of any future legal actions.

### 13.4.4 Improvement of current service delivery arrangements

The improvement works will reduce the risk of damage to residential, commercial properties and businesses that would otherwise be at increased risk of flooding or coastal erosion. They also support the delivery of the council's Levelling Up ambitions.

### 13.4.5 Potential scope for further development/scalability

The Levelling Up Fund (LUF) bid included installation of utility infrastructure and repairs to the harbour walls at the Peninsula which will allow proposals from private investors/developers for new residential, commercial and leisure development to be invited.

HGP Architects have designed the preferred option also known as 'Option B' which has been submitted for a pre app with the Dorset Council planning team (18 August 2023) the details of which are:

- 210 residential units (in 11 blocks), a new 70-bed luxury hotel and over 5,500 sqm of commercial space together with 365 parking spaces;
- a new public square, where events such as the local seafood festival can take place (covering the car park below)
- retention and improvement of the Pavilion Theatre, adjoining it with a new commercial offering to create a contemporary cultural district;
- conversion of the pleasure pier into a cafe/restaurant, lit as a beacon at night;
- a pedestrian board walk wrapping the whole perimeter.

### 13.4.6 Benefits and risks

Benefit Category		Decision- maker / Customer / Market	Financial year benefit is expected to be achieved
Financial benefits	Reduction in future asset maintenance revenue budget Intervention works now will reduce future capital burden	Dorset Council	25/26
Economic benefits		Customer / Market	25/26
Climate / environmental benefits	Reduced risk of flooding / coastal erosion	Customer / Market	25/26
Customer benefits	9	Customer / market	25/26
Efficiency benefits	None		
Equalities benefits	The construction of the proposed development will bring new jobs and once		

	completed increased visitor spending from improved offer of accommodation, and new jobs in leisure.	
Other		

Risk	Mitigation
Risk of injury / death	Undertake capital works
Risk of substantial erosion damage to the peninsula, with possible	Undertake capital works
utility infrastructure losses and loss of income.	
Risk the location becomes a public safety hazard. This will result in an	Undertake capital works
even larger exclusion zone and is almost certainly to adversely affect	
the Weymouth Pavilion theatre and its activities. This disruption may	
extend to the southern part of Weymouth beach as well.	
Risk what are currently categorised as urgent works will become	Undertake capital works
emergency works, which would complicate the work and escalate	
costs exponentially.	
Risk of damage to sensitive marine ecology, most notably protected	Undertake capital works
seagrass beds. Wall failure will dump rubble and debris on the seabed	
and kill off a large part of that marine environment.	
Supplier delays due to Ukraine conflict / Brexit / COVID / HGV driver	Contingency built into
shortage / shipping container shortage.	budget
Overspend due to increased cost of building supplies or other as yet	Contingency built into
unidentified issues.	budget
Disruption to businesses whilst work is undertaken	Consideration of
	compensation
Reputational risk to Dorset Council of failing to act	Undertake capital works

### 13.4.7 Constraints and dependencies

Release of funding allocated in capital programme.

Impact on Dorset Council leaseholders and other businesses in the vicinity of the works.

Liaison with impacted business owners will be required.

Compensation for impact on businesses may be required.

### 20. Economic Case

### 14.1 Appraisals of costs and benefits

The costs of the works for Walls 4, E, F&G are as follows:

	2023/24	2024/25	2025/26	Total
Professional/Consulting Fees	£128,000	£138,153	£203,738	£469,891
Construction	£504,000	£1,552,950	£11,120,294	£13,177,244
SI, licencing and planning	£112,000	£13,000	£25,000	£150,000
TOTAL EXPENDITURE	£744,000	£1,704,103	£11,349,032	£13,797,135

Please note that optimism bias/contingency is built into the above. The works will be undertaken using well established and well tested construction methods.

The benefits of undertaking the works include:

- Prevention of wall failure and subsequent H&S, operational and reputational risks that could be realised.
- The cost of the works will increase if the wall were to fail.
- The material protection of residential, commercial properties and businesses that would otherwise have been at increased risk of flooding or Coastal Erosion.
- Protection of commercial and tourism activities that will be allowed to continue and grow.
- Quality of living and community will be preserved and promoted.
- Promotion of the safety and confidence of the public, when using the public spaces in which the infrastructure is situated.
- Cut back on revenue expenditure. Should capital funding not be approved, it would
  increase the demand on revenue maintenance spend, to attempt to mitigate some of the
  required work. However, revenue budgets cannot adequately cover the required
  improvement costs and therefore asset decline will continue, resulting in eventual
  failure. Capital expenditure would increase the life of the asset by repairing existing
  damages and halting further decline. Benefit is therefore derived both from an increased
  useful life, as well as the decrease in the need for revenue maintenance expenditure.

### Performance indicators

- Measure technical work against the designs and specifications
- Track budget and expenditure
- Project management

### 14.2 Critical success factors to achieving the Economic Case

Release of capital funding Completion of works

## 14.3 Risk assessment

See section 3.2.6

### 21. Commercial Case

### 15.1 Procurement strategy

A Cabinet meeting in January 2024 gave approval to commence procurement for a Walls F&G contractor and materials. The intent is to procure the work through an open tender process using the ProContract E-tendering Portal. Due to the nature of the works, it is recommended that the procurement process is as expedient as possible.

Cabinet approval for the Weymouth Wall E contractor commission will be sought through the September 2024 procurement paper that is due to presented. Wall 4 has already been tendered and contractor appointed.

Project team to develop contractor scope and Works information package for all construction works.

### 15.2 Contractual arrangements

Once the successful contractor has been awarded the work, construction contracts will be prepared and signed by the successful contractor and the Council as Employer.

Instructions and payments will be made through standard contract procedures as and when required to ensure the smooth running of the project when on site.

### 15.3 Charging mechanism

Once the contract has been signed by all parties, the construction works will follow a typical construction pathway. Works will be valued monthly by the project administration team.

Payments will then be made from the allocated project budget to the contractor.

The project will also carry a project contingency and optimism bias to ensure that any unknowns or risks can be funded if required.

# 22. Financial Case

# **16.1** Capital and revenue requirements

Description	Value	Start date	End date
Capital investment – works to Weymouth Harbour Walls 4, E, F & G.	£13,797,135	Jun 2024	Mar 2026

# **16.2** Resource requirements

Total funding required							
What is it for?	When is the cost incurred?						
(equipment, facilities, external expertise	Year 1	Year 2	Year 3	Year 4			
etc)	2023/24	2024/25	2025/26	2026/27			
Professional/Consulting Fees	£128,000	£138,153	£203,738				
Construction	£504,000	£1,552,950	£11,120,294				
SI, licencing and planning	£112,000	£13,000	£25,000				
Total	£744,000	£1,704,103	£11,349,032				

Funding currently secured (if any)							
Where is it from?							
(Grant, revenue budget, capital budget – include cost centres if known)	Year 1 2023/24	Year 2 2024/25	Year 3 2025/26	Year 4 2026/27			
LUF construction	£616,000	£1,696,000	£5,187,973				
LUF professional fees	£128,000	£138,153	£58,874				

							£48	5,000				
			£	540,0	000							
							£2,0	00,000	0			
							£168,633					
£744	,000		£2,374,153				£7,900,480					
						ı						
				Wł	nen a	re ne	w sta	ff nee	ded?			
		Yea	ar 1			Ye	ar 2			Yea	r 3	
FTE's	Q1	Q2	Q3	Q4	Q1	Q2	Q3	Q4	Q1	Q2	Q3	Q4
		£744,000	Yea	£744,000 £2	£744,000 £2,374,	When a	£744,000 £2,374,153  When are new Year 1 Ye	£540,000  £2,00  £16  £744,000 £2,374,153 £7,90  When are new start  Year 1 Year 2	£540,000  £2,000,000  £168,633  £744,000 £2,374,153 £7,900,486  When are new staff nee  Year 1 Year 2	£2,000,000  £168,633  £744,000 £2,374,153 £7,900,480  When are new staff needed?  Year 1 Year 2	£540,000  £2,000,000  £168,633  £744,000  £2,374,153  £7,900,480  When are new staff needed?  Year 1  Year 2  Yea	£540,000  £2,000,000  £168,633  £744,000  £2,374,153  £7,900,480  When are new staff needed?  Year 1  Year 2  Year 3

Balance of funding requested							
	Year 1 2023/24	Year 2 2024/25	Year 3 2025/26	Year 4 2026/27			
Total	£0	£0	£2,778,502				

### 16.3 Impact on income and expenditure account

See capital workbook

### 16.4 Financial benefits

### 16.4.1 Financial benefits table

Description	Benefit	Benefit	Benefit	Benefit	Cost	Who is	Has the
Please include:	Year 1	Year 2	Year 3	Year 4	Centre / Budget	the current	budget holder
How the saving is calculated	2023/44	2024/25	2025/26	2026/27	affected?	budget holder?	agreed to the
Whether the saving is revenue or capital							saving? (Y/N)

### 16.4.2 Requirements in order to realise savings

It is not anticipated that there will be any savings, however the project will produce significant cost avoidance, as doing nothing will result in high expenditure should the wall fail. It will also contribute to income generation as part of the Levelling Up programme.

### 16.5 Non-financial benefits

The <u>Dorset Council Plan 2022-2024</u> identifies 5 strategic priorities, of which this project contributes to:

### **Driving economic prosperity - Dorset Council**

Failure to address the required emergency works will result in a negative impact on economic prosperity in Weymouth Harbour

### Protecting our natural environment, climate and ecology

Should the wall fail, this would have a negative impact on the natural environment.

### Becoming a more responsive, customer focused council - Dorset Council

Failure to address the required emergency works will negatively impact on Dorset Council residents. Failure to act would not contribute to the ambition of being responsive to our customers (be these individuals or businesses).

Dorset Harbours Business Plan 2024 – 2029

Following the departure of the ferry service in 2015, much of the commercial port area fell into disuse. As developments are now taking place through the Weymouth Quay Regeneration Project, further opportunities to develop the port areas have been identified within the Dorset Harbours Business Plan 2024 – 2029. The provision of marine services relevant to the users of Weymouth Harbour, such as marine engineers and electricians, the potential installation of a slipway and the subsequent ability to lift out vessels, will provide highly beneficial facilities to all manner of vessels and harbour users, commercial and recreational, and ensure Weymouth remains a popular and thriving harbour for residents and visitors alike.

Further development of the port area and indeed the wider peninsula area is reliant on integrity of Walls E, F & G are the first line of defence in protecting this area of reclaimed land from the sea. During periods of strong easterly winds in particular, these sections of the harbour wall are extremely exposed, and any weakness developing in the walls could prove catastrophic if a collapse allowed the sea to breach into this area. Access to and from the commercial port by a wide range of vehicle traffic is conducted through the Peninsula site, and failure of the road surfaces, the development of sinkholes or wider surface collapse, could essentially cut off the port area and render it unusable. Consequently, the repair of Walls F & G is of great importance to the continued use and future development of the port.

#### 23. Management case

#### 17.1 Programme and project management plans

A project delivery team is already established including colleagues from FCRM, and relevant stakeholders. Representatives from the appointed contractor will join this team.

A project manager will report into a project sponsor (Head of Service). Project progress meetings are held fortnightly. Where appropriate project updates, risks and issues will be escalated to Head of Service and to the LUF Governance Board.

#### 17.2 Change management arrangements/requirements

Change management will be administered through the construction contract risk management process and significant changed communicated to the project sponsor and governance board.

#### 17.3 Approach to management and delivery of benefits

The project manager will maintain a project delivery plan, with milestones, which they will report against in regular project meetings and highlight any concerns to the Head of Service and the LUF Governance Board.

#### 17.4 Approach to risk management

The project manager will maintain a risk register and issues log and will report against these in regular project meetings. Where appropriate risks and issues will be escalated to the Head of Service, and the LUF Governance Board.

#### 17.5 Monitoring during implementation

The project manager will maintain a project delivery plan, with milestones, which they will report against in regular project meetings and escalate to the Head of Service where appropriate and the LUF Governance Board.

#### 17.6 Post implementation evaluation arrangements

**Key Performance Indicators** 

- Measure technical work against the designs and specifications
- Track budget and expenditure
- Project management

#### 17.7 Contingency arrangements/exit strategy

The site supervisor will formally inform the client officer that the works have been completed. A 12-month defect period will follow where snagging items are resolved and a fee is retained, which will be paid upon successful completion of the defect period. Following works, the usual system of inspections will continue.

#### 24. Conclusions and salient issues for further consideration

#### 18.1 Conclusions

This business case describes works required to Weymouth Harbour Walls, costed at £13,797,135

Funding for repairs to harbour walls was allocated in the capital programme 2023/2024 to 2026/2027 approved by <u>cabinet on 28 March 2023</u>.

This business case seeks approval to draw down of the £1,025,000 of those allocated funds.

Additionally, £7,825,000 LUF funding has been secured.

This business case also seeks approval to allocate £2,168,633 of CIL strategic & S106 funds to the project.

This business case also requests an additional £2,778,502 of capital funding (to include the £1.5m contribution required as part of the LUF funding MOU). Of the above £2.779,502, £1.3m

will come from Dorset Council capital funding resources and £1.5m from Weymouth Harbour funding resources (subject to Harbours Advisory Committee).

#### 18.2 Salient issues for consideration

Development of the Peninsula land is dependent upon the Walls F&G replacement works.

The LUF funding agreement states the council must fund the additional funding requirements for the works.

Weymouth Harbour walls 4, E, F&G are in poor condition and at risk of failure.

## 25. Appendices

Capital workbook



# Audit and Governance Committee 13 January 2025 Information Governance - Update

# For Decision

#### **Cabinet Member and Portfolio:**

Cllr N Ireland, Leader of the Council, Climate, Performance and Safeguarding

#### **Executive Director:**

J Mair, Director of Legal & Democratic

Report Author: Marc Eyre

Job Title: Service Manager for Assurance

Tel: 01305 224358

Email: marc.eyre@dorsetcouncil.gov.uk

**Report Status:** Public Choose an item.

**Brief Summary:** The Annual Information Governance Report was presented to Audit and Governance Committee at the meeting on 22 July 2024. This included the Strategic Information Governance Board's action plan in response to criteria in the Information Commissioner's Accountability Framework for which the Council believes it is not currently fully meeting. It also noted performance across a range of whole authority key performance indicators.

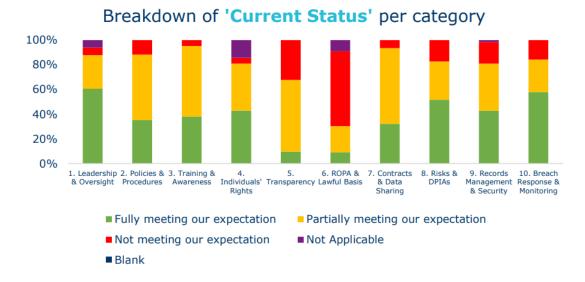
The Committee noted the resource challenges and recognised that this may require further focus. It was agreed that a further report should be presented back to the Committee to present progress.

In addition, SWAP have concluded an internal audit into the Council's business continuity arrangements, which provided a limited assurance and a number of priority actions, including one priority one assessment. Due to the links with the cyber security risk, the Strategic Information Governance Board includes business continuity within its remit. This report also therefore has been extended to provide some context to the audit findings that will be reported in the SWAP paper later on the agenda and sets out an improvement action plan.

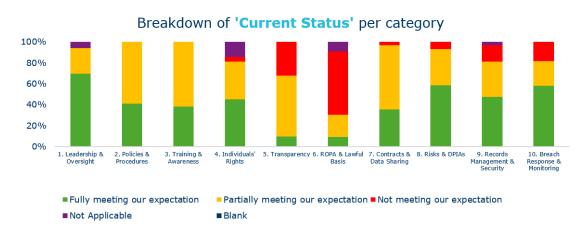
**Recommendation**: To note the progress set out in the report, including the actions identified to respond to the business continuity internal audit.

**Reason for Recommendation**: To ensure that information governance and business continuity is embedded and effective across Dorset Council

- 1. Strategic Information Governance Board Action Plan
- 1.1 The Annual Information Governance report presented to committee on 22 July 2024 included the Strategic Information Governance Board's improvement action plan. This plan is intended to ensure that Dorset Council is meeting the expectations of the Information Commissioners Office (ICO), as set out within the ICO Accountability Framework self assessment.
- 1.2 The Framework is broken down into the following ten categories:
  - Leadership and oversight;
  - ii) Policies and Procedures;
  - iii) Training and Awareness;
  - iv) Individuals Rights;
  - v) Transparency;
  - vi) Records of Processing and Lawful Basis;
  - vii) Contracts and Data Sharing;
  - viii) Risks and Data Protection Impact Assessments;
  - ix) Records Management and Security; and
  - x) Breach Response and Monitoring
- 1.3 The graphic below summarises the proportion of assessment criteria within the framework where Dorset Council meets ICO expectations, as at the July 2024 report:



- 1.4 The Operational Information Governance Group has been leading on the majority of the actions, with particular development input from the Service Manager for Assurance; Data Protection Officer; Cyber Security and Service Continuity Lead; and the Data and Information Manager. With the agenda having to meet the dynamic needs of the organisation (particularly the group's role in challenging and making recommendations on Data Protection Impact Assessments related to service change) progress has been slow in some areas. The frequency and duration of Group meetings has been increased to meet this demand. Agreement has been reached to employ a Data Protection Analyst on a 12 month interim basis to support the work required in achieving criteria 1 to 8 and 10. Recruitment will commence shortly.
- 1.5 The current assessment based on work progressed since the July 2024 report is highlighted below, and shows some positive progress:



1.6 It should be noted that a number of actions are aligned to the roll out of the revised Information Asset Register, and therefore will remain red until that work is complete. This is particularly the case in respect of category 6 – "ROPA and Lawful Basis".

#### 2. Performance

- 2.1 The annual report provided performance data on a range of key performance indicators including: i) Public (Freedom of Information) and Environmental Information Requests; ii) Requests Relating to Personal Information; and iii) Mandatory Training.
- 2.2 The Freedom of Information Act 2000 (FOI) and Environmental Information Regulations 2004 (EIR) gives a general right of access to information held by public authorities. The Information Commissioners Office anticipates 90% compliance with the statutory response timescales of 20 working days. The Place and Resources Scrutiny Committee requested a performance report for its meeting on 24 October 2024 (which can be viewed here ) and will continue to receive progress reports. The following chart is an extract from this report, but has been extended to include reporting since August 2024. As can be seen, whilst whole authority performance is generally Amber, the % is not too far removed from the 90% target. Work will be initiated with those Directorates that are struggling to meet compliance levels (primarily Childrens). In the meantime, an automated chase up process has been implemented to take administrative pressure off of the Information Compliance Team. A number of other automation possibilities were considered, but were not feasible for implementation, as the case numbers are not high enough to "teach" Al models sufficiently:

	Whole Authority	Adults & Housing	Childrens	Corporate	Place
Nov 24	87% (133)	86% (21)	69% (13)	98% (40)	84% (58)
Oct 24	88% (116)	79% (19)	73% (15)	91% (42)	95% (39)
Sep 24	87% (99)	73% (11)	75% (12)	93% (28)	89% (47)
Aug 24	86% (119)	70% (20)	70% (23)	97% (37)	92% (39)
Jul 24	84% (106)	91% (11)	63% (8)	84% (43)	86% (44)

	Whole Authority	Adults & Housing	Childrens	Corporate	Place
Jun 24	82% (114)	55% (11)	65% (20)	84% (44)	95% (37)
May 24	85% (127)	94% (16)	67% (15)	87% (39)	86% (56)
Apr 24	91% (137)	79% (14)	80% (10)	98% (45)	90% (67)
Mar 24	81% (111)	64% (11)	74% (19)	81% (43)	89% (36)
Feb 24	88% (165)	88% (17)	79% (19)	92% (63)	86% (64)
Jan 24	85% (82)	67% (9)	71% (7)	94% (31)	86% (35)
Dec 23	76% (114)	67% (15)	74% (19)	80% (35)	78% (45)
Nov 23	77% (111)	75% (12)	50% (12)	83% (42)	78% (45)
Oct 23	80% (99)	90% (10)	81% (16)	77% (35)	79% (38)
Sep 23	88% (122)	100% (23)	87% (15)	80% (35)	88% (48)
Aug 23	83% (123)	67% (9)	67% (18)	80% (50)	96% (45)
Jul 23	86% (125)	100% (12)	75% (12)	85% (55)	85% (46)
Jun 23	85% (108)	81% (16)	63% (8)	90% (39)	86% (44)
May 23	91% (97)	85% (13)	83% (12)	90% (39)	97% (33)
Apr 23	80% (101)	79% (14)	75% (12)	79% (38)	84% (37)

- 2.3 Individual Rights allows data subjects to enact certain powers over their personal information that is held. The most common and well known of these rights is the right of access, commonly referred to as subject access or subject access requests (SARs). This gives individuals the right to obtain a copy of their personal data held by an organisation, as set out in the General Data Protection Regulation.
- 2.4 Historically the Council has struggled to meet compliance with statutory timescales, with regularly reporting as a "Red" performance indicator (below 80% compliance). Significant progress has been made to improve performance since the Children's SARs team were integrated into the Information Compliance team. Q1 and Q2 of 2024/25 are showing

- compliance rates at 95% and 92% respectively, and recorded as Green. This is a significant achievement, as the complexity level of SARs has increased, particularly in terms of care leaver requests. The position has been improved by increasing the headcount in the team by 0.5fte to reduce outsourcing costs.
- 2.5 Officers and members are required to undertake mandatory data protection training. This is delivered primarily via e-learning, with data protection training completed annually and also incorporated into the elected member induction programme.
- 2.6 At the time of the July annual report, compliance levels for the mandatory Data Protection training was approx. 84%. As at November 2024 this has increased to 88%, but remains short of the 95% requirement set out in the NHS Data Security and Protection Toolkit, which is key in enabling continued access to health service data. A task and finish sub group has been established to look at improving compliance further, as part of an improvement action plan agreed with NHS, including understanding barriers to completion, identification of focus areas and consideration of consequential actions for non-compliance.

#### 3. **Business Continuity**

- 3.1 The Council's Business Continuity Framework contains two main mechanisms:
  - The Business Impact Analysis (BIA) This is a list of Council functions assessed for their criticality in the event of a loss of service. It is a top level schedule that would be utilised by an Incident Management Team, to enable prioritisation for mobilising of services/recovery work and distribution of resources (for instance, repurposing of staff roles from lower criticality functions);
  - Business Continuity Action Cards These provide the detailed response that each Service Manager/Head of Service (action card owners) will take in the event of a business continuity incident
- 3.2 The Emergency Management and Resilience Team in Assurance facilitates the Council's business continuity framework. However completion and update of both actions cards and the BIA entries rest with individual service areas. Because of the close links to the cyber risk, and in the absence of a better suited corporate working group, business

- continuity assurance is built into the remit of the Strategic Information Governance Board, and its associated working groups.
- 3.3 A 0.5 fte Emergency Management and Resilience Officer leads on business continuity, reporting to the Service Manager for Assurance. However their output is constrained by wider emergency management response and other workstream duties. Emergency Planning activity is reported annually to this Committee.
- 3.4 On inception of Dorset Council, predecessor Council action cards were adopted pending the restructures that took affect January 2020. As part of the preparations for EU exit, a process of amalgamation and review was undertaken, both of the BIA and action cards. Since then, there have been specific reviews of service criticality, aligned to Covid and, in 2023, the risk of national power outage. This was however light touch and scenario based, and not a full reassessment of business impacts. There has been some Directorate level testing (particularly covering some Place functions) and some whole Council exercises that provided a degree of testing of business continuity (the cyber peer review; Local Resilience Forum national power outage exercise).
- 3.5 On the 28th May 2024 an Incident Management Team (IMT) was instigated to consider a risk with the microsoft licencing which was thought could have resulted in the Council losing access to microsoft products until licencing could be resolved. The IMT included a prompt for services to ensure that their action cards could be accessed and were up-to-date. There were instances where service level plans had not been developed or reviewed. Following a debrief for the incident, the Service Manager for Assurance commissioned SWAP Internal Audit to carry out a review of business continuity embeddedness. SWAP issued their findings in November 2024, which provided a limited assurance, and 15 management actions, including 1 priority one (Red) and 13 priority two (Amber) actions. A number of these actions are closely linked, and can be packaged together as follows:
  - a) The BIA is insufficiently risk based (the priority one action) and out of date. The critical systems identified in the BIA are not current. The criticality of services has not been reviewed / signed off by Senior Leadership Team for some time, and there is no process for regular review;

- b) The supporting Business Continuity Framework is out of date (last reviewed in April 2022) and is not sufficiently clear on roles and responsibilities. It could be better aligned to national standards;
- Business continuity action cards are not being regularly reviewed or updated by services;
- d) Business continuity action cards have not been regularly tested, either by individual services or on a whole council basis;
- e) There is a lack of alignment of methodologies within the Business Impact Analysis and ICT continuity;
- f) Whilst the Council is good at undertaking debriefs following incidents, identified actions are not tracked for completion and therefore there is a limited assurance that the issues have been completed;
- g) Awareness and training of business continuity could be improved.
- 3.6 Although priority actions were identified by SWAP, a number of improvements were already underway since the Emergency Management and Resilience Officer lead was established. As recognised in the SWAP report however, corporate resourcing for business continuity within Emergency Management and Resilience Team is sparse, and the framework that we have established is reliant on self-service within Directorates.
- 3.7 Recent improvements include:
  - Transferring of business continuity action cards into an easier to access/use site. This has included a review of action cards with some service areas, including identification of missing plans and updates to contact details;
  - Developing a portfolio of mini exercises on a range of scenarios that can be used by service areas to test business continuity plans (power outage; cyber attack; loss of data; fuel);
  - Running cyber related business continuity exercises with a range of services across Place Directorate.
- 3.8 However it is clear from the SWAP outcomes that further action is necessary, and at an increased pace. A draft improvement action plan

has been developed, which will be considered at January 2025's Operational Information Governance Group (OIGG). In summary, it provides the following proposed actions:

Identified Action	Target Timescale
Discuss Recovery Time Objectives with ICT (Align BIA to ICT Security criteria)	Jan-25
Finalise BC framework (This is largely already updated, but will require some input from OIGG representatives)	Jan-25
Develop Schedule of Communications and corporate exercises, to include promotion of service level exercises (This is largely complete, but will be agreed with OIGG)	Jan-25
Commence work with each Directorate to review BIA (This is the most resource hungry element and will require dedicated input from each Directorate Management Team)	Feb-25
Challenge output of BIA review via Strategic Information Governance Board, together with sign off of revised framework	Apr-25
Commence KPI reporting of service level action card reviews, for Directorate Management Team intervention as appropriate.	Apr-25
Present proposed BIA/critical services to SLT, as part of annual Emergency Planning report	May-25
Development of a whole authority action tracker, which would include monitoring of lessons learnt from business continuity incidents / exercises	May-25
Whole Council business continuity exercise	Tbc

- 3.9 It is likely that there will be a national level cyber security exercise during 2025 involving Local Resilience Forums feeding in to MHCLG. This would provide an opportunity to run a Dorset Council "whole authority" business continuity exercise alongside the LRF/national commitment.
- 3.10 It is proposed to provide a further update to the Committee within the Annual Emergency Planning report circa June 2025, to coincide with the action target dates set out in the audit report.

#### 4. Financial Implications

There are no direct financial implications from this report, however information governance and business continuity issues can have an adverse financial impact

## 5. Natural Environment, Climate & Ecology Implications

Good quality and managed data is essential in supporting our climate change agenda

#### 6. Well-being and Health Implications

Good quality and managed data is essential in supporting health and wellbeing

#### 7. Other Implications

None

#### 8. Risk Assessment

8.1 HAVING CONSIDERED: the risks associated with this decision; the level of risk has been identified as:

Current Risk: High Residual Risk: High

This scoring reflects a number of High risks identified within the Council's risk register.

#### 9. Equalities Impact Assessment

Information Governance policies have been subject to Equalities Impact Assessments

#### 10. Appendices

None

#### 11. Background Papers

<u>Annual Information Governance Report to Audit and Governance</u> Committee 22 July 2024

# 12. Report Sign Off

11.1 This report has been through the internal report clearance process and has been signed off by the Director for Legal and Democratic (Monitoring Officer), the Executive Director for Corporate Development (Section 151 Officer) and the appropriate Portfolio Holder(s)



# Audit and Governance Committee 13 January 2025 Corporate Complaints and Managing Customer Behaviour

## For Decision

#### **Cabinet Member and Portfolio:**

Cllr R Hope, Customer, Culture and Community Engagement

#### **Executive Director:**

J Mair, Director of Legal & Democratic

Report Author: Marc Eyre

Job Title: Service Manager for Assurance

Tel: 01305 224358

Email: marc.eyre@dorsetcouncil.gov.uk

**Report Status:** Public Choose an item.

**Brief Summary:** The Council maintains a policy for how it manages corporate complaints, outside of the statutory complaints processes for social care matters. The Local Government and Social Care Ombudsman issued a revised Complaint Handling Code in February 2024, and therefore the Corporate Complaints policy has been reviewed and updated to reflect Dorset Council's consideration of the best practice recommendations in the Code. This revised policy is presented to the Audit and Governance Committee for approval. For avoidance of doubt, the performance of complaints is considered annually by both Scrutiny Committees and the 2023/24 reports are linked within the background papers for reference.

There are occasions where customer behaviour may deviate from what Council employees and Councillors should expect. This can be through vexatious behaviour, where the complaints process is exhausted but the complainant remains dissatisfied, potentially exerting aggressive or violent behaviour, or engaging in hate incidents. The Council has a protocol for managing such behaviour, and this has been subject to regular review, to ensure that it is updated to reflect any learnings from previous cases. It also benefits from the

terms and definitions as outlined by the Ombudsman. The revised protocol is presented for approval.

Changes made to both documents have been highlighted in the appendices.

#### Recommendation:

For Audit and Governance Committee to:

- a) Review and approve the revised Corporate Complaints Policy; and
- b) Review and approve the revised Managing Customer Behaviour Protocol

**Reason for Recommendation**: To ensure that the Corporate Complaints Policy is consistent with the Local Government and Social Care Ombudsman's revised Code, and that adverse customer behaviours can be managed fairly and appropriately.

#### 1. Corporate Complaints Policy

- 1.1 There are statutory complaints processes for Childrens and Adults Social Care, as well as Councillor Code of Conduct. Of course, this only covers part of the Council's roles and responsibilities, for which there is equally a desire to deliver public satisfaction. There will be occasions where an individual will be unhappy with the service that they have received, and will wish to submit a complaint. The Corporate Complaints Policy sets out how these will be managed, outside of the statutory processes but observing some of the best practice Code provided by the Ombudsman.
- 1.2 The Local Government and Social Care Ombudsman (LGSCO) produced a revised Complaint Handling Code in February 2024, setting out what Councils should do procedurally to handle complaints. Therefore, whilst a corporate complaints policy is not a statutory requirement, the failure to maintain and adhere to one might expose the Council to findings of maladministration resulting in injustice to complainants.
- 1.3 The LGSCO had originally intended that the Code should be treated as statutory guidance and its requirements mandatory upon all authorities within scope. However, the LGSCO has since recognised that the guidance does not have that legal status. Accordingly, it is open to the Council to deviate from the LGSCO's preferred approach where the Council considers this appropriate

- 1.4 The Corporate Complaints policy has been reviewed and updated in the light of the LGSCO's Code, with variations where this is considered appropriate to reflect our local experience.
- 1.5 The Code can be viewed from this link, and was aimed at providing alignment with the Housing Ombudsman Code. The most significant changes are:
  - Clarification of what constitutes a "complaint" vs a "service request";
  - A recommendation that Council's operate a two stage process (ie reviewed by one officer, with an escalation to a more senior officer if the complainant remains unhappy, before escalation to the LGSCO);
  - A recommendation that Councils accept complaints within a 12 month window, and apply discretion to accept complaints outside of this time limit where there are good reasons to do so;
  - A recognition that a high volume of complaints should not be perceived as a negative, as it demonstrates a well publicised and accessible process;
  - A recognition that organisations should have a designated and sufficient resource assigned for complaint handling, including liaison with the LGSCO on escalated matters, with access to staff at all levels to enable prompt resolution;
  - Promoting a positive culture of learning from complaints;
  - The need for organisations to have policies and procedures for dealing with unacceptable behaviours from complainants or their representatives;
  - The consideration of a financial remedy without escalation to the LGSCO to reflect the impact on an individual where fault is identified, whilst appreciating that often an apology will suffice
- 1.6 The Council's revised draft policy responds to the majority of the points included within the Code. The policy does not however adopt the introduction of a second stage. The Council removed the second stage in July 2021 as it considered that it provided an unnecessary additional burden on services with secondary investigations whilst generally not

changing the outcome. Instead the second local stage presented further delay to the complainant in being able to escalate the matter to the LGSCO for an external and independent assessment. It is the view of the report writer that the Council should instead continue with a firm and thorough single stage investigation. This justification to retain a single stage local process has been detailed in 4.2 of the revised policy.

- 1.7 For avoidance of doubt, responsibility for scrutiny of complaints performance rests with both the scrutiny committees, who each receive an annual report. The 2023/24 Annual Report can be viewed <a href="here">here</a>.
- 1.8 The Committee are asked to review and approve the changes made to this Whole Authority Complaints Policy.

#### 2. Managing Customer Behaviour Protocol

- 2.1 Most customers that contact the council do so politely and respectful of Council employees and other workers. Even the most challenging customer may have a valid point that needs to be addressed. However there are exceptional circumstances where behaviour can present an issue to wellbeing or result in an excessive amount of time being spent in response.
- 2.2 The Managing Customer Behaviour Protocol sets out the process for how the Council manages vexatious complainants and contact, in addition to aggression, actual/attempted violence and hate incidents. The protocol is supported by a schedule of customers whose contact has been deemed "unreasonable", and is made available to Council services on a risk based need to know basis, as well as made available to councillors.
- 2.3 Inclusion and removal from the schedule is managed via the Unreasonable Behaviours Panel, which is chaired by the Service Manager for Assurance and includes representation from a number of key services areas complaints; customer services, health and safety, mental health team and a representative from the equality team. Where a service has escalated a customer for potential inclusion, the relevant operations manager will attend in a non-voting capacity to brief the panel on the incident(s). There are currently nine customers recorded on the schedule, which demonstrates that it is in exceptional circumstances that individuals are included. The associated behaviours do however present a disproportionate amount of time to manage. Cases are reviewed on an annual basis, and where behaviours have improved, the individual is removed from the schedule.

- 2.4 Since the protocol was ratified by the Committee in July 2021, a number of minor amendments have been made to the process, and a revised protocol was approved in January 2024. The work of the panel is continuously reviewed, and the protocol amended to reflect learnings, particularly where the customer has appealed the decision. Following review during 2024, a number of further changes have been made, and are presented to the committee for adoption. This includes:
  - Recognising that there are occasions where behaviours may not be deemed to be unreasonable, but may merit managing through a single point of contact or similar, to provide a co-ordinated response;
  - Definitions of unreasonable behaviour have been aligned to that of the LGSCO;
  - Clarification that information requests (freedom of information, subject access requests etc) should fall outside of the panels remit, and considered on a case by case basis as to whether they are vexatious;
  - Recognition of the Press Complaints Commission Editors' Code of Conduct;
  - Encouragement to report hate crimes;
  - Requirement for written papers to provide an evidence base for decision making;
  - Clarification of the review process, in the event that a panel decision is appealed;
  - Authority for the panel chair to add an individual to the schedule immediately, where deemed to pose a high risk to safety.

#### 3. Financial Implications

None

4. Natural Environment, Climate & Ecology Implications

None

5. Well-being and Health Implications

The Managing Unreasonable Customer Behaviour protocol is designed to protect Council workers against the negative effect of vexatious, aggressive or violent behaviour.

#### 6. Other Implications

None

#### 7. Risk Assessment

7.1 HAVING CONSIDERED: the risks associated with this decision; the level of risk has been identified as:

Current Risk: Low Residual Risk: Low

#### 8. Equalities Impact Assessment

No adverse implications identified

#### 9. **Appendices**

Appendix A – Whole Council Complaints Policy

Appendix B – Managing Customer Behaviour Protocol


#### 10. Background Papers

The 2023/24 Annual Report can be viewed here

#### 11. Report Sign Off

This report has been through the internal report clearance process and has been signed off by the Director for Legal and Democratic (Monitoring Officer), the Executive Director for Corporate Development (Section 151 Officer) and the appropriate Portfolio Holder(s)

# **Whole Authority Complaints Policy / Procedure**





# **Contents**

		Page
1	Introduction	3
2	Scope of the Policy	
3	How Will We Deal with a Complaint?	4
4	What if I Remain Dissatisfied with the Outcome of My Complaint?	
5	Unreasonable Behaviours	5
6	Compliments and Feedback	
7	Further Information	



## 1. Introduction

- 1.1 We want to ensure that you are satisfied with our services. We have a policy for managing your complaints if you are not happy with our services. We will seek speedy resolutions and provide mediation between customers and staff. We will listen to and respond to feedback from customers and act to implement improvements to our service. We embrace the Local Government & Social Care Ombudsman (LGSCO)'s principles for effective complaint handling, including consideration of some of their best practice Code that was introduced in February 2024:
  - Accessibility the policy is well publicised, easily accessed and understood
  - Communication effective, timely communication between all parties
  - Timeliness We aspire to provide resolution within 10 working days, but it can take up to 20 working days if a complex matter.
  - Fairness dealt with in a proportionate, open-minded and impartial way considering the Ombudsman's best practice Code
  - Credibility effective leadership to ensure complaints and learning has a high profile
  - Accountability managed in a proper and open way
- 1.2 We will always try to resolve things that go wrong quickly, and to give customers the best possible outcome. We aim to achieve this on an informal basis. So, as a first step, the customers should talk to staff at the point of service delivery to try to reach an informal agreement. We can also try to resolve any concerns informally but, failing this, we can provide advice on how to make a formal complaint. We will seek to achieve this through the following key aims and objectives:
  - Creating a culture of learning and improvement;
  - Providing customers lots of ways to give feedback;
  - · Leadership in sharing lessons across the council;
  - Reach the optimum resolution or outcome;
  - Resolve the problem quickly if possible;
  - Observe the best practice guidance of the Ombudsman's Code and not obstruct the complainant from contacting them.

# 2. Scope of this Policy

- 2.1 Effective complaint handling enables individuals to be heard and understood. The starting point for this is a shared understanding of what constitutes a service request and what constitutes a complaint. In most cases organisations should be able to put things right through normal service delivery processes.
- 2.2 The Ombudsman's Code provides a clear definition separating a service request from a formal complaint. We have adopted this as part of Dorset Council's Complaints Policy.
- 2.3 A service request may be defined as: "a request that the organisation provides or improves a service, fixes a problem or reconsiders a decision". This provides



organisations with opportunities to resolve matters to an individual's satisfaction before they become a complaint.

- 2.4 A complaint may be defined as: "an expression of dissatisfaction, however made, about the standard of service, actions or lack of action by the organisation, its own staff, or those acting on its behalf, affecting an individual or group of individuals". An individual should not have to use the word 'complaint' for it to be treated as such. A complaint that is submitted via a third party or representative should still be handled in line with the organisation's complaints policy.
- 2.5 **What issues are outside the scope of this policy?** We will usually consider complaints under this policy, however there are some exceptions to this policy which include:
  - Complaints about <u>adult</u>'s and <u>children</u>'s social care (which are managed via the <u>Adults Social Care</u> and <u>Childrens Social Care</u> policies).
  - · Claims for financial compensation and insurance claims
  - A routine first-time request for a service
  - Complaints about the conduct of Councillors
  - Complaints about schools or academies
  - Complaints where there is a statutory right of appeal such as Special Educational Needs (SEN), School Admissions, entitlement to School Transport, Council Tax, Non – Domestic Rates, Blue Badges, Housing Benefit, Planning
  - Housing Benefit (including discretionary housing payment decision), housing allocations or homeless applications
  - Matters subject to any arbitration process
  - Staff disciplinary matters and grievances
  - Legal matters or issues that have already been heard by a court/tribunal
  - Police matters
  - Safeguarding matters
  - Freedom of Information matters
  - Claims relating to inaccurate personal information
  - Policy decisions made by the Council's Executive
  - Penalty Charge Notices (PCN's)
  - An attempt to reopen a previously concluded complaint or to have a complaint reconsidered where we have already given our final decision
  - complaints about services that are not the responsibility of Dorset Council
  - Matters that are over 12 months old unless there are exceptional circumstances

# 3. How will we deal with a complaint?

3.1 Upon receipt of your complaint we will investigate the issues in order to fully understand and attempt to resolve matters where possible. If the council has done something wrong, we will apologise and try to put things right. We will also consider if, and how, we can improve things to ensure that similar problems do not happen again through proactively learning from complaints. For example, we could provide an explanation or information, review a policy or procedure, provide training and guidance for employees.



- 3.2 If you should need help in making your complaint, please see <a href="www.dorsetcouncil.gov.uk">www.dorsetcouncil.gov.uk</a> or contact your local council office who will be able to advise you.
- 3.3 We will try to resolve things that go wrong quickly, and to give customers the best possible outcome. We aim to achieve this without the need for a formal complaint if it is deemed to be a service request. We refer to this as "informal local resolution".
- 3.4 If your concerns cannot be immediately resolved or they are not considered a service request, we will register them within the complaints procedure as a formal complaint. Complainants will be asked to provide all the relevant information about them and their complaint, so it can be dealt with. All information received by email, letter, telephone or online form will be recorded in line with our data protection policy. Within the first 3 working days of the council receiving the complaint we will send an acknowledgement to the customer. The team manager will investigate your complaint. We will aim to respond to all formal complaints within 10 working days of the submission date, in-keeping with the Ombudsman's best practice code. However, complainants should be aware that it can take up to 20 working days and we will provide the Ombudsman's details in our acknowledgements in case investigations exceed these timescales.
- 3.5 As part of our investigations we may need to clarify any aspects of the complaint we are unclear about, and aim to:
  - deal with complaints on their merits,
  - act independently, and have an open mind
  - give the individual a fair chance to set out their position;
  - take measures to address any actual or perceived conflict of interest; and
  - consider all relevant information and evidence carefully.
- 3.6 Complaints should be made within 12 months of the incident that is subject to the complaint. The consideration of whether to consider a complaint outside of this 12 month window will be at the discretion of the Council, where there are reasonable grounds for a delay.

# 4. What if I remain dissatisfied with the outcome of the complaint?

- 4.1 We try to resolve most complaints internally, but if you are still unhappy you can refer your complaint to the Local Government Ombudsman (LGSCO), who will carry out an independent review. The LGSCO will not normally accept a complaint which has not been considered under the council's internal process first.
- 4.2 Dorset Council take complaints very seriously and believe that the investigations and responses should be robust and fit for purpose without the need for further attempts at it, or second chances to get it right. We recognise and respect the Ombudsman's code of best practice, and the advice that local authorities should have a 2nd stage. However, Dorset Council have decided against the second stage for the reasons noted above, and the reiteration of a final position as a superfluous step does not help resolve the complaint and can cause further delay and dissatisfaction. Instead if complainants are unhappy with the outcome of their complaint (which the Ombudsman would refer to



as a Stage 1), they may then take the complaint and response to the Ombudsman without a second stage. Dorset Council's Complaints process remains a single stage process as agreed in Scrutiny Committee July 2021.

4.3 In-keeping with the LGSCO's code, you may also approach them if you have not had a response within 20 working days:

Local Government and Social Care Ombudsman PO Box 4771

Coventry

CV4 0EH

Advice line: 0300 061 0614 or 0845 602 1983

www.lgo.org.uk/making-a-complaint

## 5. Unreasonable Behaviours

- 5.1 We will try to resolve things that go wrong as soon as possible, and to give customers an outcome that they are satisfied with. However, if a customer behaves in an unacceptable manner, or is unreasonably persistent, we may decide to restrict the ways that they can deal with us or refuse to consider further complaints about the same matter. For example, if a customer makes multiple complaints about the same matter, or if their complaint has been considered and found to be unjustified but they are not prepared to accept this conclusion.
- 5.2 In such circumstances, the council will consider evidence available including how we have responded to the complaint and if necessary, can decide that the complaints are vexatious and unduly time-consuming. We may then decide to restrict access, giving the customer a single named point of contact with the council, or refuse to consider any further complaints about the same matter, unless any significant new information is provided.
- 5.3 We will inform the customer about this, explaining why the decision has been taken, what restrictions will be applied, for how long, and how the complainant may appeal against such a decision in accordance with the Council's <a href="Managing Customer Behaviour Protocol">Managing Customer Behaviour Protocol</a>.

# 6. Compliments and feedback

6.1 We value our staff and it is important to us that they know when they have done a good job or exceeded expectations. Once received, they are recorded and then fed back to the relevant team member. We also like to receive feedback on our services which is helpful in making improvements and amendments as necessary. As a learning organisation we welcome all feedback.

# 7. Further Information



#### 7.1 If you would like further information, please contact:

Complaints Team

Dorset Council County Hall Dorchester DT1 1XJ

Tel: 01305 221061

Email: <a href="mailto:complaints@dorsetcouncil.gov.uk">complaints@dorsetcouncil.gov.uk</a> Webpages <a href="mailto:www.dorsetcouncil.gov.uk">www.dorsetcouncil.gov.uk</a>

Policy Owner: Tony Bygrave, Complaints Manager

Date Last Reviewed: 12 December 2024


Approved by: [To be presented to Audit and Governance Committee – January 2025]

Review Date: January 2028





# **Managing Customer Behaviour Protocol**





# **Contents**

Рι	urpose of the Protocol	2
1.	Introduction	2
2.	What constitutes unreasonable behaviour?	4
3.	What should you do?	4
4.	The Unreasonable Behaviours Panel and supporting schedule	5
5.	Maintenance of the Unreasonable Behaviours schedule	7
6.	Process for review of decisions	8
7.	Who can access the Unreasonable Behaviours schedule?	8
8.	What happens if behaviours do not improve?	8
Αp	ppendix A – Health and Safety Executive Definitions	9
Ar	ppendix B – Flowchart	10



# **Purpose of the Protocol**

This document sets out the protocol for managing incidents of unreasonable behaviour, whether violent, potentially violent or vexatious by a customer/member of the public.

This protocol supports a number of existing Dorset Council policies:

Complaints Policy
Violence, Aggression and Harrasment at Work Policy
Dignity at Work Policy

This protocol is applicable to all Dorset Council employees and other workers (including volunteers), as well as elected councillors. It defines the Council's response to managing any unreasonable behaviour by a customer/member of the public. It supersedes the previous document that was approved in December 2023 by Audit and Governance Committee.

#### 1. Introduction

- 1.1 Most customers that contact the council do so politely and respectful of Council employees and other workers. Even the most challenging customer may have a valid point that needs to be addressed. However there are exceptional circumstances where behaviour can present an issue to wellbeing or result in an excessive amount of time being spent in response. Dorset Council does not expect its employees and other workers to tolerate unreasonable behaviour from members of the public or other points of contact. The organisation has a direct duty of care to its employees and other workers and also a responsibility to any associated organisations and/or partners it works alongside.
- 1.2 It is therefore vital that any known risks emerging from contacts with our clients, customers and/or suppliers etc are logged and recorded and are then available to others that may have contact with that individual to protect their personal safety and/or wellbeing.
- 1.3 The purpose of this protocol is to set a process by which unreasonable behaviour (whether violent, potentially violent or vexatious) can be assessed, recorded and made available to employees (on a risk assessed and need to know basis), whilst recognising also the need to ensure that personal data is managed effectively and appropriately. Dorset Council is committed to being compassionate, responsive, sensitive to its clients, customers, residents and that we have a trained workforce to fully support the needs of those groups and respond appropriately to prevent such situations.
- 1.4 In some instances, the customer behaviour may in itself not be deemed to be unreasonable, but at the same point it may be deemed appropriate to manage such behaviours in-line with this protocol, to provide a more facilitated contacted with the customer. An example of this may be the decision to allocate a Single Point of Contact.
- 1.5 Frontline staff need to take guidance from line managers on how best to resolve using customer services techniques, empathy and the skills required to perform their duties at



Dorset Council. This protocol is by exception only to manage those extreme behaviours that are beginning to impact staff wellbeing or are unreasonably time consuming.

## 2. What Constitutes "Unreasonable Behaviour"

- 2.1 Dorset Council follow the Ombudsman's guidance in defining unreasonable behaviour, which may include:
  - Being abusive, threatening or acting in a manner intended to intimidate staff. This includes any use of racist, sexist, homophobic or other discriminatory language;
  - Putting, or threatening to put information on social media or websites which includes personal information of an organisation's employees without their consent and/or making defamatory statements about employees online;
  - Making excessive demands on the time and resources of staff with lengthy phone calls, emails to numerous council staff, or detailed correspondence every few days or more often, and expecting immediate responses;
  - Submitting repeat contacts or complaints with minor additions/variations which the complainant insists make these 'new' complaints;
  - Refusing to specify the grounds of a complaint, despite offers of help.;
  - Refusing to cooperate with the complaints investigation process. For example, failing to provide information requested that is important for the investigation.;
  - Insisting on the complaint being dealt with in ways which are incompatible with the adopted complaints procedure or with good practice;
  - Making unjustified complaints about staff who are trying to deal with the issues, and seeking to have them replaced;
  - Frequently changing the basis of the complaint as the investigation proceeds;
  - Raising many detailed but unimportant questions, and insisting they are all answered:
  - Providing false information and/ or submitting falsified documents from themselves or others;
  - Adopting a 'scatter gun' approach: pursuing parallel complaints or contact about the same issue with various organisations;
  - threats of violence;
  - actual violence;
  - possible hate incident



- 2.2 This protocol recognises that some behaviour that may be deemed unreasonable may be linked with underlying health issues, conditions or disabilities. In these instances contact may be made with relevant colleagues, such as Adult Social Care, to determine whether this impacts on how the individual's behaviour is managed.
- 2.3 For avoidance of doubt, where contact relates purely to vexatious information requests (ie Freedom of Information; Subject Access Requests etc), this is out of scope of this policy. Individual information requests can be determined vexatious, but not the requestor. A decision on whether an information request is vexatious will be made by the Data Protection Officer (or their nominated representative) in conjunction with the impacted service(s).
- 2.4 If the behaviours relate to a mainstream or conventional journalist, they may be subject to the Press Complaints Commission (PCC) Editors' Code of Conduct. If the behaviours are attributable to an individual who publishes posts, tweets or articles, their contact may be deemed to be "journalistic material" for the purpose of the Human Rights Act 1988 and entitled to enhanced freedom and protection of journalistic expression (s.12 and Article 10). In the event of any doubt, advice should be sought from legal services before the protocol is applied.

# 3. What should you do if you believe that you have been or are the subject of unreasonable behaviour?

- 3.1 Where you believe that there is no immediate risk to yourself or others, you should use your own judgement and customer services skills to resolve the issue where you are able. However, where you do not feel this to be the case, or if you believe that you have been subject to unreasonable behaviour, you should notify your line manager. Where the incident relates to violent or potentially violent behaviour the Violence, Aggression and Harassment at Work policy and guidance should be followed. All incidents of violence, aggression and harassment, regardless of severity must be reported on the accident incident report form. The Health and Safety Team will escalate to the Unreasonable Behaviours Panel, where appropriate.
- 3.2 The following link can be used to report any hate crimes to Dorset Police and all team members should be encouraged to do so. In the event that the individual is not happy to report the incident, the service should consider doing so <a href="https://www.dorset.police.uk/do-it-online/report-a-hate-crime-or-incident/hate-crime-or-incident/">https://www.dorset.police.uk/do-it-online/report-a-hate-crime-or-incident/hate-crime-or-incident/</a>
- 3.3 Where the manager of the service is of the opinion that the individual poses a significant risk to staff or is concerned that the vexatious nature of contact is having an adverse impact on dedicated address service, they should email details to the email spocassurance@dorsetcouncil.gov.uk. This should include details and numbers of incidents, so that an assessment can be made as to whether the individual displaying unreasonable behaviours needs to be recorded within the 'unreasonable behaviour' database so that other members of staff can review and take appropriate action should they have contact. The decision will be made by the Unreasonable Behaviours Panel.



# 4. The Unreasonable Behaviours Panel and supporting schedule

- 4.1 The Council maintains a schedule of those individuals that have been identified as displaying unreasonable behaviour, which sets out how employees and other workers should respond in the event that they come into contact with an identified individual. It will also identify if the individual is subject to any service restrictions, permitted means of contact and any "single point of contact" that may have been allocated.
- 4.2 The schedule is maintained by the Unreasonable Behaviours Panel, who will determine whether individuals meet the criteria for inclusion, keep the database up to date, and consider renewals on a twelve-monthly basis.
- 4.3 The Panel consists of the following members and will meet monthly (physically or virtually), or more regularly if business dictates:
  - Service Manager for Assurance (the Panel chair)
  - Senior Assurance Officer Complaints
  - Health and Safety Manager
  - Business Manager Customer Services
  - Head of Specialist Services, Adult Social Care
  - Representative of the Equality and Diversity Network
- 4.4 The quorate for decision making will be four panel members. In the event of absence, panel members should seek to arrange for a suitably briefed deputy to attend on their behalf, where possible.
- 4.5 If panel members are implicated by the circumstances of the case, or have a relationship with the customer that could reasonable impact of their decision making, they will declare this. In such cases a decision will be reached by the Chair (or in their absence, the Monitoring Officer) as to whether they should be excluded from decision making. Where possible, this should be determined prior to the panel meeting occurring.
- 4.6 Where available, the appropriate Operations Management (or equivalent) will be invited to the Panel to present their case for an individual to be added to the schedule. For High risk incidents, or cases where legal proceedings have been intimated, a Legal Services representative will also be invited in an advisory capacity.
- 4.7 Panel members will be provided with appropriate papers in order to make a decision in advance of the meeting, or if not available, a statement by the appropriate Operations Manager.
- 4.8 The panel will decide if the behaviours meet the criteria for Unreasonable Behaviour. Inclusion on the schedule should be on exceptional circumstances, in many instances the issues can be controlled by the service issuing a letter to the individual setting out expected behaviours, and the panel may suggest this course of action in the first instance.



4.9 In determining inclusion on the schedule, the Panel will consider the following risk assessment criteria (Appendix A provides HSE guidance on threatening behaviour). Inclusion on the schedule is based on a majority vote (four panel members):

Vexatious is defined as: causing or tending to cause annoyance, frustration, or worry. Person who uses abusive language and are generally rude.

Threatening behaviour can be defined as: a statement of an intention to inflict pain, injury, damage, or other hostile action on someone in retribution for something done or not done

Violence is defined as: Any incident in which a person is abused, threatened or assaulted in circumstances relating to their work'

LOW RISK

MEDIUM RISK

HIGH RISK

- 4.10 The panel will in the first instance consider whether the individual has any underlying health issues, conditions or disabilities, and in such cases consideration will be given to any changes to the approach set out below, in conjunction with specialist colleagues from appropriate services. Where it has been deemed necessary to consult with Mosaic or another system, this should only be done so by the panel representative from Adult Social Care, and should be recorded within the panel's decision record. Where an underlying health issue has been identified for the individual, the appropriate social care Operations Manager should be invited to the panel (removed as we now have Adults representation on the panel).
- 4.11 Consideration should be given as to whether a Single Point of Contact (SPOC) is required at this stage. A SPOC will generally be an appropriate Service Manager, but at their discretion this may be delegated to another appropriate officer. The SPOC will generally be based in the impacted service area, but if cross-service impacts have been identified, it may be appropriate for the SPOC to be within Assurance Service. If it is identified that there are underlying health issues, it may be appropriate for the SPOC to be an operations manager in the relevant locality. The individual subject to the SPOC should be provided with the contact details of the SPOC. In some instances a SPOC may be deemed appropriate where customer behaviour has not been determined as "unreasonable" if the panel believes that such coordination will better facilitate service to the customer.
- 4.12 Where a SPOC is applied, it may be deemed appropriate to apply an email divert to the SPOC address. Where this is actioned, the panel will liaise with the relevant ward councillors to determine if they wish for the divert to apply to their email address. The customer will be advised where a divert has been applied.
- 4.13 Where the panel's risk assessment determines that the individual should be logged on the unreasonable behaviour database the following actions should be taken:

#### 4.13.1 Low / Medium Risk -

A letter or email should be sent from the relevant Operations Manager (or equivalent). This correspondence should:

 describe the incident, location, date and time and why the behaviour has been identified as unreasonable:



- include a SPOC (if relevant) and any future contact restrictions;
- any restrictions to service provision;
- identify the consequences of a breach;
- note that they have been logged on the Council's unreasonable behaviour and that the record will be removed after 12 months as long as there is no repeat behaviour.
- Outline the process for review.

The correspondence will be accompanied by an Equalities and Diversity questionnaire. Where the returned questionnaire identifies underlying issues that have not previously been identified, the panel will refer to appropriate specialist colleagues (as per 4.6 above).

The incident and follow up actions should be recorded on the unreasonable behaviours database.

#### 4.13.2 High Risk

Where the individual is deemed to pose a High risk to safety, the panel chair may determine the need to immediately add an individual to the schedule, for ratification at the next available panel meeting. In the event of absence of the chair, such a decision would be escalated to the Director for Legal and Democratic.

- 4.13.3 The panel will arrange for correspondence to be drafted and sent by a Legal Services representative. This letter will:
  - Describe the incident, location, date and time and why the behaviour has been identified as unreasonable.
  - Include a cease and desist requirement
  - Include a SPOC (if relevant) and any future contact restrictions
  - Any restrictions to service provision
  - · Identify the consequences of a breach;
  - Note that they have been logged on the Council's unreasonable behaviour schedule and that the record will be removed after 12 months as long as there is no repeat behaviour.
  - Process for appeal
- 4.13.4 In the event that court action is taken, it is possible that staff may be summoned to give evidence. In such cases, support should be sought from the line manager in the first instance.

# 5. Maintenance of the Unreasonable Behaviours Schedule

5.1 Unreasonable behaviour records will be reviewed after 12 months by the panel, and a view taken as to whether or not to remove the individual from the list. Where appropriate, the relevant Operations Manager / designated SPOC will be invited to the appropriate meeting of the panel meeting to inform the decision. Removal from the list will not be communicated to the perpetrator as this may re-oxygenate the issues.



- 5.2 The Service Manager for Assurance will be the Information Asset Owner for the Unreasonable Behaviours database, but the responsibility for individual records will rest with the identified Operations Manager.
- 5.3 The process is summarised as a flowchart in Appendix B.

#### 6. Process for Review of Panel Decisions

6.1 An individual subject to inclusion on the unreasonable behaviours database has the right to request that the decision of the Panel is reviewed by the Council's Monitoring Officer (or their Deputy or their identified legal services representative) if they believe that i) this protocol has not been followed; ii) the decision was unreasonable; or iii) if there is any circumstance or evidence since the panel's decision that may necessitate a further review. Such request must be made in writing within 28 working days of the notification. The individual will remain on the database until the outcome of the appeal is determined.

# 7. Who Can Access the Unreasonable Behaviours Schedule?

- 7.1 To be effective it is important that the information on 'anticipated risk levels' associated with known individuals and/or specific addresses are available to appropriate services that are anticipated to have likely contact (for instance, customer services, Directors PAs, complaints team, elected councillors). Other services will be granted access to the schedule on a risk assessed / 'need to know' basis by the Panel on request to <a href="mailto:spocassurance@dorsetcouncil.gov.uk">spocassurance@dorsetcouncil.gov.uk</a>. For instance, those likely to visit customer addresses may require access to Medium/High risk data only. This recognises that the organisation also has a responsibility to ensure that sensitive data is protected and managed appropriately in keeping with the General Data Protection Regulations.
- 7.2 The Panel will maintain a record of services and individuals with access to the database, together with the risk based rationale for permitting access.

# 8. What happens if the behaviours do not improve?

8.1 In the event that behaviours do not improve, the matter will be referred back to the panel and where necessary escalated to Legal Services to determine what further action needs to be taken.

Policy Owner: Marc Eyre, Service Manager for Assurance

Date Last Reviewed: 16 December 2024

Approved by: [To be presented to Audit and Governance Committee – January 2025]

Review Date: January 2028



# Appendix A

#### **Definitions**

The Health & Safety Executive (HSE) have published some helpful guidance and supporting definitions which the organisation is seeking to utilise to guide its own approach to assessing the level of anticipated risk'.

These definitions are as follows:

#### VIOLENCE

Any incident in which a person is abused, threatened or assaulted in circumstances relating to their work.

#### AGGRESSION

Feelings of anger or antipathy resulting in hostile or violent behaviour; readiness to attack or confront.

#### **HARASSMENT**

The act of systematic and/or continued unwanted and annoying actions of one party or a group, including threats and demands.

These definitions also include verbal abuse or threat, threatening behaviour, any assault, any serious or persistent harassment and extends from what may seem to be minor incidents to serious assaults and threat against the employee's family.

Also covered by this policy are employees that work from home and work flexibly from home or other locations that are not their normal place of work, as this is still counted as being 'at work'.

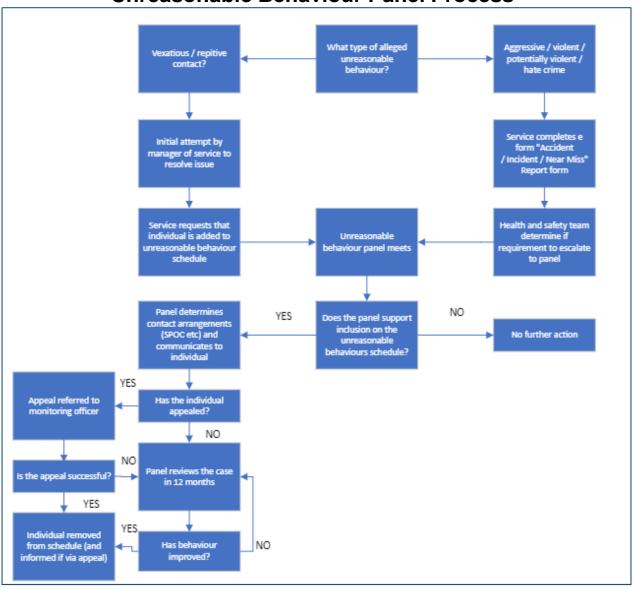
These definitions are also taken to include any form of hate crime against any individual or group of people including any form of sexual harassment or discrimination against any of the protected characteristics under equality legislation, i.e.

- Age;
- Disability;
- Gender reassignment;
- Marriage and civil partnership;
- Pregnancy and maternity;
- •Race:
- Religion or belief;
- •Sex:
- Sexual orientation

The following link can be used to report any hate crimes and all team members should be encouraged to do so - <a href="https://www.dorset.police.uk/do-it-online/report-a-hate-crime-or-incident/hate-crime-or-incident/">https://www.dorset.police.uk/do-it-online/report-a-hate-crime-or-incident/hate-crime-or-incident/</a>



# Appendix B Unreasonable Behaviour Panel Process











# **Dorset Council**

Report of Internal Audit Activity

Progress Report 2024/25 – January 2025

Page

187

## **Executive Summary**

As part of our update reports, we will provide an ongoing opinion to support our end of year annual opinion.

We will also provide details of any significant risks that we have identified in our work, along with the progress of mitigating previously identified significant risks.

The contacts at SWAP in connection with this report are:

**Sally White** Assistant Director Tel: 07820312469 <a href="mailto:sally.white@swapaudit.co.uk">sally.white@swapaudit.co.uk</a>

**Angie Hooper** Principal Auditor Tel: 07536453271 angela.hooper@swapaudit.co.uk

SWAP is an internal audit partnership covering 25 organisations. Dorset Council is a part-owner of SWAP, and we provide the internal audit service to the Council.

For further details see: https://www.swapaudit.co.uk/



Audit Opinion, Significant Risks, and Audit Follow Up Work

#### **Audit Opinion:**

This is our third update report for 2024/25 financial year.

Our live Rolling Plan dashboard available through our audit management system AuditBoard <u>AuditBoard | Login (auditboardapp.com)</u>, and specifically the Audit Coverage (*which can be found on the first tab of the dashboard or on page 3 below*), reflects the outcomes of recent reviews completed. Based on these recent reviews, we recognise that generally risks are well managed. We have identified some gaps, weaknesses and areas of noncompliance however, we have reasonable levels of confidence that the agreed actions will be implemented and as such are able to offer a **reasonable opinion**.

Since our last progress report in September 2024, we have issued three **Limited** assurance opinions on areas and activities that we have been auditing, one of which has been identified as having a potential significant corporate impact. Agreed action plans are in place to improve internal controls in these areas, which we will follow up through our usual processes. The summary reports can be found on pages 8 to 10.

In September, we reported a Limited assurance opinion for Estates Income & Debt Management, but we had also been engaged in further dialogue with the service who had advised us that there was more evidence that wasn't provided at the time of the audit. We have since undertaken some follow up work and can report that the original Limited assurance opinion stands but that four of the five actions that were due have been completed with one in progress. The follow up summary report can be found on page 11 and analysis of the top 75 debts (as at August 2024) in Appendix B.

#### **Significant Corporate Risks**

SWAP has undertaken an audit of **Effectiveness of Business Continuity Plans** to provide assurance that business continuity plans are adequate to maintain critical operations, systems and services during an incident. Whilst we acknowledge that this audit was requested by the Service Manager for Assurance following an incident in May 2024 where the Council experienced an issue with Microsoft licencing that required business continuity plans to be invoked, the Council lacks a unified, Council-wide consistent approach to business continuity planning for it to be effective. Regular risk assessments and business impact analyses are not systematically



# **Executive Summary**

conducted to inform business continuity planning, and there is a lack of regular, council-wide testing, exercising, monitoring or reviewing of business continuity plans which could leave the Council vulnerable during disruptions. Further details can be found in the summary report on page 10. Actions are due to be implemented by the end of May 2025 and we will report progress of implementation in our update in July 2025.

#### **Update on Response to Climate Emergency**

In April, we reported that all actions that were due had been completed. The remaining one priority 1 and one priority 2 actions are not due until 30<sup>th</sup> April 2025, so we will undertake another formal follow up nearer that time to allow the actions to become embedded.

#### **Follow Up of Agreed Audit Actions**

Graphs showing the numbers of overdue priority 1 and 2 actions and those actions with revised due dates can be found on page 5. There are 26 overdue actions, 11 of which have passed their original date and 15 of which have passed at least one revised date. In addition, there are another 10 actions where the date has been revised at least once but the latest revised date has not yet passed.

Both the number of overdue actions and those with revised timescales remain high, but we are in contact with officers to ensure that actions are implemented in a timely way. Further details on outstanding actions can be found by viewing the Management Actions tab of the SWAP Executive dashboard which is stored in AuditBoard and can be viewed by clicking on this link AuditBoard | Login (auditboardapp.com)



Our audit plan coverage assessment is designed to provide an indication of whether we have provided sufficient, independent assurance to monitor the organisation's risk profile effectively.

For those areas where no audit coverage is planned, assurance should be sought from other sources to provide a holistic picture of assurance against key risks.



#### **SWAP Internal Audit Plan Coverage**

The table below, captures our audit coverage, mapped against the Authority's corporate risk themes since November 2022 when we started using our audit management system, AuditBoard <u>AuditBoard | Login (auditboardapp.com)</u>. Furthermore, we have then overlayed the audit assurance outcomes of those risk areas that we have reviewed. As you will see we have provided some level of recent audit work across all of the corporate risk themes. It is possible on the dashboard to also view coverage of our recent audit work mapped by Corporate Priorities, Directorates, SWAP Top 10 Risk Themes, and Core Areas of Recommended Assurance. The audits that make up the coverage can be viewed by right clicking in the coverage cell, select drill through and audit details.

Strategic Risk	Coverage (Completed Audits)	Average Opinion of Completed Audits
DC R01 - Finance	Good	Reasonable
DC R02 - Compliance	Adequate	Limited
DC R03 - Health, Safety, Wellbeing	Some	Reasonable
DC R04 - Communities	Adequate	Reasonable
DC R05 - Digital & Technology	Some	Reasonable
DC R06 - Safeguarding	Some	Reasonable
DC R07 - Transformation	Some	Limited
DC R08 - Workforce	Some	Limited
DC R09 - Political & Leadership	Some	Limited
DC R10 - Service Delivery	Good	Reasonable

Coverage	Description	Assurance	Description
Good	Good audit coverage completed	Substantial	Sound system of governance, risk manageme and controls exist
Adequate	Adequate audit coverage completed	Reasonable	Generally sound system of governance, risk management and control in place
Some	Some aspects of audit coverage completed	Limited	Significant gaps, weaknesses or non-
In Progress	Some aspects of audit coverage in progress		compliance were identified
None	No audit coverage to date	No Assurance	Fundamental gaps, weaknesses or non- compliance identified



We review our performance to ensure that our work meets our clients' expectations and that we are delivering value to the organisation.

#### **SWAP Performance Measures**

Performance scores from post audit questionnaires:







We monitor the Council's performance for implementation of agreed actions.

#### **Outcomes from Follow Up Audit Work**





#### **Added Value**

'Extra feature(s) of an item of interest (product, service, person etc.) that go beyond the standard expectations and provide something more while adding little or nothing to its cost.'



#### Added Value

#### **Cifas**

The use of the Cifas data sharing service continues to bring benefits in preventing and detecting fraud. Since our last update it has been decided not to progress with the project to use Application Programming Interface (API) between Mosaic and Cifas to identify deceased cases because the level of debts does not justify the resources required. Annual checks of senior officers are now taking place. Previously agreed areas continue to be run through the database with matches being identified and action taken where necessary.

#### **Whistleblowing Investigations**

SWAP's Counter Fraud team has recently completed an investigation which resulted from whistleblowing and have also just started another unrelated investigation which is also a result of whistleblowing.

#### **Data Analytics**

Data analytics, which has been used to provide to inform audit findings and provide additional insight has been undertaken for the Estates Income and Debt Management (Top 75 debts). Benchmarking exercises have been carried out for Governance of Cyber Security Risk, Implementation of Domestic Abuse Strategy and Children's Social Care Complaints.

#### **Newsletters and updates**

SWAP regularly produces a newsletter and other relevant updates for partners such as fraud bulletins, which provide information on topical issues of interest.



The role of SWAP as the internal auditors for Dorset Council is to provide independent assurance that the Council's risk management, governance and internal control processes are operating effectively. In order for senior management and members to be able to appreciate the implications of the assurance provided within an audit report, SWAP provide an assurance opinion. The four opinion ratings are defined as follows:

	Assurance Def	finitions
	No Assurance	The review identified fundamental gaps, weaknesses or non-compliance, which require immediate action. The system of governance, risk management and control is inadequate to effectively manage risks to the achievement of objectives in the area audited.
	Limited	The review identified significant gaps, weaknesses or non-compliance. The system of governance, risk management and control requires improvement to effectively manage risks to the achievement of objectives in the area audited
Ъ	Reasonable	The review highlighted a generally sound system of governance, risk management and control in place. We identified some issues, non-compliance or scope for improvement were identified which may put at risk the achievement of objectives in the area audited.
age '	Substantial	The review confirmed a sound system of governance, risk management and control, with internal controls operating effectively and being consistently applied to support the achievement of objectives in the area audited.
9		

An addition to the assurance definitions above we also provide an 'assurance dial' which indicates on a range of high medium or low where within the range of that assurance a particular audit assurance sits.



As can be seen in this example the assurance provided is low limited as the dial is sitting on the lower end of the limited scale. It could equally have been a medium limited assurance where the dial sits midway or high limited when it is sitting at the upper end close to the reasonable assurance.

The Committee is able to view a record of all internal audit work on the Rolling Plan dashboard held in AuditBoard, including work in progress and all completed work that would have previously been reported to the Committee in a table form. To provide the Committee with additional insight we include our one-page audit report in full for Limited assurance audits.



#### Temporary Accommodation - Final Report - September 2024





**Audit Objective** 

To review the effectiveness of controls and processes which allow the council to remain compliant with legislation and deliver value for money to taxpayers.

#### **Executive Summary**



The review identified significant gaps,
weaknesses, or instances of non-
compliance. The system of governance,
risk management, and control requires
improvement to effectively manage
risks to the achievement of objectives
in the area audited.

Assurance Opinion

Management Actions		
Priority 1	1	
Priority 2	5	
Priority 3	11	
Total	17	

#### **Organisational Risk Assessment**

Mediun

Our audit work includes areas that we consider have a medium organisational risk and potential impact.

The key audit conclusions and resulting outcomes warrant further discussion and attention at senior management level.

#### **Key Conclusions**



We tested 25 properties for H&S certification, 14 were found to have not undergone comprehensive asbestos surveys, or the existing records have not been appropriately maintained or updated. This situation presents a high risk potentially compromising the well-being and safety of both occupants and contractors. The Assets and Regeneration team should ensure asbestos surveys have been completed for all housing properties and any records which have not been updated will be rectified. A centralised tracking system will also be created to ensure consistent and timely completion in the future.



An Assets Register for properties is not present to comprehensively track and monitor organisational assets and action is needed to finalise essential policies, in order to adapt to changing regulations and industry standards. The implementation of these documents will enable the service to improve their operational framework.



The council currently does not set the rents for temporary accommodation at the level recommended by guidance. By setting this, it would mean the council are more likely to obtain the money owed and able to move the clients out of temporary accommodation quicker by preventing rent arrears building up for the client.



There is a significant lack of staff training in using the internal software system, leading to inefficiencies, errors, and reduced proficiency. The information in the system lacks completeness and there are areas that show incorrect information which needs to be cleansed. Through designing and executing a thorough staff training program for effective internal software system use, proficiency and accuracy of processes and data will improve.

#### Audit Scope

The scope of the audit considered the following areas:

- Supply of temporary accommodation,
- The voids process and the property Health & Safety compliance
- Budgeting and forecasting
- Rent collection process
- Monitoring performance and KPI's
- Placing residents in temporary accommodation including requirements and monitoring
- Leaving temporary accommodation and temporary to permanent housing

#### Nevt Stene

At the commencement of the audit, the service did identify many issues prior to our review. The "Findings & Action Plan" includes details of the management actions, which once completed, will enhance the control environment.



#### Children's Services Social Care Complaints – Final Report – October 2024



**Organisational Risk Assessment** 



Audit Objective

To provide assurance that complaints are handled efficiently, effectively, and in accordance with relevant regulations and guidelines, ensuring any escalation is appropriately managed.

#### **Executive Summary**



The review identified significant gaps, weaknesses, or instances of non-compliance. The system of governance, risk management, and control requires improvement to effectively manage risks to the achievement of objectives in the area audited.

Management Actions		
Priority 1	0	
Priority 2	5	
Priority 3	3	
Total	8	

Our audit work includes areas that we consider have a medium organisational risk and potential impact.

The key audit conclusions and resulting outcomes warrant further discussion and attention at senior management level.

#### **Kev Conclusions**



Through sample testing of complaints, we identified limited communication from the Council during the life of the complaint, with complainants sending chaser emails for updates. Establishing a clear communication link with complainants will aid in their reassurance and reduce the number of incoming emails.



We tested a sample of 11 complaints to ensure they followed the complaints process in full. We identified seven of those complaints were not given a response within the established timescale. The cause of the response delays was due to the investigating managers failure to complete investigations within timescales, which therefore impacted on the ability of the Complaints team to respond to the complainant. Ensuring enhanced oversight of investigating managers will ensure deviations from expected timelines are justified.



Whilst we are satisfied that Stage 2 and higher action plans are appropriately tracked and evidence collected for closure within the one-month period in most cases, this does not occur at Stage 1 or informal complaints. Implementing actions will lead to the mitigation of a further complaint.



We conducted sample testing of external investigating officers and independent persons to confirm appropriate disclosures were obtained. The data Dorset Council holds for these individuals was out of date. Periodic checks of this will enable Dorset Council to ensure an up-to-date record is maintained.



Dorset Council has a suite of up-to-date policies and procedures which clearly establish the complaints process for Children's Services Social Care Complaints. All staff within the Complaints team are fully aware of the process and aid in the implementation of this throughout the service. Though the general complaints process is embedded, further efficiencies are required in the service overall to ensure an effective, joint approach. Benchmarking against three Local Authorities found that Dorset Council had the lowest amount of Stage 2 investigations, and in comparison, suggests proactive intervention at Stage One.

#### Audit Scope

The scope of the audit considered the following areas:

- Policies and procedures;
- Process for investigating complaints, including a focus on complainant experience and impact on escalations from stage 1 to stage 2;
- The complaints decision making process;
- Action monitoring;
- Complaints outcomes;
- Performance and learning and how this is applied to practice; and
- How complaints data is monitored.

#### **Next Steps**

The 'Findings & Action Plan includes details of the management actions, which once completed, will enhance the control environment. Benchmarking results against Local Authorities, have been shared providing further rationale for the review.



#### Effectiveness of Business Continuity Plans - Final Report - November 2024

**Assurance Opinion** 





High

**Audit Objective** 

To assess the effectiveness of Dorset Council's Business Continuity Plans to ensure that they are adequate to maintain critical operations, systems, and services during an incident.

#### **Executive Summary**



The review identified significant gaps, weaknesses, or instances of non-compliance. The system of governance, risk management, and control requires improvement to effectively manage risks to the achievement of objectives in the area audited.

Management Actions		
Priority 1	1	
Priority 2	13	
Priority 3	1	
Total	15	

Our audit work includes areas that we consider have a high organisational risk and potential significant impact.

Both senior management and the Audit Committee should consider key audit conclusions and resulting outcomes.

#### **Key Conclusions**



Regular risk assessments are not systematically conducted to inform Business Continuity Planning (BCP). The process requires
Business Impact Analyses (BIAs) and risk assessments to be developed independently by each service. This approach lacks a unified,
council-wide strategy for integrating risk assessments into BCPs.

The Service Manager for Assurance asked SWAP
to undertake this audit after an incident in May
2024 where Dorset Council experienced an issue



There has been no regular council-wide testing, exercising, monitoring, or review of the Action Cards/ Business Continuity Plans (BCPs). This lack of regular evaluation means that the effectiveness and reliability of these plans remain unverified, potentially leaving the council vulnerable during disruptions. Additionally, the ICT Service does not have a formal BCP in place, although this is currently being worked on. This absence is concerning given the critical role ICT plays in supporting and maintaining essential business functions and operations.



Business Impact Analyses (BIAs) and action cards are not regularly updated or tested. Out of the 283 BIAs, only 41 have documented testing dates. BIA forms the cornerstone of an effective Business Continuity Plan, ensuring that the council can continue to operate and recover swiftly in the face of unexpected events.



The Business Continuity Framework is overdue a review and update. Currently, roles and responsibilities within the framework are not clearly defined, and resources allocated for Business Continuity Planning are limited. Additionally, Recovery Time Objectives (RTOs) are not aligned between the Business Continuity Framework, Business Impact Analysis (BIAs), and ICT systems.



Lessons learned from past incidents have not been implemented, which can lead to recurring issues. The Business Continuity Framework is missing a current list of critical systems, as the list is outdated and contains systems no longer in use. Furthermore, the absence of robust regular awareness campaigns can result in gaps in knowledge and preparedness among stakeholders.



Clarity is needed regarding which standards and/or frameworks are being followed in the management of Business Continuity. Currently, there is ambiguity about the specific guidelines or best practices that should be adhered to, to ensure a unified and standardised approach.

#### **Audit Scope**

**Organisational Risk Assessment** 

The Service Manager for Assurance asked SWAP to undertake this audit after an incident in May 2024 where Dorset Council experienced an issue with Microsoft licencing that required Business Continuity Plans (BCPs) to be invoked. A post event briefing identified some issues around service BCPs.

We assessed if there is strategic overview and appropriate service buy-in and identification of the council's critical services. We evaluated whether services have reviewed and updated their plans to explain how they would respond to cyber-attacks and data loss risks.

We assessed if services know how to locate their action plans, whether they have tested their plans and assessed if they are fit for purpose, and if they understand their dependencies on critical systems and suppliers.

#### Other Relevant Information

The actions which are detailed in the Findings & Action Plan will be followed up at the appropriate time. We will report this high corporate risk to the Audit & Governance Committee in January 2025.



#### Estates Income and Debt Management Follow Up - Final Report - November 2024



Follow Up Audit Objective To provide assurance that agreed actions due for completion by the end of September 2024 identified within the 2024/25 Limited opinion audit of Estates Income and Debt Management report have been implemented.

	Follow Up Progress Summary				
	Complete	In Progress	Not Started		Summary
Priority 1	0	0	0	0	0
Priority 2	1	1	0	2	4
Priority 3	3	0	0	0	3
Total	4	1	0	2	7

#### Follow Up Assessment

The original audit was completed in July 2024 and received a Limited assurance opinion but following the issue of the final report, the service suggested that there was more evidence that wasn't provided at the time which may have altered our assurance rating. This follow-up audit has concluded that the original Limited assurance opinion stands, however four of the actions are now complete with one in progress. Key findings have been summarised below.

#### Follow Up Scope

Additional testing has been performed in relation to one priority two action regarding the process for chasing rent arrears. Evidence obtained has supported in the implementation and closure of four actions.

#### **Key Findings**

The original audit concluded that there was limited evidence to show rent arrears are followed-up. The review found that whilst the team have monthly meetings to update the 'Top 75 Debtors' spreadsheet to track progress on current positions of outstanding balances, the commentary noted is not available on a central system, such as DES, to enable all relevant officer's sufficient oversight. The specific information to corroborate the notes are held on individual surveyor files/emails and has proved difficult to source during the follow-up. However, this process is now being transferred to the Finance function, focusing on the collection of rents/invoicing. This new process will incorporate changes to the central recording of rent arrears activities/conversations with tenants.



There has been work completed on updating and making available relevant policies, processes and procedures. The team now also has individual key performance indicators (KPI's) which are aligned to the service objectives and reviewed during appraisals. As a result of an exercise completed by Hartnell Taylor Cook (HTC), the updating of lease information is now completed, embedded into Civica and used by surveyors. For information sharing with Business Rates, a new process has been agreed with Legal to notify of changes with lease events.

#### Further Follow Up Required

Further details of actions can be found in the Agreed Actions report and data analysis on Estates debt has also been provided. A summary of the key findings from our review will be presented to the Audit and Governance Committee in January 2025. Going forward, we will follow up the remaining actions through our normal follow up process and close the actions once the relevant work has been completed.





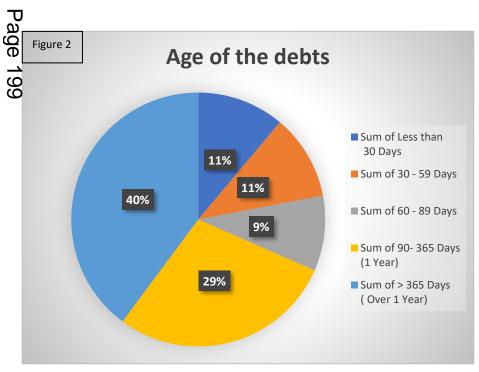


#### **Data Analytics - November 2024**

#### All the data in this Appendix is from August 2024.

Figure 1 represents the level of debt in the whole Place directorate as of August 2024. This value equals £6,314,946.38 and is split between the service areas.

Assets and Regeneration make up 72% of this figure, as shown in the chart, at a value of £4,629,173.46. This puts into context the scale of the debt the Assets and Regeneration service is dealing with compared to the whole directorate.



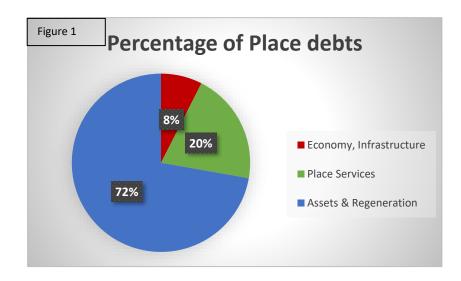


Figure 2 outlines the age of the debts in Assets and Regeneration. The largest percentage of the debts are over 365 days old, representing 40% in the chart, and £1,843,722.89 in monetary value.

The next highest are debts between 90 and 365 days old and these amount to £1,323,990.38. This shows that the majority of the debt requiring recovery action within Assets and Regeneration are older debts.





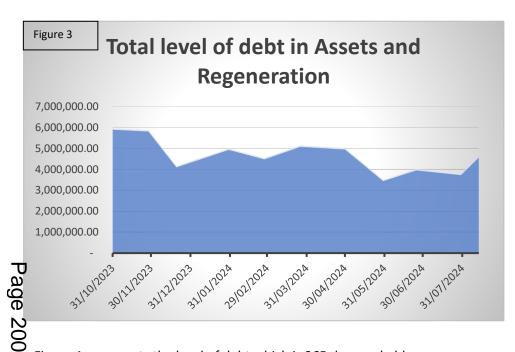


Figure 4 represents the level of debt which is 365 days and older.

From February 2024 to August 2024 there is an increase in the level of debt.

In February 2024 the level of debt 365 days and older stood at £473,916.00, the lowest level in this time period. However, in August 2024 the debt 365 days and older stood at £1,843,743.00, the highest level in the time period.

This is an increase of £1,042,036.00 over the 10 months.

Figure 3 shows the level of debt in Assets and Regeneration over the last 10 months, from October 2023 to August 2024. The graph identifies that the debt in October 2023 stood at £5,953,930.00 and, as of August 2024, the level of debt in Assets and Regeneration stood at £4,629,173.00. This is a £1,324,757.00 reduction in the level of debt the service has, equalling a 22% decrease in 10 months.

The debt was at its lowest level however in May 2024 where it stood at £3,496,238.00.



## Appendix B - Estates Income and Debt Management Follow Up





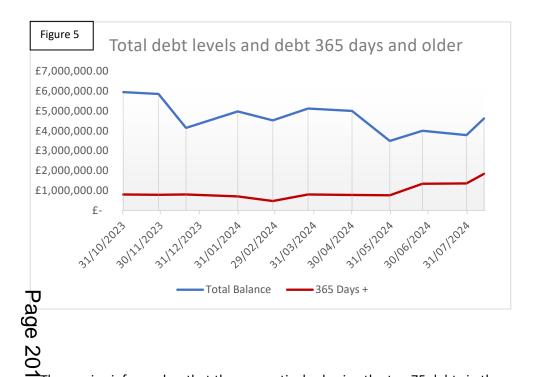


Figure 5 combines data from Figure 3 and Figure 4, the level of debt in Assets and Regeneration and the level of debt 365 days and over.

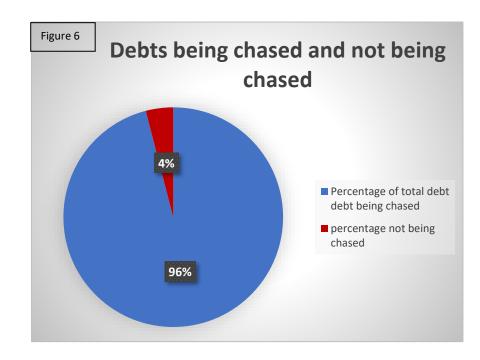
The graphs show that the percentage of debt 365 days and older makes up a larger proportion over time.

In October 2023, the debt 365 days and older makes up 13% of the debt in Assets and Regeneration. However, in August 2024 the percentage of debt which is 365 days and older is now 40% of the whole debt in Assets and Regeneration.

The service informed us that they are actively chasing the top 75 debts in the service. All debts are currently not being chased due to capacity issues.

Figure 6 shows the percentage of debts being actively chased compared to debts not being actively chased. The percentage of debts being actively chased is 96%, at a monetary value of £4,442,968.22. The amount of debt they are not actively chasing is 4%, at a monetary value of £186,205.24.

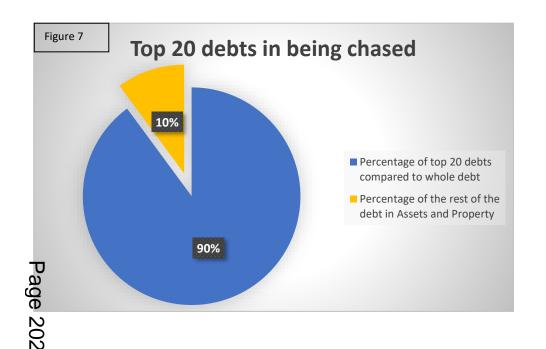
While chasing the top 75 debts is not chasing all the debt, this shows they are covering a large majority of the debt in Assets and Regeneration.

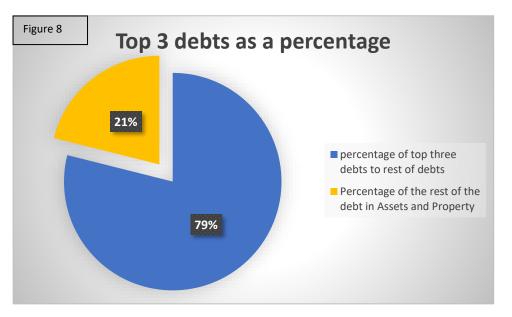


## Appendix B - Estates Income and Debt Management Follow Up









Further analysis was completed on the individual debts in Assets and Regeneration. In Figure 7, we looked at the top 20 largest debts and the chart shows that these make up 90% of all the debts in Assets and Regeneration. In monetary terms, the top 20 amounts to £4,161,483.59 compared to the overall service debt figure of £4,629,173.46.

Figure 8 shows the 3 highest debts, which make up 79% of the whole debt in Assets and Regeneration. In monetary terms, this amounts to £3,653,218.29 compared to the overall service debt figure of £4,629,173.46.

From this analysis we can say that reducing the amount of debt owed from the top 3 debtors to the service will significantly reduce the overall debt in Assets and Regeneration. Linking back to Figure 1, it will also significantly reduce the debt in the Place directorate. Below are the debts:

	Sum of debt (August 2024)	Sum of debt (04/12/2024)
Debtor 1	£ 2,942,698.74	£1,740,000
Debtor 2	£ 418,310.16	£420,000
Debtor 3	£ 292,209.39	£280,000
Top 3 Total	£ 3,653,218.29	£2,440,000

# Agenda Item 12

# **Audit and Governance Committee Work Programme 2024-25**

13 January 2025		
Quarterly Risk Management Update	Update Report	Officer Contact- David Bonner/ Chris Swain
SWAP Update Report	Update Report	Officer Contact- Sally White/ Angie Hooper
Q2 2024/25 Budget Monitoring Report	Report	Officer Contact- Sean Cremer
Progress Update on the Information Governance Paper	Update	Officer Contact- Marc Eyre/ James Fisher
Corporate Complaints Policy and Managing Unreasonable Customer Behaviour Protocol	Report	Officer Contact- Marc Eyre
Update on Our Future Council Work	Update	Officer Contact- Aidan Dunn

24 February 2025		
Q3 2024/25 Budget Monitoring Report	Report	Officer Contact- Sean Cremer
ISA 260 for the 2023/24 Audit	Report	Officer Contact- Heather Lappin/Jackson Murray
Response to the consultation on strengthening the standards and conduct framework for local authorities	Report	Officer Contact- Jonathan Mair
Value for Money Opinion	Report	Officer Contact- Heather Lappin/lan Howse
Update on Our Future Council Work	Update	Officer Contact- Aidan Dunn

14 April 2025		
---------------	--	--

τ	
മ	
ã	
D	
<u>/</u>	
$\sim$	

Annual Governance Statement	Statement	Officer Contact- Marc Eyre
Quarterly Risk Management Update	Update Report	Officer Contact- David Bonner/Chris Swain
Planning Paper for 2025-26	Planning Paper	Officer Contact- Sally White/ Angie Hooper
Annual Internal Audit Opinion 2024-25	Opinion Report	Officer Contact- Sally White/Angie Hooper
SWAP Update Report	Update Report	Officer Contact- Sally White/Angie Hooper
Update on Our Future Council Work	Update	Officer Contact- Aidan Dunn

# Other items raised by Audit and Governance Committee requiring further consideration.

Notes	Date raised	
	Notes	Notes Date raised

# Agenda Item 14

Document is Restricted

